



Full wwPDB EM Validation Report ⓘ

Sep 17, 2025 – 02:16 pm BST

PDB ID : 9H73 / pdb_00009h73
EMDB ID : EMD-51910
Title : Cryo-EM structure of an octameric G10-resistosome from wheat in 'back-to-back' arrangement
Authors : Guo, G.H.; Zhao, H.; Lukyanova, N.; Selvaraj, M.; Jones, J.
Deposited on : 2024-10-25
Resolution : 3.60 Å(reported)
Based on initial model : .

This is a Full wwPDB EM Validation Report for a publicly released PDB entry.

We welcome your comments at validation@mail.wwpdb.org

A user guide is available at

<https://www.wwpdb.org/validation/2017/EMValidationReportHelp>
with specific help available everywhere you see the ⓘ symbol.

The types of validation reports are described at

<http://www.wwpdb.org/validation/2017/FAQs#types>.

The following versions of software and data (see [references ⓘ](#)) were used in the production of this report:

EMDB validation analysis : 0.0.1.dev126
Mogul : 1.8.4, CSD as541be (2020)
MolProbity : 4-5-2 with Phenix2.0rc1
buster-report : 1.1.7 (2018)
Percentile statistics : 20231227.v01 (using entries in the PDB archive December 27th 2023)
MapQ : 1.9.13
Ideal geometry (proteins) : Engh & Huber (2001)
Ideal geometry (DNA, RNA) : Parkinson et al. (1996)
Validation Pipeline (wwPDB-VP) : 2.45.1

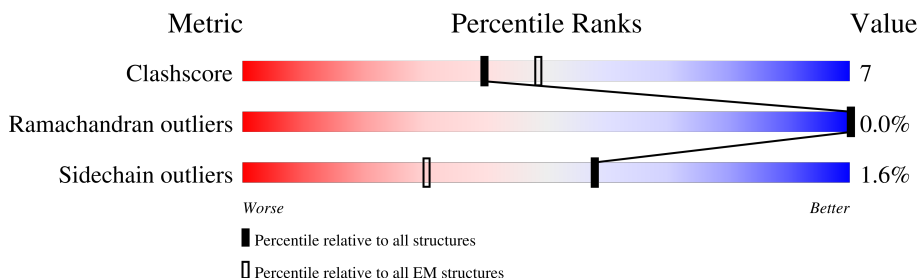
1 Overall quality at a glance

The following experimental techniques were used to determine the structure:

ELECTRON MICROSCOPY

The reported resolution of this entry is 3.60 Å.

Percentile scores (ranging between 0-100) for global validation metrics of the entry are shown in the following graphic. The table shows the number of entries on which the scores are based.







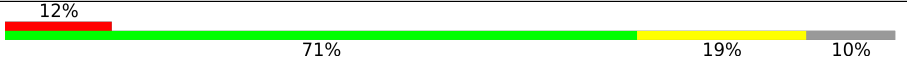
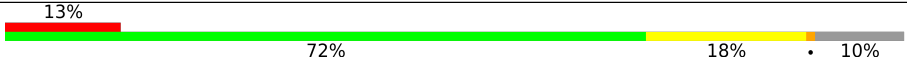
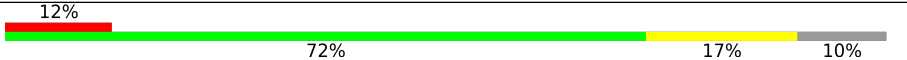
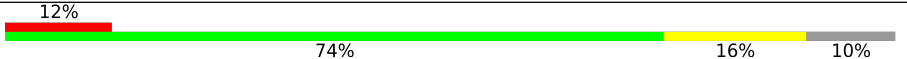
Metric	Whole archive (#Entries)	EM structures (#Entries)
Clashscore	210492	15764
Ramachandran outliers	207382	16835
Sidechain outliers	206894	16415

The table below summarises the geometric issues observed across the polymeric chains and their fit to the map. The red, orange, yellow and green segments of the bar indicate the fraction of residues that contain outliers for ≥ 3 , 2, 1 and 0 types of geometric quality criteria respectively. A grey segment represents the fraction of residues that are not modelled. The numeric value for each fraction is indicated below the corresponding segment, with a dot representing fractions $\leq 5\%$. The upper red bar (where present) indicates the fraction of residues that have poor fit to the EM map (all-atom inclusion $< 40\%$). The numeric value is given above the bar.

Mol	Chain	Length	Quality of chain
1	A	948	<div> <div>12%</div> <div>73%</div> <div>17%</div> <div>10%</div> </div>
1	B	948	<div> <div>13%</div> <div>74%</div> <div>16%</div> <div>10%</div> </div>
1	C	948	<div> <div>12%</div> <div>71%</div> <div>19%</div> <div>10%</div> </div>
1	D	948	<div> <div>12%</div> <div>74%</div> <div>16%</div> <div>10%</div> </div>
1	E	948	<div> <div>12%</div> <div>73%</div> <div>17%</div> <div>10%</div> </div>
1	F	948	<div> <div>12%</div> <div>72%</div> <div>18%</div> <div>10%</div> </div>
1	G	948	<div> <div>12%</div> <div>71%</div> <div>19%</div> <div>10%</div> </div>
1	H	948	<div> <div>12%</div> <div>72%</div> <div>18%</div> <div>10%</div> </div>

Continued on next page...

Continued from previous page...

Mol	Chain	Length	Quality of chain
1	I	948	
1	J	948	
1	K	948	
1	L	948	
1	M	948	
1	N	948	
1	O	948	
1	P	948	

2 Entry composition

There are 2 unique types of molecules in this entry. The entry contains 109664 atoms, of which 0 are hydrogens and 0 are deuteriums.

In the tables below, the AltConf column contains the number of residues with at least one atom in alternate conformation and the Trace column contains the number of residues modelled with at most 2 atoms.

- Molecule 1 is a protein called NB-ARC domain-containing protein.

Mol	Chain	Residues	Atoms					AltConf	Trace
1	A	854	Total	C	N	O	S	0	0
			6823	4341	1177	1264	41		
1	B	854	Total	C	N	O	S	0	0
			6823	4341	1177	1264	41		
1	C	854	Total	C	N	O	S	0	0
			6823	4341	1177	1264	41		
1	D	854	Total	C	N	O	S	0	0
			6823	4341	1177	1264	41		
1	E	854	Total	C	N	O	S	0	0
			6823	4341	1177	1264	41		
1	F	854	Total	C	N	O	S	0	0
			6823	4341	1177	1264	41		
1	G	854	Total	C	N	O	S	0	0
			6823	4341	1177	1264	41		
1	H	854	Total	C	N	O	S	0	0
			6823	4341	1177	1264	41		
1	I	854	Total	C	N	O	S	0	0
			6823	4341	1177	1264	41		
1	J	854	Total	C	N	O	S	0	0
			6823	4341	1177	1264	41		
1	K	854	Total	C	N	O	S	0	0
			6823	4341	1177	1264	41		
1	L	854	Total	C	N	O	S	0	0
			6823	4341	1177	1264	41		
1	M	854	Total	C	N	O	S	0	0
			6823	4341	1177	1264	41		
1	N	854	Total	C	N	O	S	0	0
			6823	4341	1177	1264	41		
1	O	854	Total	C	N	O	S	0	0
			6823	4341	1177	1264	41		
1	P	854	Total	C	N	O	S	0	0
			6823	4341	1177	1264	41		

There are 512 discrepancies between the modelled and reference sequences:

Chain	Residue	Modelled	Actual	Comment	Reference
A	12	GLU	LEU	conflict	UNP A0A3B6DHR8
A	15	GLU	LEU	conflict	UNP A0A3B6DHR8
A	619	PHE	LEU	conflict	UNP A0A3B6DHR8
A	920	GLY	-	expression tag	UNP A0A3B6DHR8
A	921	SER	-	expression tag	UNP A0A3B6DHR8
A	922	ASP	-	expression tag	UNP A0A3B6DHR8
A	923	TYR	-	expression tag	UNP A0A3B6DHR8
A	924	LYS	-	expression tag	UNP A0A3B6DHR8
A	925	ASP	-	expression tag	UNP A0A3B6DHR8
A	926	HIS	-	expression tag	UNP A0A3B6DHR8
A	927	ASP	-	expression tag	UNP A0A3B6DHR8
A	928	GLY	-	expression tag	UNP A0A3B6DHR8
A	929	ASP	-	expression tag	UNP A0A3B6DHR8
A	930	TYR	-	expression tag	UNP A0A3B6DHR8
A	931	LYS	-	expression tag	UNP A0A3B6DHR8
A	932	ASP	-	expression tag	UNP A0A3B6DHR8
A	933	HIS	-	expression tag	UNP A0A3B6DHR8
A	934	ASP	-	expression tag	UNP A0A3B6DHR8
A	935	LEU	-	expression tag	UNP A0A3B6DHR8
A	936	ASP	-	expression tag	UNP A0A3B6DHR8
A	937	ALA	-	expression tag	UNP A0A3B6DHR8
A	938	ALA	-	expression tag	UNP A0A3B6DHR8
A	939	ALA	-	expression tag	UNP A0A3B6DHR8
A	940	ALA	-	expression tag	UNP A0A3B6DHR8
A	941	ASP	-	expression tag	UNP A0A3B6DHR8
A	942	TYR	-	expression tag	UNP A0A3B6DHR8
A	943	LYS	-	expression tag	UNP A0A3B6DHR8
A	944	ASP	-	expression tag	UNP A0A3B6DHR8
A	945	ASP	-	expression tag	UNP A0A3B6DHR8
A	946	ASP	-	expression tag	UNP A0A3B6DHR8
A	947	ASP	-	expression tag	UNP A0A3B6DHR8
A	948	LYS	-	expression tag	UNP A0A3B6DHR8
B	12	GLU	LEU	conflict	UNP A0A3B6DHR8
B	15	GLU	LEU	conflict	UNP A0A3B6DHR8
B	619	PHE	LEU	conflict	UNP A0A3B6DHR8
B	920	GLY	-	expression tag	UNP A0A3B6DHR8
B	921	SER	-	expression tag	UNP A0A3B6DHR8
B	922	ASP	-	expression tag	UNP A0A3B6DHR8
B	923	TYR	-	expression tag	UNP A0A3B6DHR8
B	924	LYS	-	expression tag	UNP A0A3B6DHR8
B	925	ASP	-	expression tag	UNP A0A3B6DHR8
B	926	HIS	-	expression tag	UNP A0A3B6DHR8
B	927	ASP	-	expression tag	UNP A0A3B6DHR8

Continued on next page...

Continued from previous page...

Chain	Residue	Modelled	Actual	Comment	Reference
B	928	GLY	-	expression tag	UNP A0A3B6DHR8
B	929	ASP	-	expression tag	UNP A0A3B6DHR8
B	930	TYR	-	expression tag	UNP A0A3B6DHR8
B	931	LYS	-	expression tag	UNP A0A3B6DHR8
B	932	ASP	-	expression tag	UNP A0A3B6DHR8
B	933	HIS	-	expression tag	UNP A0A3B6DHR8
B	934	ASP	-	expression tag	UNP A0A3B6DHR8
B	935	LEU	-	expression tag	UNP A0A3B6DHR8
B	936	ASP	-	expression tag	UNP A0A3B6DHR8
B	937	ALA	-	expression tag	UNP A0A3B6DHR8
B	938	ALA	-	expression tag	UNP A0A3B6DHR8
B	939	ALA	-	expression tag	UNP A0A3B6DHR8
B	940	ALA	-	expression tag	UNP A0A3B6DHR8
B	941	ASP	-	expression tag	UNP A0A3B6DHR8
B	942	TYR	-	expression tag	UNP A0A3B6DHR8
B	943	LYS	-	expression tag	UNP A0A3B6DHR8
B	944	ASP	-	expression tag	UNP A0A3B6DHR8
B	945	ASP	-	expression tag	UNP A0A3B6DHR8
B	946	ASP	-	expression tag	UNP A0A3B6DHR8
B	947	ASP	-	expression tag	UNP A0A3B6DHR8
B	948	LYS	-	expression tag	UNP A0A3B6DHR8
C	12	GLU	LEU	conflict	UNP A0A3B6DHR8
C	15	GLU	LEU	conflict	UNP A0A3B6DHR8
C	619	PHE	LEU	conflict	UNP A0A3B6DHR8
C	920	GLY	-	expression tag	UNP A0A3B6DHR8
C	921	SER	-	expression tag	UNP A0A3B6DHR8
C	922	ASP	-	expression tag	UNP A0A3B6DHR8
C	923	TYR	-	expression tag	UNP A0A3B6DHR8
C	924	LYS	-	expression tag	UNP A0A3B6DHR8
C	925	ASP	-	expression tag	UNP A0A3B6DHR8
C	926	HIS	-	expression tag	UNP A0A3B6DHR8
C	927	ASP	-	expression tag	UNP A0A3B6DHR8
C	928	GLY	-	expression tag	UNP A0A3B6DHR8
C	929	ASP	-	expression tag	UNP A0A3B6DHR8
C	930	TYR	-	expression tag	UNP A0A3B6DHR8
C	931	LYS	-	expression tag	UNP A0A3B6DHR8
C	932	ASP	-	expression tag	UNP A0A3B6DHR8
C	933	HIS	-	expression tag	UNP A0A3B6DHR8
C	934	ASP	-	expression tag	UNP A0A3B6DHR8
C	935	LEU	-	expression tag	UNP A0A3B6DHR8
C	936	ASP	-	expression tag	UNP A0A3B6DHR8
C	937	ALA	-	expression tag	UNP A0A3B6DHR8

Continued on next page...

Continued from previous page...

Chain	Residue	Modelled	Actual	Comment	Reference
C	938	ALA	-	expression tag	UNP A0A3B6DHR8
C	939	ALA	-	expression tag	UNP A0A3B6DHR8
C	940	ALA	-	expression tag	UNP A0A3B6DHR8
C	941	ASP	-	expression tag	UNP A0A3B6DHR8
C	942	TYR	-	expression tag	UNP A0A3B6DHR8
C	943	LYS	-	expression tag	UNP A0A3B6DHR8
C	944	ASP	-	expression tag	UNP A0A3B6DHR8
C	945	ASP	-	expression tag	UNP A0A3B6DHR8
C	946	ASP	-	expression tag	UNP A0A3B6DHR8
C	947	ASP	-	expression tag	UNP A0A3B6DHR8
C	948	LYS	-	expression tag	UNP A0A3B6DHR8
D	12	GLU	LEU	conflict	UNP A0A3B6DHR8
D	15	GLU	LEU	conflict	UNP A0A3B6DHR8
D	619	PHE	LEU	conflict	UNP A0A3B6DHR8
D	920	GLY	-	expression tag	UNP A0A3B6DHR8
D	921	SER	-	expression tag	UNP A0A3B6DHR8
D	922	ASP	-	expression tag	UNP A0A3B6DHR8
D	923	TYR	-	expression tag	UNP A0A3B6DHR8
D	924	LYS	-	expression tag	UNP A0A3B6DHR8
D	925	ASP	-	expression tag	UNP A0A3B6DHR8
D	926	HIS	-	expression tag	UNP A0A3B6DHR8
D	927	ASP	-	expression tag	UNP A0A3B6DHR8
D	928	GLY	-	expression tag	UNP A0A3B6DHR8
D	929	ASP	-	expression tag	UNP A0A3B6DHR8
D	930	TYR	-	expression tag	UNP A0A3B6DHR8
D	931	LYS	-	expression tag	UNP A0A3B6DHR8
D	932	ASP	-	expression tag	UNP A0A3B6DHR8
D	933	HIS	-	expression tag	UNP A0A3B6DHR8
D	934	ASP	-	expression tag	UNP A0A3B6DHR8
D	935	LEU	-	expression tag	UNP A0A3B6DHR8
D	936	ASP	-	expression tag	UNP A0A3B6DHR8
D	937	ALA	-	expression tag	UNP A0A3B6DHR8
D	938	ALA	-	expression tag	UNP A0A3B6DHR8
D	939	ALA	-	expression tag	UNP A0A3B6DHR8
D	940	ALA	-	expression tag	UNP A0A3B6DHR8
D	941	ASP	-	expression tag	UNP A0A3B6DHR8
D	942	TYR	-	expression tag	UNP A0A3B6DHR8
D	943	LYS	-	expression tag	UNP A0A3B6DHR8
D	944	ASP	-	expression tag	UNP A0A3B6DHR8
D	945	ASP	-	expression tag	UNP A0A3B6DHR8
D	946	ASP	-	expression tag	UNP A0A3B6DHR8
D	947	ASP	-	expression tag	UNP A0A3B6DHR8

Continued on next page...

Continued from previous page...

Chain	Residue	Modelled	Actual	Comment	Reference
D	948	LYS	-	expression tag	UNP A0A3B6DHR8
E	12	GLU	LEU	conflict	UNP A0A3B6DHR8
E	15	GLU	LEU	conflict	UNP A0A3B6DHR8
E	619	PHE	LEU	conflict	UNP A0A3B6DHR8
E	920	GLY	-	expression tag	UNP A0A3B6DHR8
E	921	SER	-	expression tag	UNP A0A3B6DHR8
E	922	ASP	-	expression tag	UNP A0A3B6DHR8
E	923	TYR	-	expression tag	UNP A0A3B6DHR8
E	924	LYS	-	expression tag	UNP A0A3B6DHR8
E	925	ASP	-	expression tag	UNP A0A3B6DHR8
E	926	HIS	-	expression tag	UNP A0A3B6DHR8
E	927	ASP	-	expression tag	UNP A0A3B6DHR8
E	928	GLY	-	expression tag	UNP A0A3B6DHR8
E	929	ASP	-	expression tag	UNP A0A3B6DHR8
E	930	TYR	-	expression tag	UNP A0A3B6DHR8
E	931	LYS	-	expression tag	UNP A0A3B6DHR8
E	932	ASP	-	expression tag	UNP A0A3B6DHR8
E	933	HIS	-	expression tag	UNP A0A3B6DHR8
E	934	ASP	-	expression tag	UNP A0A3B6DHR8
E	935	LEU	-	expression tag	UNP A0A3B6DHR8
E	936	ASP	-	expression tag	UNP A0A3B6DHR8
E	937	ALA	-	expression tag	UNP A0A3B6DHR8
E	938	ALA	-	expression tag	UNP A0A3B6DHR8
E	939	ALA	-	expression tag	UNP A0A3B6DHR8
E	940	ALA	-	expression tag	UNP A0A3B6DHR8
E	941	ASP	-	expression tag	UNP A0A3B6DHR8
E	942	TYR	-	expression tag	UNP A0A3B6DHR8
E	943	LYS	-	expression tag	UNP A0A3B6DHR8
E	944	ASP	-	expression tag	UNP A0A3B6DHR8
E	945	ASP	-	expression tag	UNP A0A3B6DHR8
E	946	ASP	-	expression tag	UNP A0A3B6DHR8
E	947	ASP	-	expression tag	UNP A0A3B6DHR8
E	948	LYS	-	expression tag	UNP A0A3B6DHR8
F	12	GLU	LEU	conflict	UNP A0A3B6DHR8
F	15	GLU	LEU	conflict	UNP A0A3B6DHR8
F	619	PHE	LEU	conflict	UNP A0A3B6DHR8
F	920	GLY	-	expression tag	UNP A0A3B6DHR8
F	921	SER	-	expression tag	UNP A0A3B6DHR8
F	922	ASP	-	expression tag	UNP A0A3B6DHR8
F	923	TYR	-	expression tag	UNP A0A3B6DHR8
F	924	LYS	-	expression tag	UNP A0A3B6DHR8
F	925	ASP	-	expression tag	UNP A0A3B6DHR8

Continued on next page...

Continued from previous page...

Chain	Residue	Modelled	Actual	Comment	Reference
F	926	HIS	-	expression tag	UNP A0A3B6DHR8
F	927	ASP	-	expression tag	UNP A0A3B6DHR8
F	928	GLY	-	expression tag	UNP A0A3B6DHR8
F	929	ASP	-	expression tag	UNP A0A3B6DHR8
F	930	TYR	-	expression tag	UNP A0A3B6DHR8
F	931	LYS	-	expression tag	UNP A0A3B6DHR8
F	932	ASP	-	expression tag	UNP A0A3B6DHR8
F	933	HIS	-	expression tag	UNP A0A3B6DHR8
F	934	ASP	-	expression tag	UNP A0A3B6DHR8
F	935	LEU	-	expression tag	UNP A0A3B6DHR8
F	936	ASP	-	expression tag	UNP A0A3B6DHR8
F	937	ALA	-	expression tag	UNP A0A3B6DHR8
F	938	ALA	-	expression tag	UNP A0A3B6DHR8
F	939	ALA	-	expression tag	UNP A0A3B6DHR8
F	940	ALA	-	expression tag	UNP A0A3B6DHR8
F	941	ASP	-	expression tag	UNP A0A3B6DHR8
F	942	TYR	-	expression tag	UNP A0A3B6DHR8
F	943	LYS	-	expression tag	UNP A0A3B6DHR8
F	944	ASP	-	expression tag	UNP A0A3B6DHR8
F	945	ASP	-	expression tag	UNP A0A3B6DHR8
F	946	ASP	-	expression tag	UNP A0A3B6DHR8
F	947	ASP	-	expression tag	UNP A0A3B6DHR8
F	948	LYS	-	expression tag	UNP A0A3B6DHR8
G	12	GLU	LEU	conflict	UNP A0A3B6DHR8
G	15	GLU	LEU	conflict	UNP A0A3B6DHR8
G	619	PHE	LEU	conflict	UNP A0A3B6DHR8
G	920	GLY	-	expression tag	UNP A0A3B6DHR8
G	921	SER	-	expression tag	UNP A0A3B6DHR8
G	922	ASP	-	expression tag	UNP A0A3B6DHR8
G	923	TYR	-	expression tag	UNP A0A3B6DHR8
G	924	LYS	-	expression tag	UNP A0A3B6DHR8
G	925	ASP	-	expression tag	UNP A0A3B6DHR8
G	926	HIS	-	expression tag	UNP A0A3B6DHR8
G	927	ASP	-	expression tag	UNP A0A3B6DHR8
G	928	GLY	-	expression tag	UNP A0A3B6DHR8
G	929	ASP	-	expression tag	UNP A0A3B6DHR8
G	930	TYR	-	expression tag	UNP A0A3B6DHR8
G	931	LYS	-	expression tag	UNP A0A3B6DHR8
G	932	ASP	-	expression tag	UNP A0A3B6DHR8
G	933	HIS	-	expression tag	UNP A0A3B6DHR8
G	934	ASP	-	expression tag	UNP A0A3B6DHR8
G	935	LEU	-	expression tag	UNP A0A3B6DHR8

Continued on next page...

Continued from previous page...

Chain	Residue	Modelled	Actual	Comment	Reference
G	936	ASP	-	expression tag	UNP A0A3B6DHR8
G	937	ALA	-	expression tag	UNP A0A3B6DHR8
G	938	ALA	-	expression tag	UNP A0A3B6DHR8
G	939	ALA	-	expression tag	UNP A0A3B6DHR8
G	940	ALA	-	expression tag	UNP A0A3B6DHR8
G	941	ASP	-	expression tag	UNP A0A3B6DHR8
G	942	TYR	-	expression tag	UNP A0A3B6DHR8
G	943	LYS	-	expression tag	UNP A0A3B6DHR8
G	944	ASP	-	expression tag	UNP A0A3B6DHR8
G	945	ASP	-	expression tag	UNP A0A3B6DHR8
G	946	ASP	-	expression tag	UNP A0A3B6DHR8
G	947	ASP	-	expression tag	UNP A0A3B6DHR8
G	948	LYS	-	expression tag	UNP A0A3B6DHR8
H	12	GLU	LEU	conflict	UNP A0A3B6DHR8
H	15	GLU	LEU	conflict	UNP A0A3B6DHR8
H	619	PHE	LEU	conflict	UNP A0A3B6DHR8
H	920	GLY	-	expression tag	UNP A0A3B6DHR8
H	921	SER	-	expression tag	UNP A0A3B6DHR8
H	922	ASP	-	expression tag	UNP A0A3B6DHR8
H	923	TYR	-	expression tag	UNP A0A3B6DHR8
H	924	LYS	-	expression tag	UNP A0A3B6DHR8
H	925	ASP	-	expression tag	UNP A0A3B6DHR8
H	926	HIS	-	expression tag	UNP A0A3B6DHR8
H	927	ASP	-	expression tag	UNP A0A3B6DHR8
H	928	GLY	-	expression tag	UNP A0A3B6DHR8
H	929	ASP	-	expression tag	UNP A0A3B6DHR8
H	930	TYR	-	expression tag	UNP A0A3B6DHR8
H	931	LYS	-	expression tag	UNP A0A3B6DHR8
H	932	ASP	-	expression tag	UNP A0A3B6DHR8
H	933	HIS	-	expression tag	UNP A0A3B6DHR8
H	934	ASP	-	expression tag	UNP A0A3B6DHR8
H	935	LEU	-	expression tag	UNP A0A3B6DHR8
H	936	ASP	-	expression tag	UNP A0A3B6DHR8
H	937	ALA	-	expression tag	UNP A0A3B6DHR8
H	938	ALA	-	expression tag	UNP A0A3B6DHR8
H	939	ALA	-	expression tag	UNP A0A3B6DHR8
H	940	ALA	-	expression tag	UNP A0A3B6DHR8
H	941	ASP	-	expression tag	UNP A0A3B6DHR8
H	942	TYR	-	expression tag	UNP A0A3B6DHR8
H	943	LYS	-	expression tag	UNP A0A3B6DHR8
H	944	ASP	-	expression tag	UNP A0A3B6DHR8
H	945	ASP	-	expression tag	UNP A0A3B6DHR8

Continued on next page...

Continued from previous page...

Chain	Residue	Modelled	Actual	Comment	Reference
H	946	ASP	-	expression tag	UNP A0A3B6DHR8
H	947	ASP	-	expression tag	UNP A0A3B6DHR8
H	948	LYS	-	expression tag	UNP A0A3B6DHR8
I	12	GLU	LEU	conflict	UNP A0A3B6DHR8
I	15	GLU	LEU	conflict	UNP A0A3B6DHR8
I	619	PHE	LEU	conflict	UNP A0A3B6DHR8
I	920	GLY	-	expression tag	UNP A0A3B6DHR8
I	921	SER	-	expression tag	UNP A0A3B6DHR8
I	922	ASP	-	expression tag	UNP A0A3B6DHR8
I	923	TYR	-	expression tag	UNP A0A3B6DHR8
I	924	LYS	-	expression tag	UNP A0A3B6DHR8
I	925	ASP	-	expression tag	UNP A0A3B6DHR8
I	926	HIS	-	expression tag	UNP A0A3B6DHR8
I	927	ASP	-	expression tag	UNP A0A3B6DHR8
I	928	GLY	-	expression tag	UNP A0A3B6DHR8
I	929	ASP	-	expression tag	UNP A0A3B6DHR8
I	930	TYR	-	expression tag	UNP A0A3B6DHR8
I	931	LYS	-	expression tag	UNP A0A3B6DHR8
I	932	ASP	-	expression tag	UNP A0A3B6DHR8
I	933	HIS	-	expression tag	UNP A0A3B6DHR8
I	934	ASP	-	expression tag	UNP A0A3B6DHR8
I	935	LEU	-	expression tag	UNP A0A3B6DHR8
I	936	ASP	-	expression tag	UNP A0A3B6DHR8
I	937	ALA	-	expression tag	UNP A0A3B6DHR8
I	938	ALA	-	expression tag	UNP A0A3B6DHR8
I	939	ALA	-	expression tag	UNP A0A3B6DHR8
I	940	ALA	-	expression tag	UNP A0A3B6DHR8
I	941	ASP	-	expression tag	UNP A0A3B6DHR8
I	942	TYR	-	expression tag	UNP A0A3B6DHR8
I	943	LYS	-	expression tag	UNP A0A3B6DHR8
I	944	ASP	-	expression tag	UNP A0A3B6DHR8
I	945	ASP	-	expression tag	UNP A0A3B6DHR8
I	946	ASP	-	expression tag	UNP A0A3B6DHR8
I	947	ASP	-	expression tag	UNP A0A3B6DHR8
I	948	LYS	-	expression tag	UNP A0A3B6DHR8
J	12	GLU	LEU	conflict	UNP A0A3B6DHR8
J	15	GLU	LEU	conflict	UNP A0A3B6DHR8
J	619	PHE	LEU	conflict	UNP A0A3B6DHR8
J	920	GLY	-	expression tag	UNP A0A3B6DHR8
J	921	SER	-	expression tag	UNP A0A3B6DHR8
J	922	ASP	-	expression tag	UNP A0A3B6DHR8
J	923	TYR	-	expression tag	UNP A0A3B6DHR8

Continued on next page...

Continued from previous page...

Chain	Residue	Modelled	Actual	Comment	Reference
J	924	LYS	-	expression tag	UNP A0A3B6DHR8
J	925	ASP	-	expression tag	UNP A0A3B6DHR8
J	926	HIS	-	expression tag	UNP A0A3B6DHR8
J	927	ASP	-	expression tag	UNP A0A3B6DHR8
J	928	GLY	-	expression tag	UNP A0A3B6DHR8
J	929	ASP	-	expression tag	UNP A0A3B6DHR8
J	930	TYR	-	expression tag	UNP A0A3B6DHR8
J	931	LYS	-	expression tag	UNP A0A3B6DHR8
J	932	ASP	-	expression tag	UNP A0A3B6DHR8
J	933	HIS	-	expression tag	UNP A0A3B6DHR8
J	934	ASP	-	expression tag	UNP A0A3B6DHR8
J	935	LEU	-	expression tag	UNP A0A3B6DHR8
J	936	ASP	-	expression tag	UNP A0A3B6DHR8
J	937	ALA	-	expression tag	UNP A0A3B6DHR8
J	938	ALA	-	expression tag	UNP A0A3B6DHR8
J	939	ALA	-	expression tag	UNP A0A3B6DHR8
J	940	ALA	-	expression tag	UNP A0A3B6DHR8
J	941	ASP	-	expression tag	UNP A0A3B6DHR8
J	942	TYR	-	expression tag	UNP A0A3B6DHR8
J	943	LYS	-	expression tag	UNP A0A3B6DHR8
J	944	ASP	-	expression tag	UNP A0A3B6DHR8
J	945	ASP	-	expression tag	UNP A0A3B6DHR8
J	946	ASP	-	expression tag	UNP A0A3B6DHR8
J	947	ASP	-	expression tag	UNP A0A3B6DHR8
J	948	LYS	-	expression tag	UNP A0A3B6DHR8
K	12	GLU	LEU	conflict	UNP A0A3B6DHR8
K	15	GLU	LEU	conflict	UNP A0A3B6DHR8
K	619	PHE	LEU	conflict	UNP A0A3B6DHR8
K	920	GLY	-	expression tag	UNP A0A3B6DHR8
K	921	SER	-	expression tag	UNP A0A3B6DHR8
K	922	ASP	-	expression tag	UNP A0A3B6DHR8
K	923	TYR	-	expression tag	UNP A0A3B6DHR8
K	924	LYS	-	expression tag	UNP A0A3B6DHR8
K	925	ASP	-	expression tag	UNP A0A3B6DHR8
K	926	HIS	-	expression tag	UNP A0A3B6DHR8
K	927	ASP	-	expression tag	UNP A0A3B6DHR8
K	928	GLY	-	expression tag	UNP A0A3B6DHR8
K	929	ASP	-	expression tag	UNP A0A3B6DHR8
K	930	TYR	-	expression tag	UNP A0A3B6DHR8
K	931	LYS	-	expression tag	UNP A0A3B6DHR8
K	932	ASP	-	expression tag	UNP A0A3B6DHR8
K	933	HIS	-	expression tag	UNP A0A3B6DHR8

Continued on next page...

Continued from previous page...

Chain	Residue	Modelled	Actual	Comment	Reference
K	934	ASP	-	expression tag	UNP A0A3B6DHR8
K	935	LEU	-	expression tag	UNP A0A3B6DHR8
K	936	ASP	-	expression tag	UNP A0A3B6DHR8
K	937	ALA	-	expression tag	UNP A0A3B6DHR8
K	938	ALA	-	expression tag	UNP A0A3B6DHR8
K	939	ALA	-	expression tag	UNP A0A3B6DHR8
K	940	ALA	-	expression tag	UNP A0A3B6DHR8
K	941	ASP	-	expression tag	UNP A0A3B6DHR8
K	942	TYR	-	expression tag	UNP A0A3B6DHR8
K	943	LYS	-	expression tag	UNP A0A3B6DHR8
K	944	ASP	-	expression tag	UNP A0A3B6DHR8
K	945	ASP	-	expression tag	UNP A0A3B6DHR8
K	946	ASP	-	expression tag	UNP A0A3B6DHR8
K	947	ASP	-	expression tag	UNP A0A3B6DHR8
K	948	LYS	-	expression tag	UNP A0A3B6DHR8
L	12	GLU	LEU	conflict	UNP A0A3B6DHR8
L	15	GLU	LEU	conflict	UNP A0A3B6DHR8
L	619	PHE	LEU	conflict	UNP A0A3B6DHR8
L	920	GLY	-	expression tag	UNP A0A3B6DHR8
L	921	SER	-	expression tag	UNP A0A3B6DHR8
L	922	ASP	-	expression tag	UNP A0A3B6DHR8
L	923	TYR	-	expression tag	UNP A0A3B6DHR8
L	924	LYS	-	expression tag	UNP A0A3B6DHR8
L	925	ASP	-	expression tag	UNP A0A3B6DHR8
L	926	HIS	-	expression tag	UNP A0A3B6DHR8
L	927	ASP	-	expression tag	UNP A0A3B6DHR8
L	928	GLY	-	expression tag	UNP A0A3B6DHR8
L	929	ASP	-	expression tag	UNP A0A3B6DHR8
L	930	TYR	-	expression tag	UNP A0A3B6DHR8
L	931	LYS	-	expression tag	UNP A0A3B6DHR8
L	932	ASP	-	expression tag	UNP A0A3B6DHR8
L	933	HIS	-	expression tag	UNP A0A3B6DHR8
L	934	ASP	-	expression tag	UNP A0A3B6DHR8
L	935	LEU	-	expression tag	UNP A0A3B6DHR8
L	936	ASP	-	expression tag	UNP A0A3B6DHR8
L	937	ALA	-	expression tag	UNP A0A3B6DHR8
L	938	ALA	-	expression tag	UNP A0A3B6DHR8
L	939	ALA	-	expression tag	UNP A0A3B6DHR8
L	940	ALA	-	expression tag	UNP A0A3B6DHR8
L	941	ASP	-	expression tag	UNP A0A3B6DHR8
L	942	TYR	-	expression tag	UNP A0A3B6DHR8
L	943	LYS	-	expression tag	UNP A0A3B6DHR8

Continued on next page...

Continued from previous page...

Chain	Residue	Modelled	Actual	Comment	Reference
L	944	ASP	-	expression tag	UNP A0A3B6DHR8
L	945	ASP	-	expression tag	UNP A0A3B6DHR8
L	946	ASP	-	expression tag	UNP A0A3B6DHR8
L	947	ASP	-	expression tag	UNP A0A3B6DHR8
L	948	LYS	-	expression tag	UNP A0A3B6DHR8
M	12	GLU	LEU	conflict	UNP A0A3B6DHR8
M	15	GLU	LEU	conflict	UNP A0A3B6DHR8
M	619	PHE	LEU	conflict	UNP A0A3B6DHR8
M	920	GLY	-	expression tag	UNP A0A3B6DHR8
M	921	SER	-	expression tag	UNP A0A3B6DHR8
M	922	ASP	-	expression tag	UNP A0A3B6DHR8
M	923	TYR	-	expression tag	UNP A0A3B6DHR8
M	924	LYS	-	expression tag	UNP A0A3B6DHR8
M	925	ASP	-	expression tag	UNP A0A3B6DHR8
M	926	HIS	-	expression tag	UNP A0A3B6DHR8
M	927	ASP	-	expression tag	UNP A0A3B6DHR8
M	928	GLY	-	expression tag	UNP A0A3B6DHR8
M	929	ASP	-	expression tag	UNP A0A3B6DHR8
M	930	TYR	-	expression tag	UNP A0A3B6DHR8
M	931	LYS	-	expression tag	UNP A0A3B6DHR8
M	932	ASP	-	expression tag	UNP A0A3B6DHR8
M	933	HIS	-	expression tag	UNP A0A3B6DHR8
M	934	ASP	-	expression tag	UNP A0A3B6DHR8
M	935	LEU	-	expression tag	UNP A0A3B6DHR8
M	936	ASP	-	expression tag	UNP A0A3B6DHR8
M	937	ALA	-	expression tag	UNP A0A3B6DHR8
M	938	ALA	-	expression tag	UNP A0A3B6DHR8
M	939	ALA	-	expression tag	UNP A0A3B6DHR8
M	940	ALA	-	expression tag	UNP A0A3B6DHR8
M	941	ASP	-	expression tag	UNP A0A3B6DHR8
M	942	TYR	-	expression tag	UNP A0A3B6DHR8
M	943	LYS	-	expression tag	UNP A0A3B6DHR8
M	944	ASP	-	expression tag	UNP A0A3B6DHR8
M	945	ASP	-	expression tag	UNP A0A3B6DHR8
M	946	ASP	-	expression tag	UNP A0A3B6DHR8
M	947	ASP	-	expression tag	UNP A0A3B6DHR8
M	948	LYS	-	expression tag	UNP A0A3B6DHR8
N	12	GLU	LEU	conflict	UNP A0A3B6DHR8
N	15	GLU	LEU	conflict	UNP A0A3B6DHR8
N	619	PHE	LEU	conflict	UNP A0A3B6DHR8
N	920	GLY	-	expression tag	UNP A0A3B6DHR8
N	921	SER	-	expression tag	UNP A0A3B6DHR8

Continued on next page...

Continued from previous page...

Chain	Residue	Modelled	Actual	Comment	Reference
N	922	ASP	-	expression tag	UNP A0A3B6DHR8
N	923	TYR	-	expression tag	UNP A0A3B6DHR8
N	924	LYS	-	expression tag	UNP A0A3B6DHR8
N	925	ASP	-	expression tag	UNP A0A3B6DHR8
N	926	HIS	-	expression tag	UNP A0A3B6DHR8
N	927	ASP	-	expression tag	UNP A0A3B6DHR8
N	928	GLY	-	expression tag	UNP A0A3B6DHR8
N	929	ASP	-	expression tag	UNP A0A3B6DHR8
N	930	TYR	-	expression tag	UNP A0A3B6DHR8
N	931	LYS	-	expression tag	UNP A0A3B6DHR8
N	932	ASP	-	expression tag	UNP A0A3B6DHR8
N	933	HIS	-	expression tag	UNP A0A3B6DHR8
N	934	ASP	-	expression tag	UNP A0A3B6DHR8
N	935	LEU	-	expression tag	UNP A0A3B6DHR8
N	936	ASP	-	expression tag	UNP A0A3B6DHR8
N	937	ALA	-	expression tag	UNP A0A3B6DHR8
N	938	ALA	-	expression tag	UNP A0A3B6DHR8
N	939	ALA	-	expression tag	UNP A0A3B6DHR8
N	940	ALA	-	expression tag	UNP A0A3B6DHR8
N	941	ASP	-	expression tag	UNP A0A3B6DHR8
N	942	TYR	-	expression tag	UNP A0A3B6DHR8
N	943	LYS	-	expression tag	UNP A0A3B6DHR8
N	944	ASP	-	expression tag	UNP A0A3B6DHR8
N	945	ASP	-	expression tag	UNP A0A3B6DHR8
N	946	ASP	-	expression tag	UNP A0A3B6DHR8
N	947	ASP	-	expression tag	UNP A0A3B6DHR8
N	948	LYS	-	expression tag	UNP A0A3B6DHR8
O	12	GLU	LEU	conflict	UNP A0A3B6DHR8
O	15	GLU	LEU	conflict	UNP A0A3B6DHR8
O	619	PHE	LEU	conflict	UNP A0A3B6DHR8
O	920	GLY	-	expression tag	UNP A0A3B6DHR8
O	921	SER	-	expression tag	UNP A0A3B6DHR8
O	922	ASP	-	expression tag	UNP A0A3B6DHR8
O	923	TYR	-	expression tag	UNP A0A3B6DHR8
O	924	LYS	-	expression tag	UNP A0A3B6DHR8
O	925	ASP	-	expression tag	UNP A0A3B6DHR8
O	926	HIS	-	expression tag	UNP A0A3B6DHR8
O	927	ASP	-	expression tag	UNP A0A3B6DHR8
O	928	GLY	-	expression tag	UNP A0A3B6DHR8
O	929	ASP	-	expression tag	UNP A0A3B6DHR8
O	930	TYR	-	expression tag	UNP A0A3B6DHR8
O	931	LYS	-	expression tag	UNP A0A3B6DHR8

Continued on next page...

Continued from previous page...

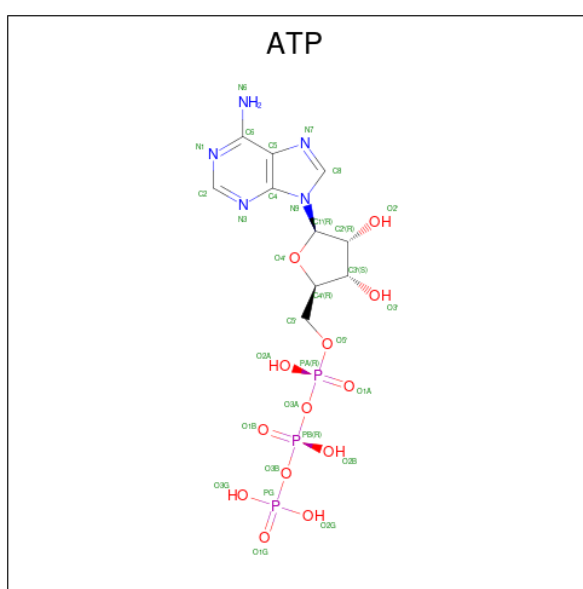
Chain	Residue	Modelled	Actual	Comment	Reference
O	932	ASP	-	expression tag	UNP A0A3B6DHR8
O	933	HIS	-	expression tag	UNP A0A3B6DHR8
O	934	ASP	-	expression tag	UNP A0A3B6DHR8
O	935	LEU	-	expression tag	UNP A0A3B6DHR8
O	936	ASP	-	expression tag	UNP A0A3B6DHR8
O	937	ALA	-	expression tag	UNP A0A3B6DHR8
O	938	ALA	-	expression tag	UNP A0A3B6DHR8
O	939	ALA	-	expression tag	UNP A0A3B6DHR8
O	940	ALA	-	expression tag	UNP A0A3B6DHR8
O	941	ASP	-	expression tag	UNP A0A3B6DHR8
O	942	TYR	-	expression tag	UNP A0A3B6DHR8
O	943	LYS	-	expression tag	UNP A0A3B6DHR8
O	944	ASP	-	expression tag	UNP A0A3B6DHR8
O	945	ASP	-	expression tag	UNP A0A3B6DHR8
O	946	ASP	-	expression tag	UNP A0A3B6DHR8
O	947	ASP	-	expression tag	UNP A0A3B6DHR8
O	948	LYS	-	expression tag	UNP A0A3B6DHR8
P	12	GLU	LEU	conflict	UNP A0A3B6DHR8
P	15	GLU	LEU	conflict	UNP A0A3B6DHR8
P	619	PHE	LEU	conflict	UNP A0A3B6DHR8
P	920	GLY	-	expression tag	UNP A0A3B6DHR8
P	921	SER	-	expression tag	UNP A0A3B6DHR8
P	922	ASP	-	expression tag	UNP A0A3B6DHR8
P	923	TYR	-	expression tag	UNP A0A3B6DHR8
P	924	LYS	-	expression tag	UNP A0A3B6DHR8
P	925	ASP	-	expression tag	UNP A0A3B6DHR8
P	926	HIS	-	expression tag	UNP A0A3B6DHR8
P	927	ASP	-	expression tag	UNP A0A3B6DHR8
P	928	GLY	-	expression tag	UNP A0A3B6DHR8
P	929	ASP	-	expression tag	UNP A0A3B6DHR8
P	930	TYR	-	expression tag	UNP A0A3B6DHR8
P	931	LYS	-	expression tag	UNP A0A3B6DHR8
P	932	ASP	-	expression tag	UNP A0A3B6DHR8
P	933	HIS	-	expression tag	UNP A0A3B6DHR8
P	934	ASP	-	expression tag	UNP A0A3B6DHR8
P	935	LEU	-	expression tag	UNP A0A3B6DHR8
P	936	ASP	-	expression tag	UNP A0A3B6DHR8
P	937	ALA	-	expression tag	UNP A0A3B6DHR8
P	938	ALA	-	expression tag	UNP A0A3B6DHR8
P	939	ALA	-	expression tag	UNP A0A3B6DHR8
P	940	ALA	-	expression tag	UNP A0A3B6DHR8
P	941	ASP	-	expression tag	UNP A0A3B6DHR8

Continued on next page...

Continued from previous page...

Chain	Residue	Modelled	Actual	Comment	Reference
P	942	TYR	-	expression tag	UNP A0A3B6DHR8
P	943	LYS	-	expression tag	UNP A0A3B6DHR8
P	944	ASP	-	expression tag	UNP A0A3B6DHR8
P	945	ASP	-	expression tag	UNP A0A3B6DHR8
P	946	ASP	-	expression tag	UNP A0A3B6DHR8
P	947	ASP	-	expression tag	UNP A0A3B6DHR8
P	948	LYS	-	expression tag	UNP A0A3B6DHR8

- Molecule 2 is ADENOSINE-5'-TRIPHOSPHATE (CCD ID: ATP) (formula: $C_{10}H_{16}N_5O_{13}P_3$) (labeled as "Ligand of Interest" by depositor).



Mol	Chain	Residues	Atoms					AltConf
2	A	1	Total	C	N	O	P	0
			31	10	5	13	3	
2	B	1	Total	C	N	O	P	0
			31	10	5	13	3	
2	C	1	Total	C	N	O	P	0
			31	10	5	13	3	
2	D	1	Total	C	N	O	P	0
			31	10	5	13	3	
2	E	1	Total	C	N	O	P	0
			31	10	5	13	3	
2	F	1	Total	C	N	O	P	0
			31	10	5	13	3	
2	G	1	Total	C	N	O	P	0
			31	10	5	13	3	

Continued on next page...

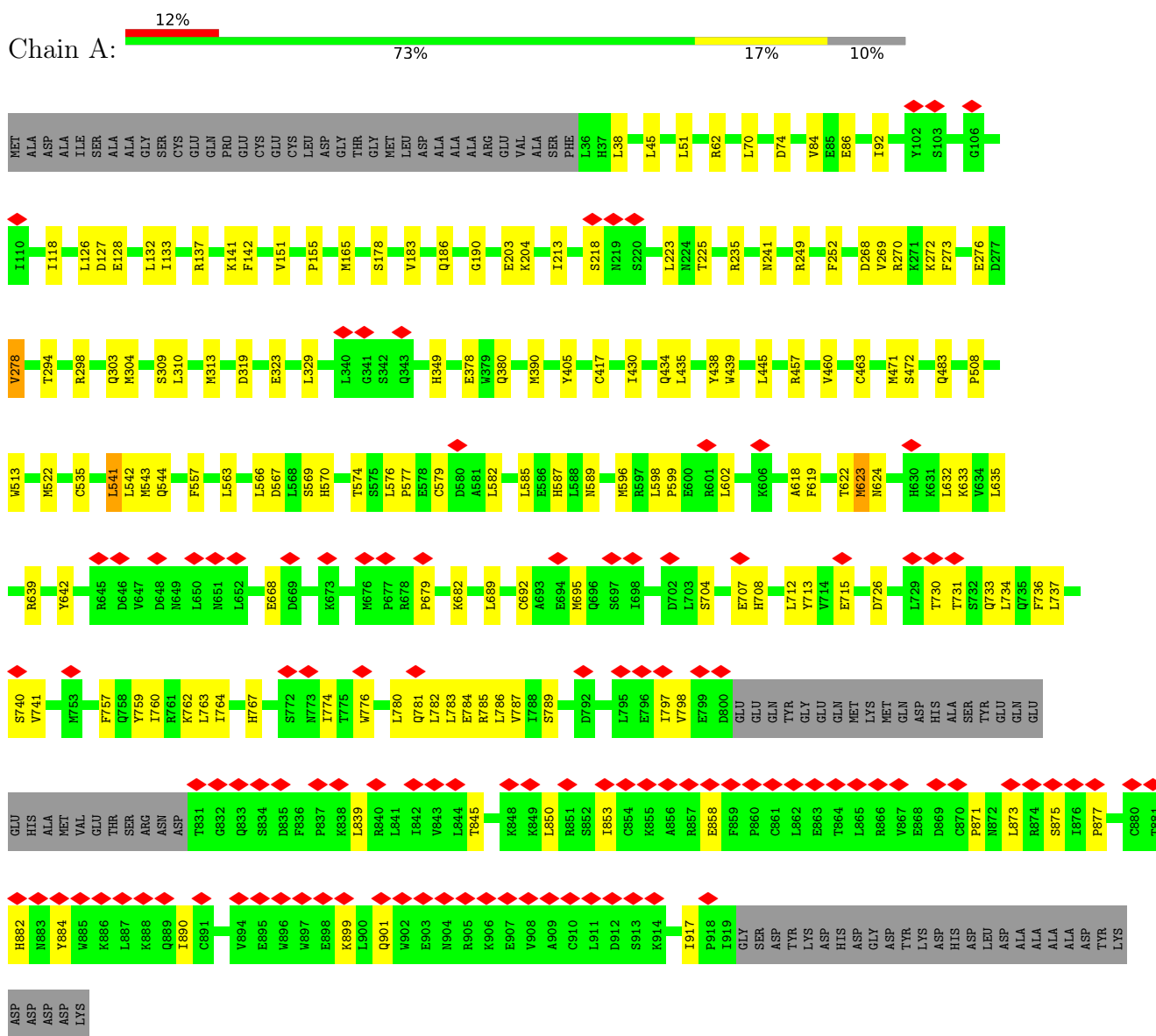
Continued from previous page...

Mol	Chain	Residues	Atoms					AltConf
2	H	1	Total	C	N	O	P	0
			31	10	5	13	3	
2	I	1	Total	C	N	O	P	0
			31	10	5	13	3	
2	J	1	Total	C	N	O	P	0
			31	10	5	13	3	
2	K	1	Total	C	N	O	P	0
			31	10	5	13	3	
2	L	1	Total	C	N	O	P	0
			31	10	5	13	3	
2	M	1	Total	C	N	O	P	0
			31	10	5	13	3	
2	N	1	Total	C	N	O	P	0
			31	10	5	13	3	
2	O	1	Total	C	N	O	P	0
			31	10	5	13	3	
2	P	1	Total	C	N	O	P	0
			31	10	5	13	3	


3 Residue-property plots

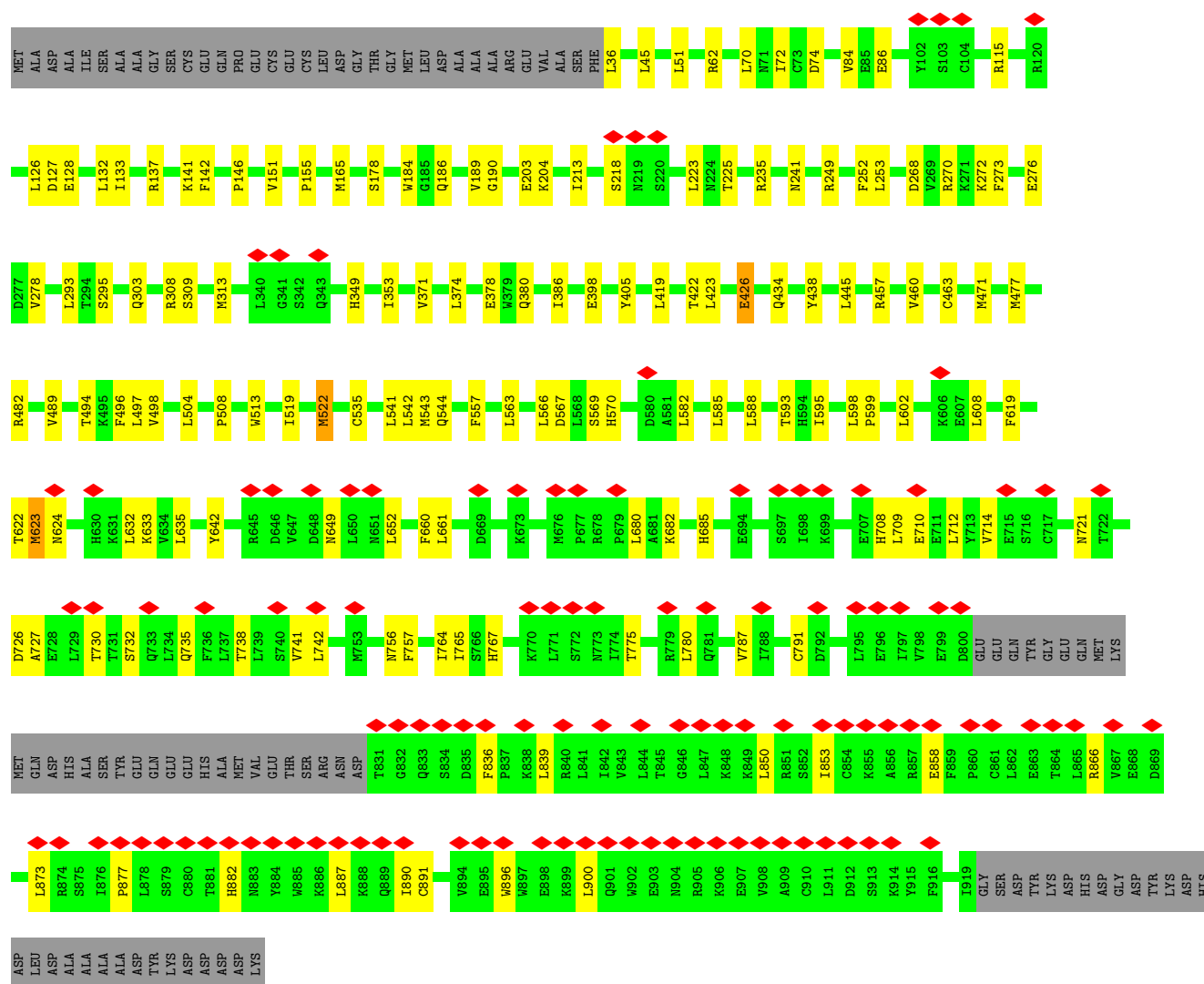
These plots are drawn for all protein, RNA, DNA and oligosaccharide chains in the entry. The first graphic for a chain summarises the proportions of the various outlier classes displayed in the second graphic. The second graphic shows the sequence view annotated by issues in geometry and atom inclusion in map density. Residues are color-coded according to the number of geometric quality criteria for which they contain at least one outlier: green = 0, yellow = 1, orange = 2 and red = 3 or more. A red diamond above a residue indicates a poor fit to the EM map for this residue (all-atom inclusion < 40%). Stretches of 2 or more consecutive residues without any outlier are shown as a green connector. Residues present in the sample, but not in the model, are shown in grey.

- Molecule 1: NB-ARC domain-containing protein



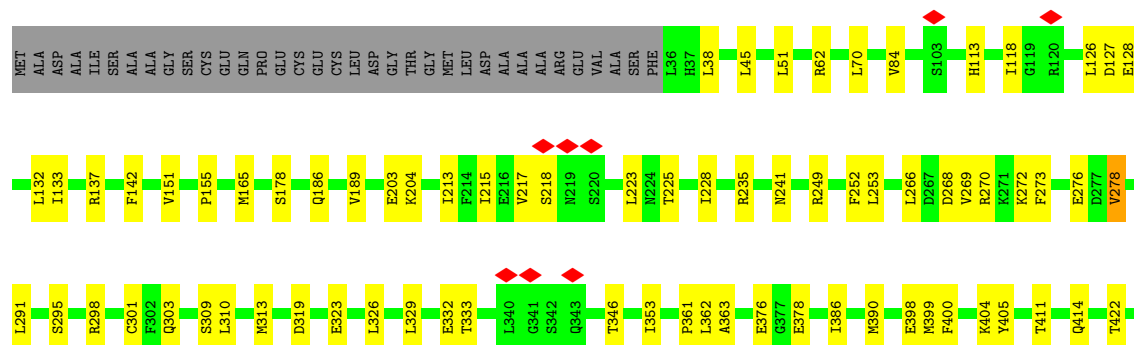
- Molecule 1: NB-ARC domain-containing protein

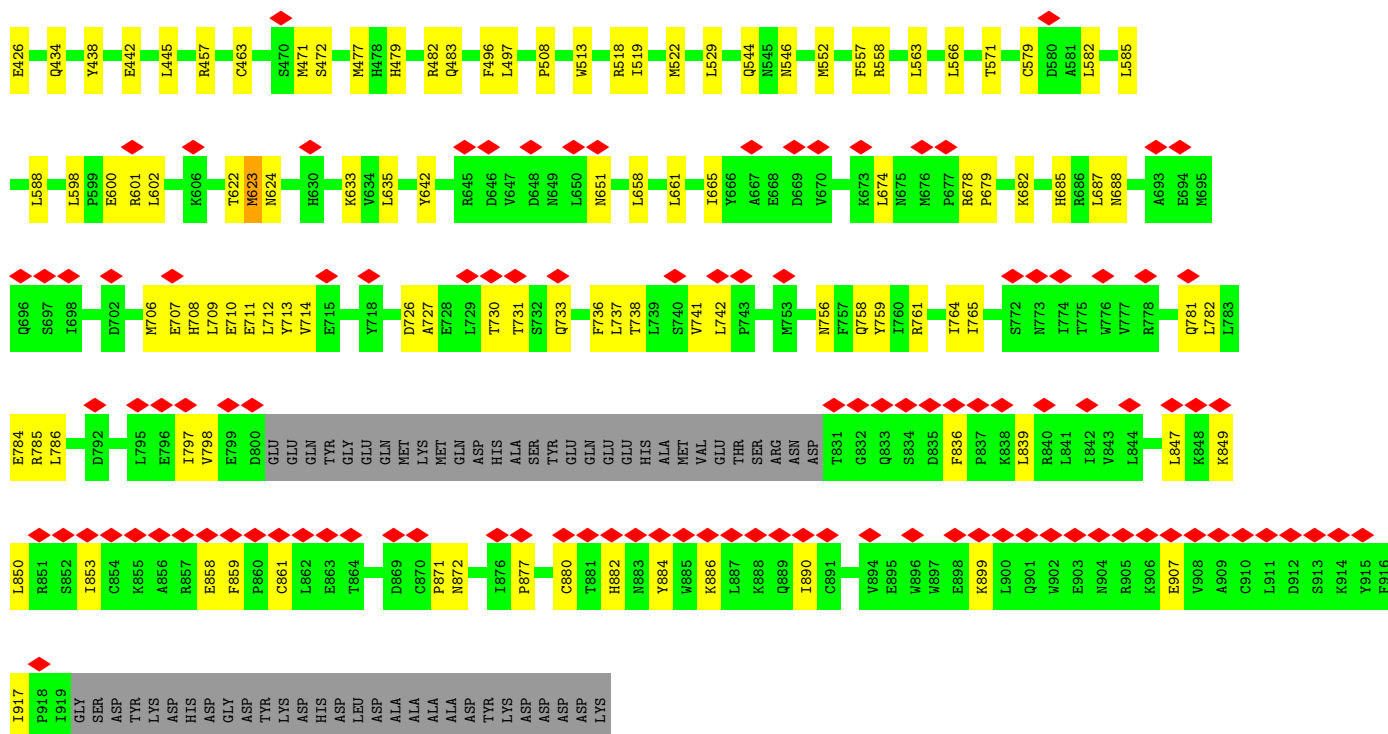
Chain B: 



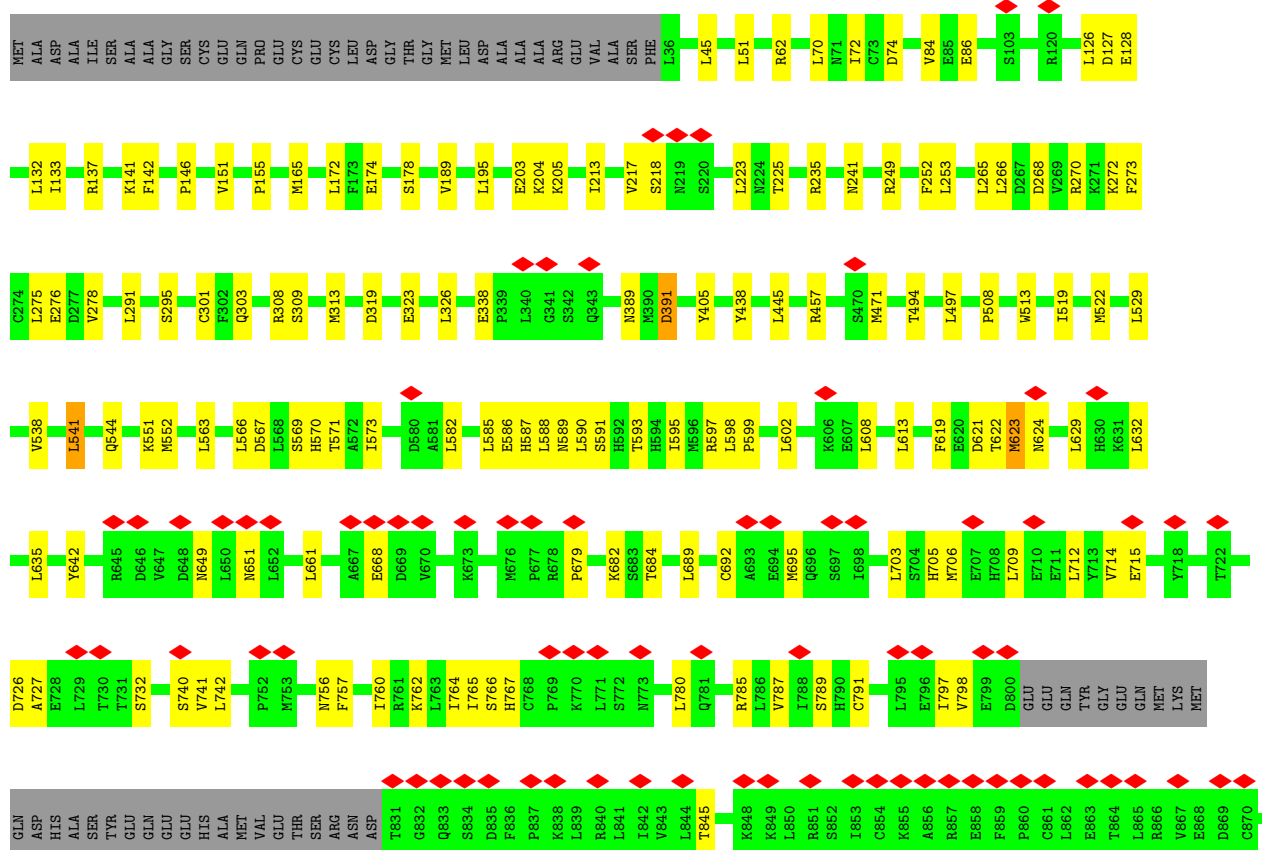
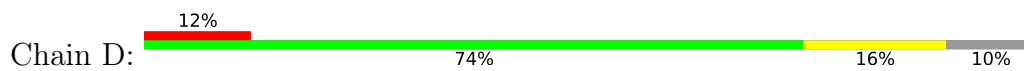
• Molecule 1: NB-ARC domain-containing protein

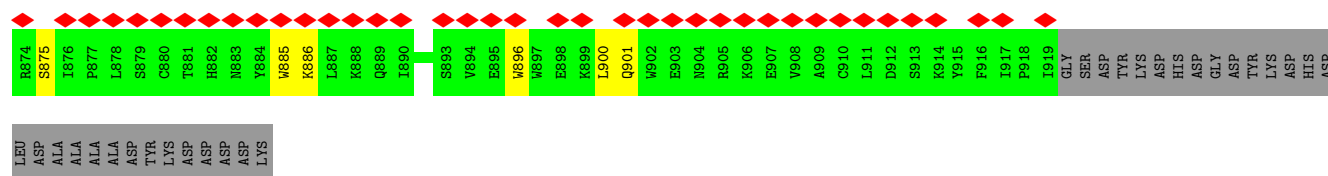
Chain C: 



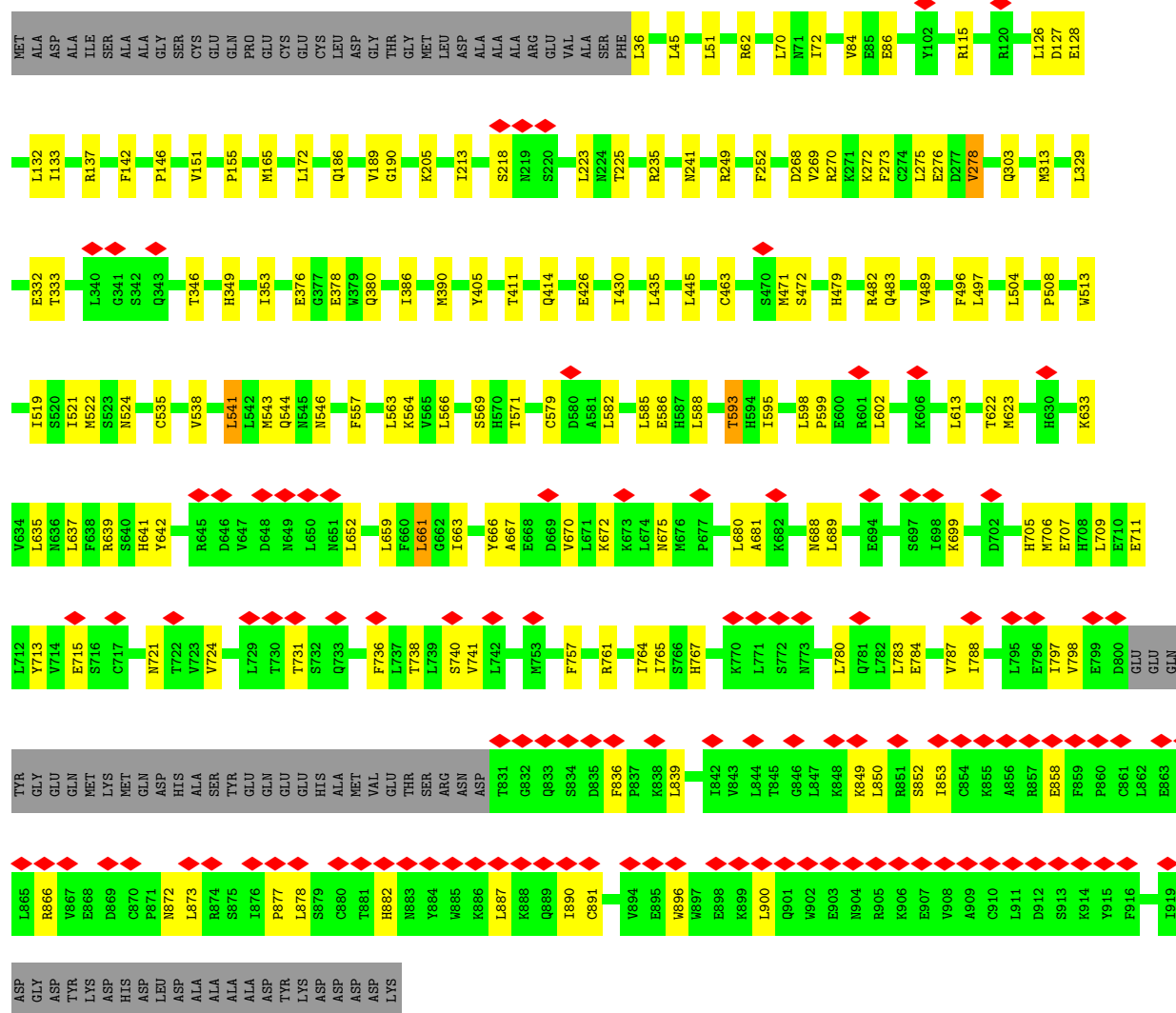


• Molecule 1: NB-ARC domain-containing protein

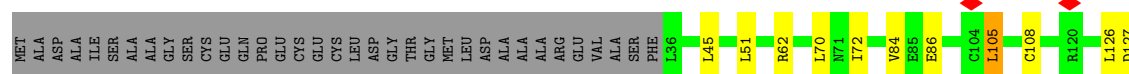


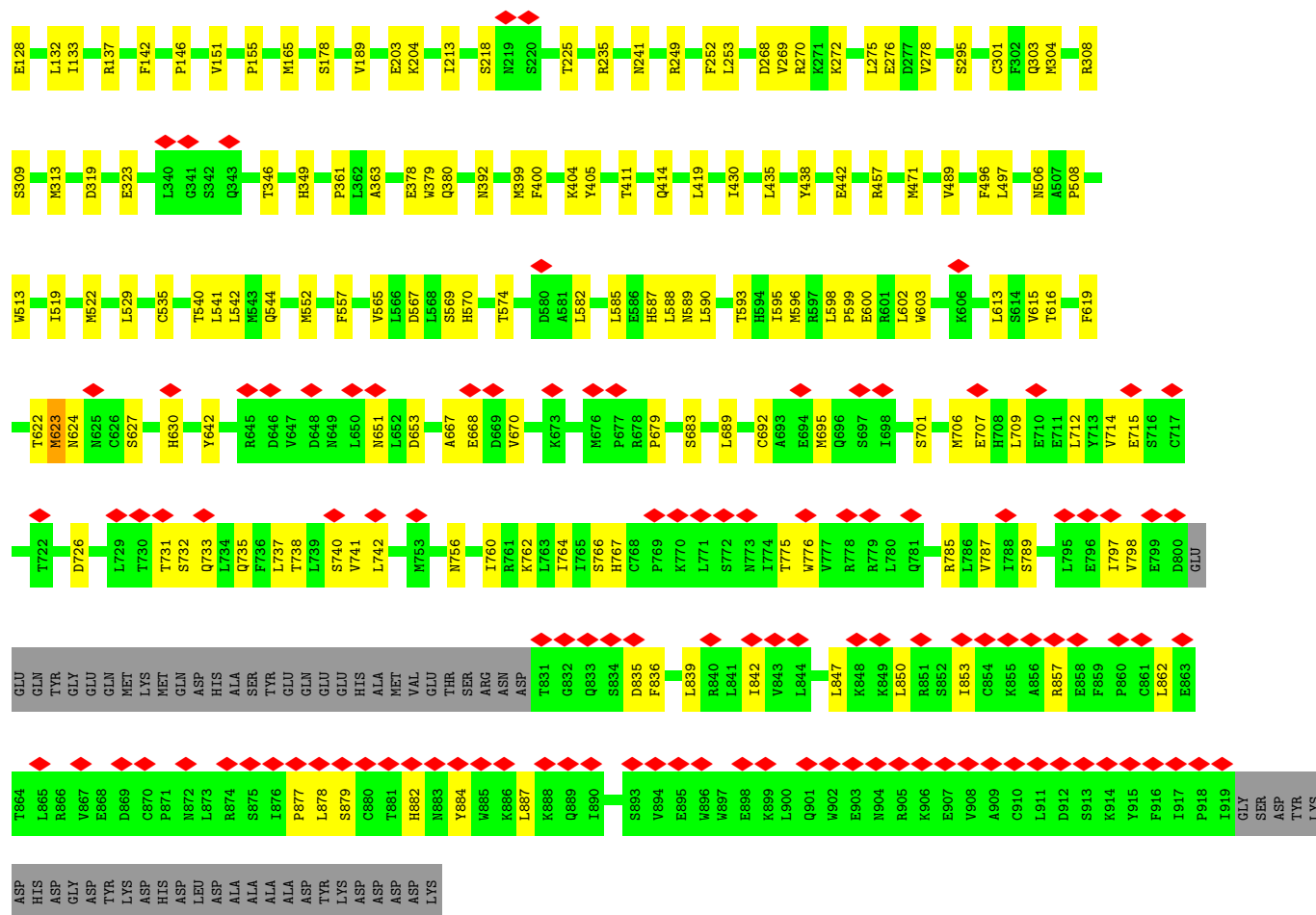


• Molecule 1: NB-ARC domain-containing protein

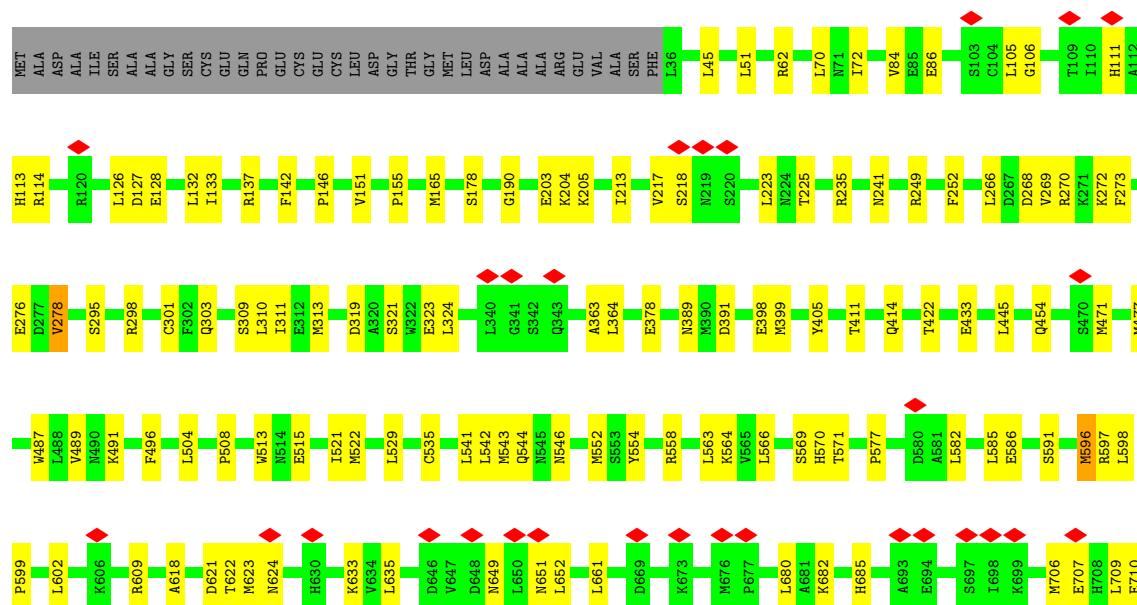
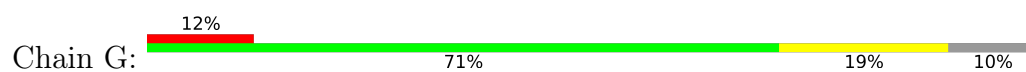


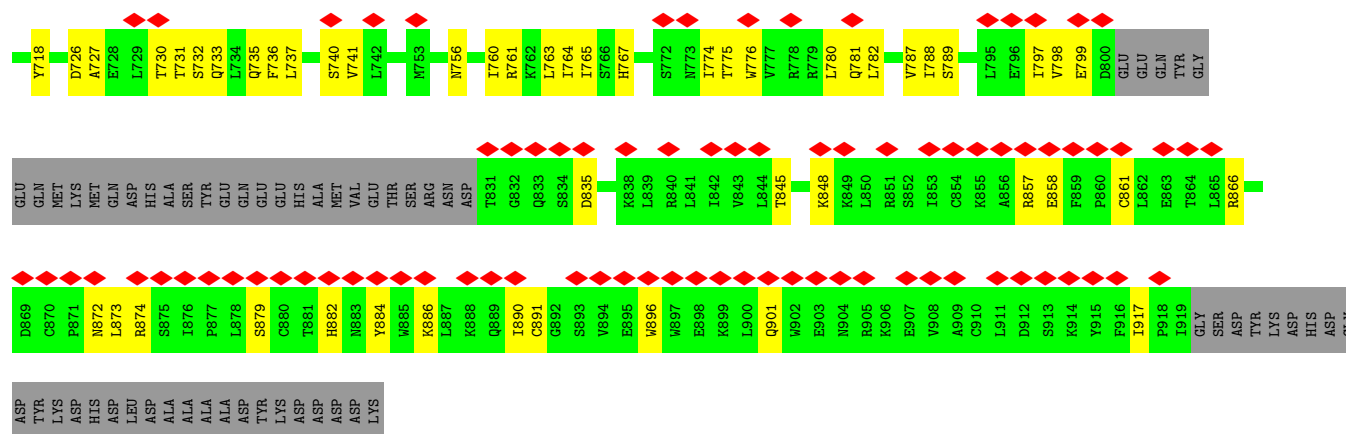
• Molecule 1: NB-ARC domain-containing protein



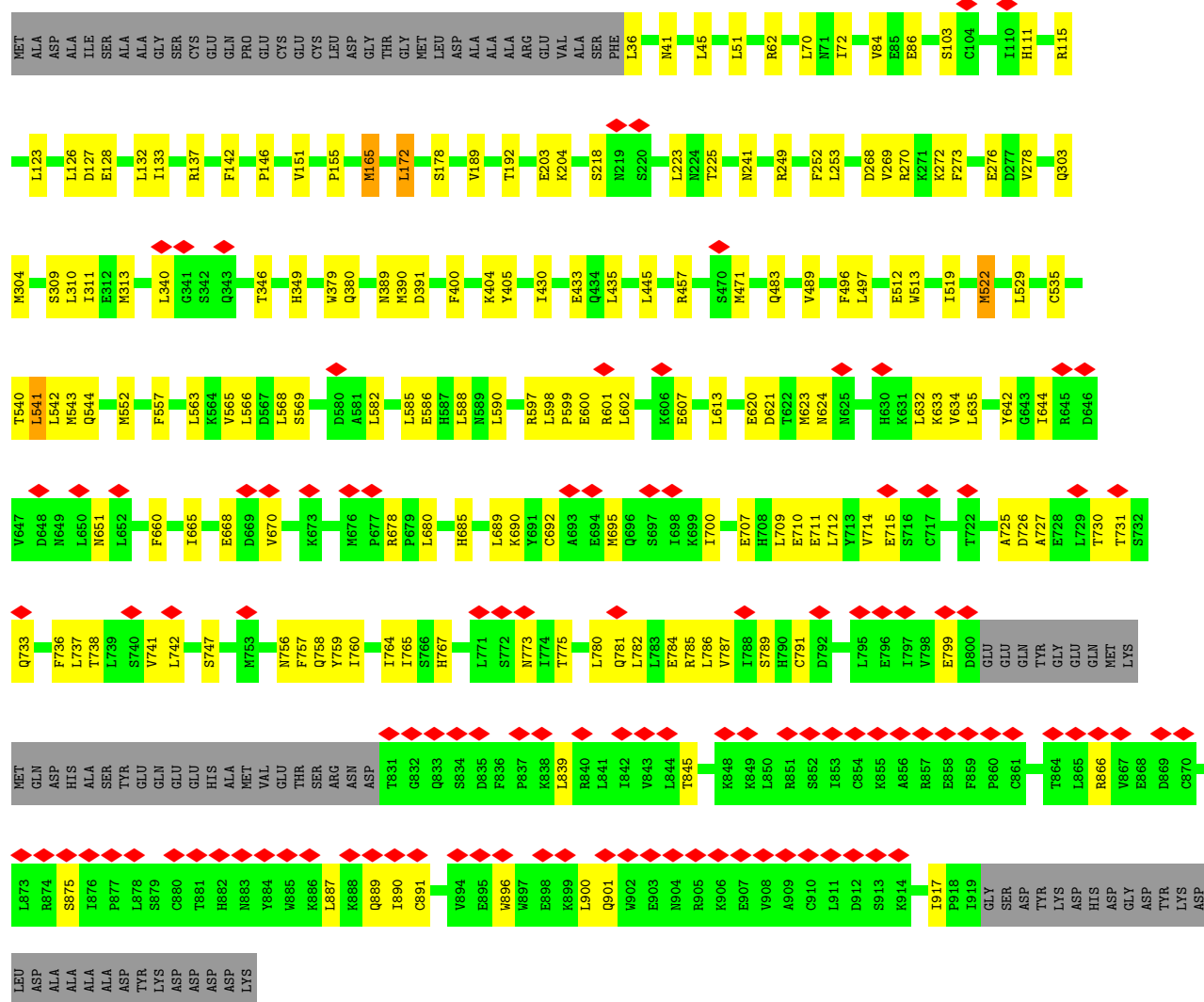


• Molecule 1: NB-ARC domain-containing protein



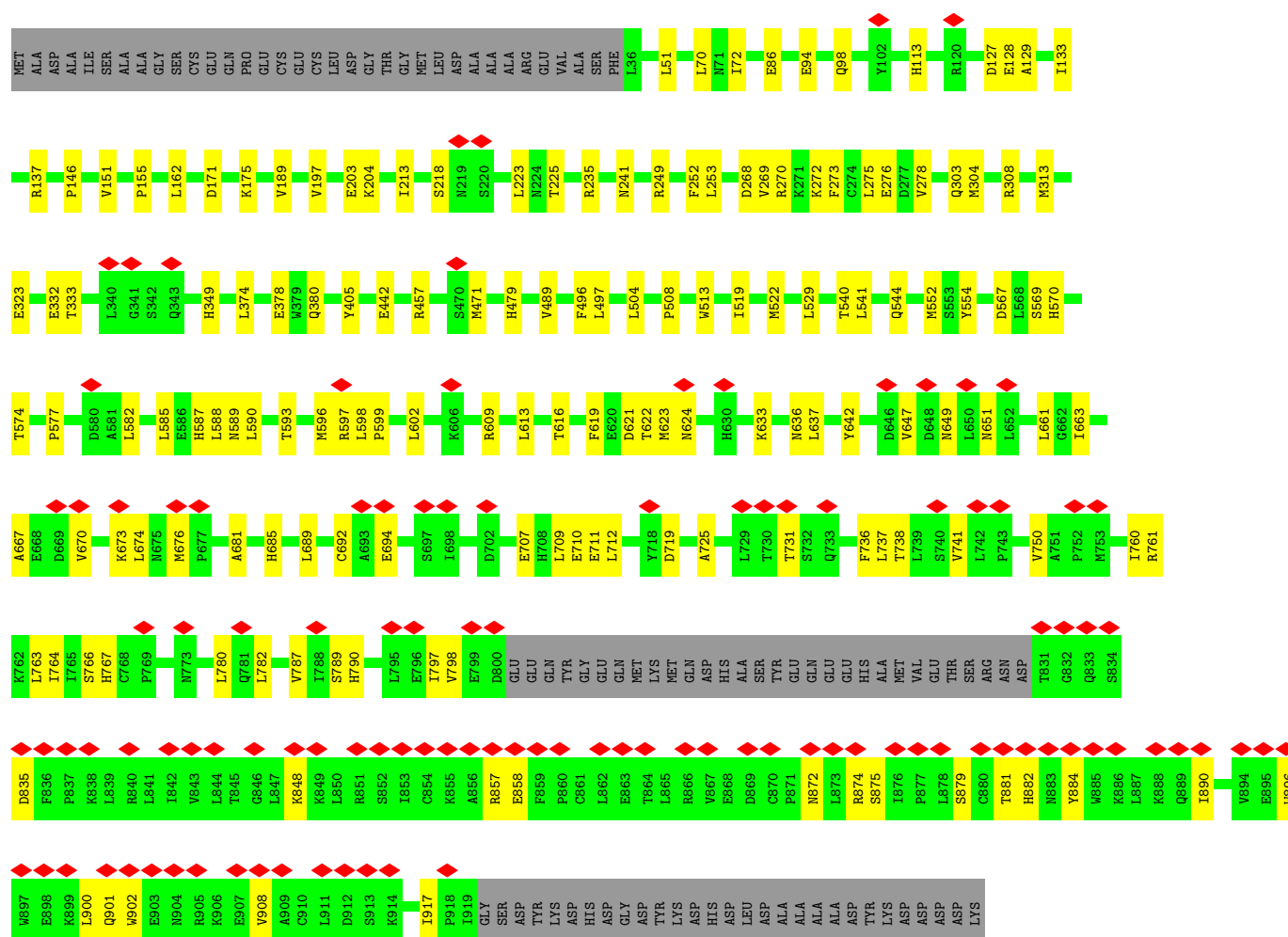


• Molecule 1: NB-ARC domain-containing protein

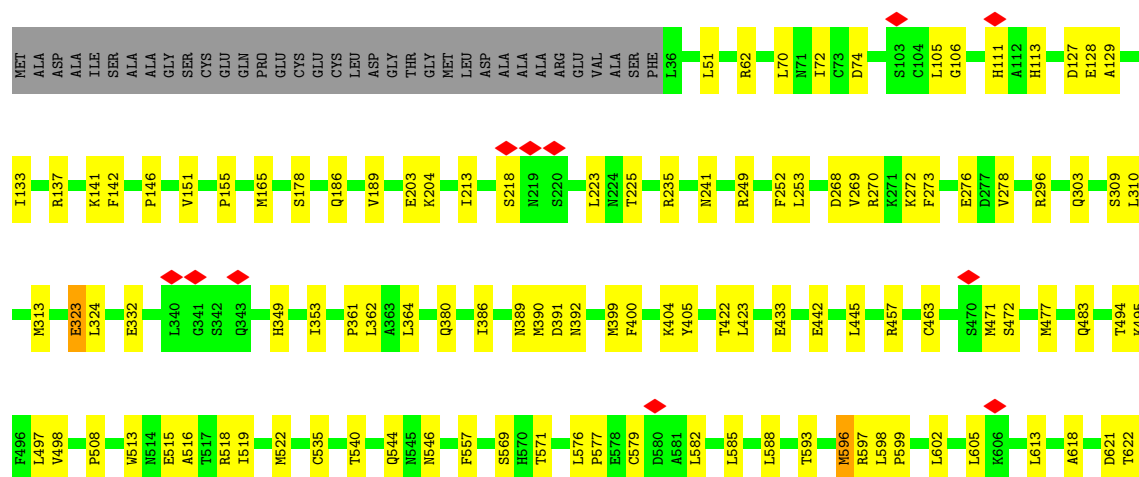


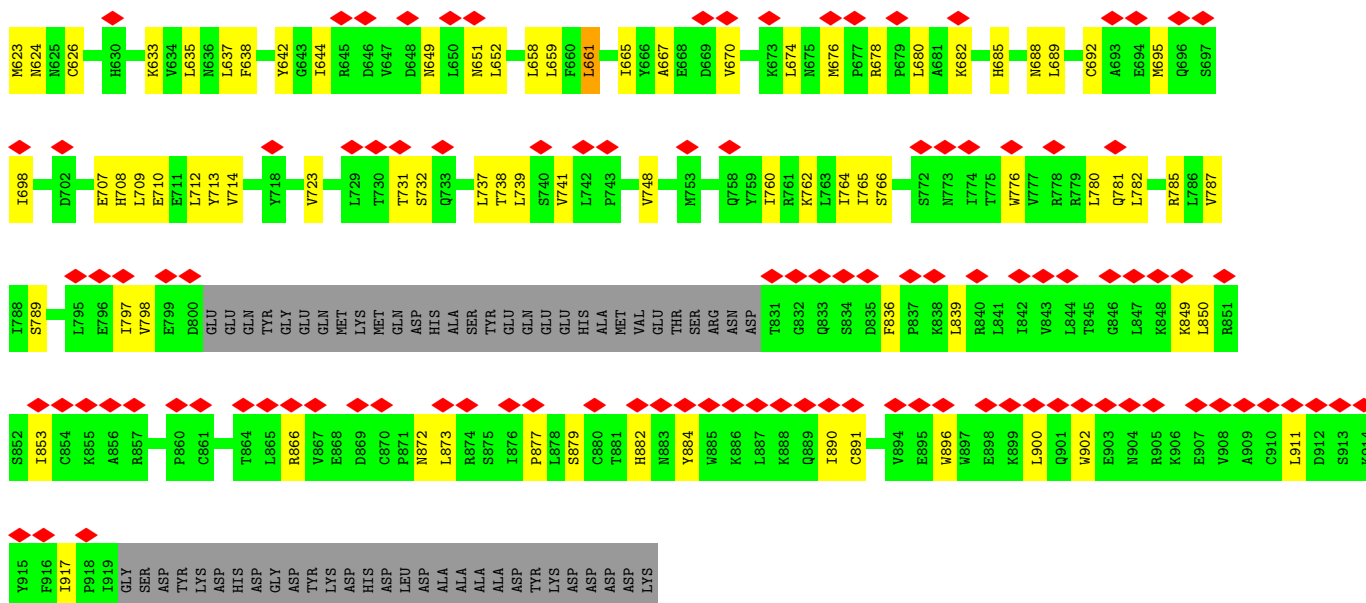
• Molecule 1: NB-ARC domain-containing protein

Chain I:

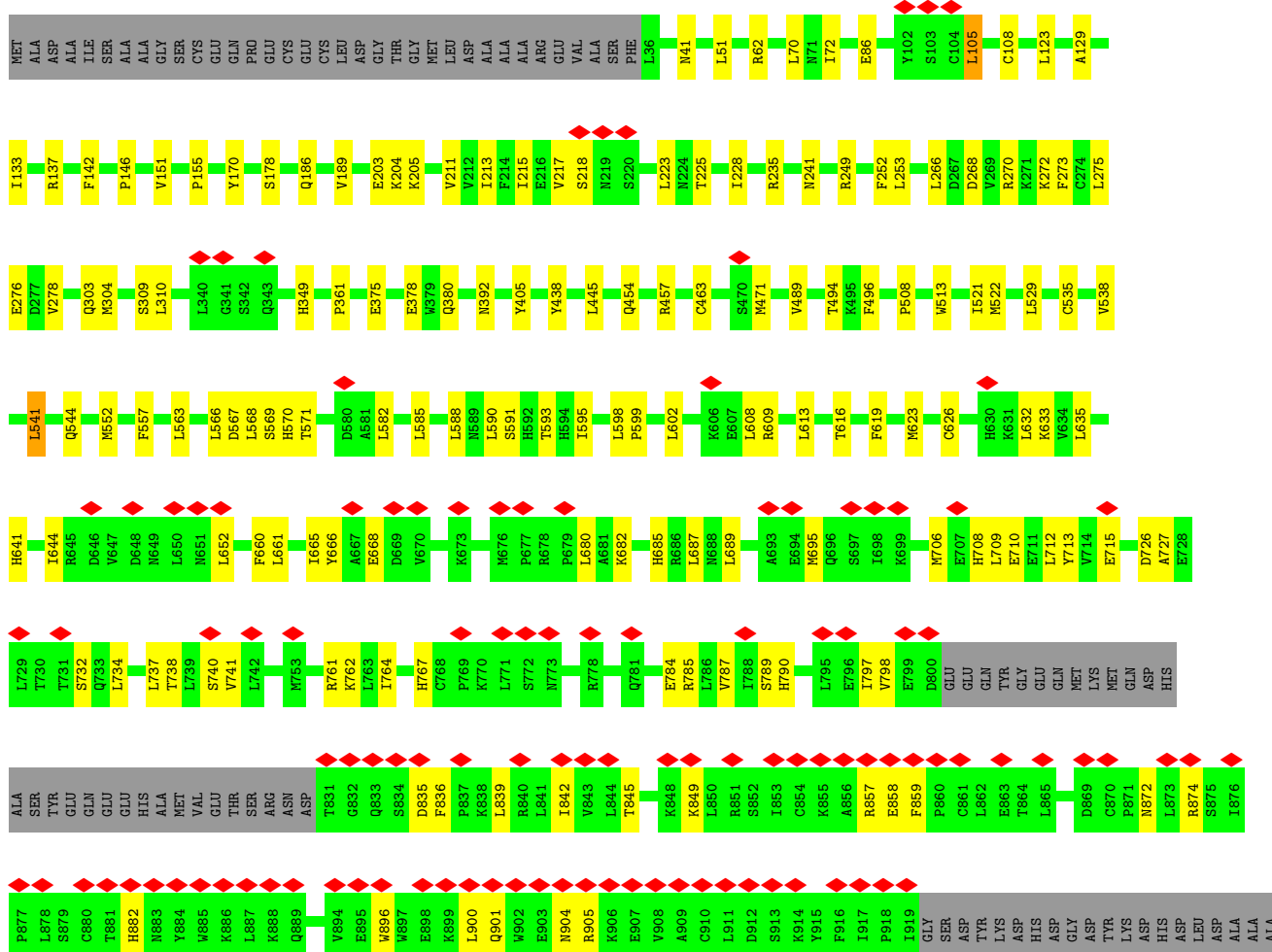
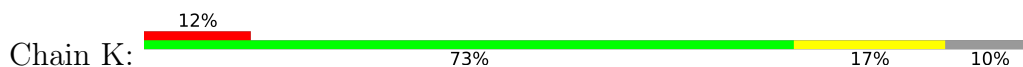



Chain J:







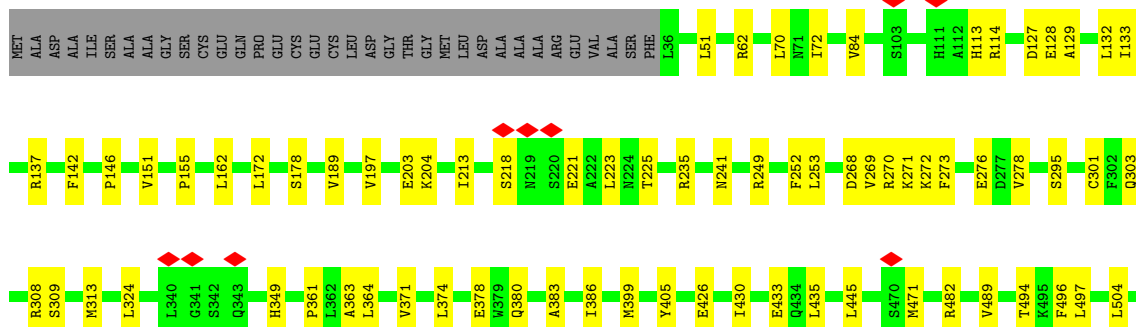
• Molecule 1: NB-ARC domain-containing protein

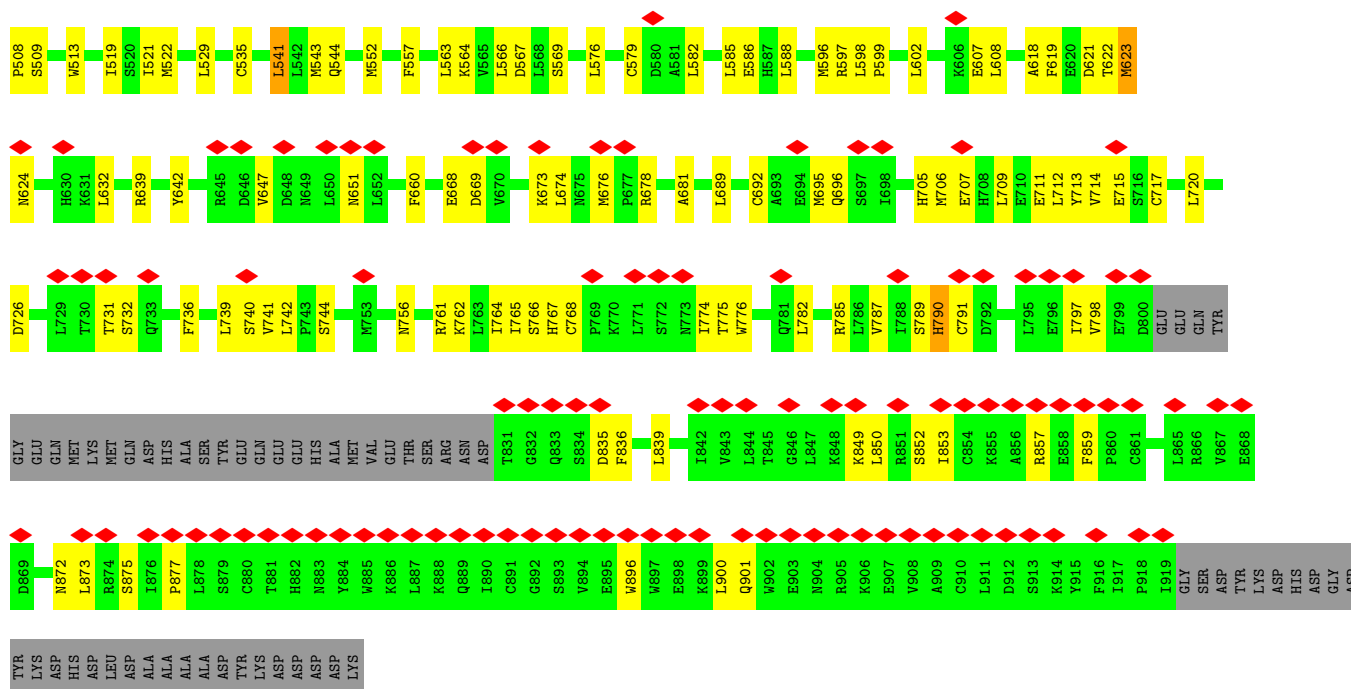


Chain L: 

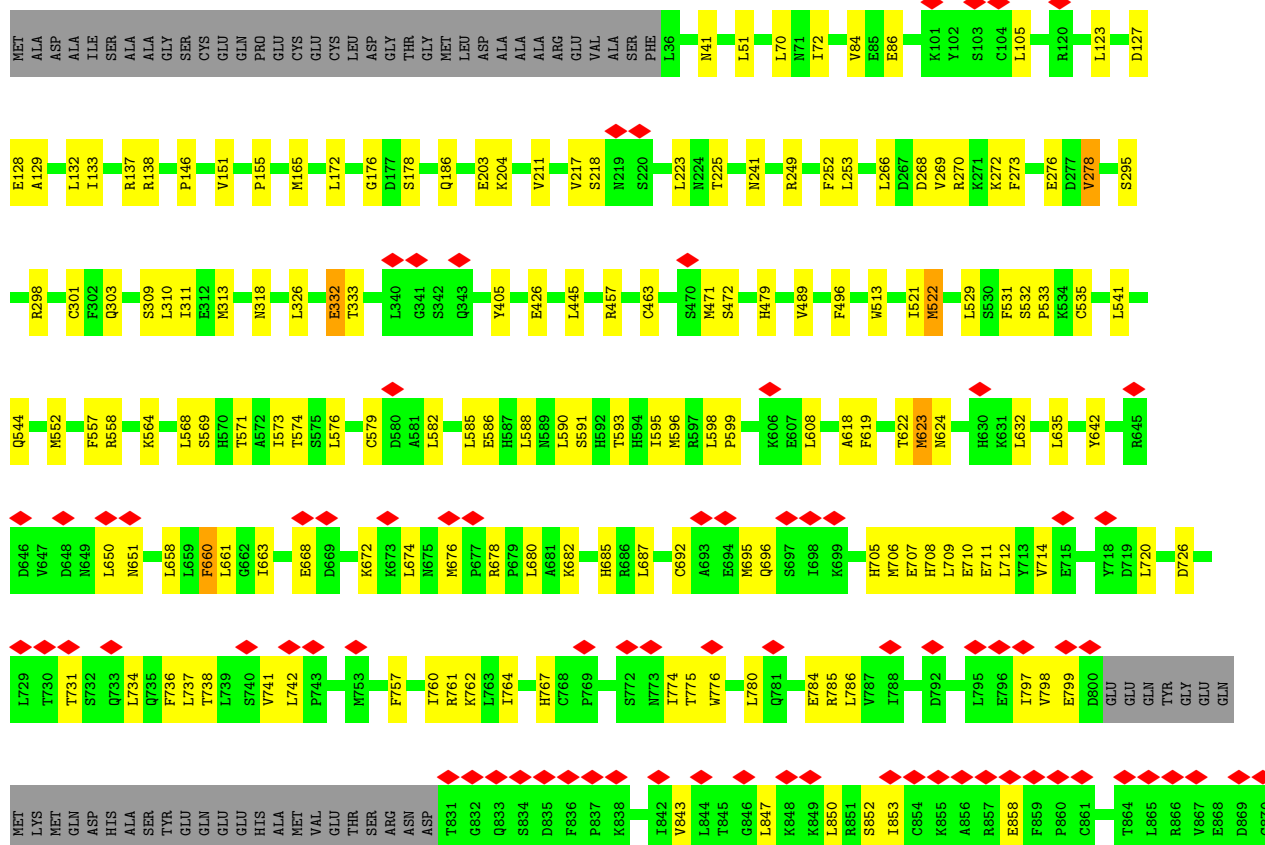


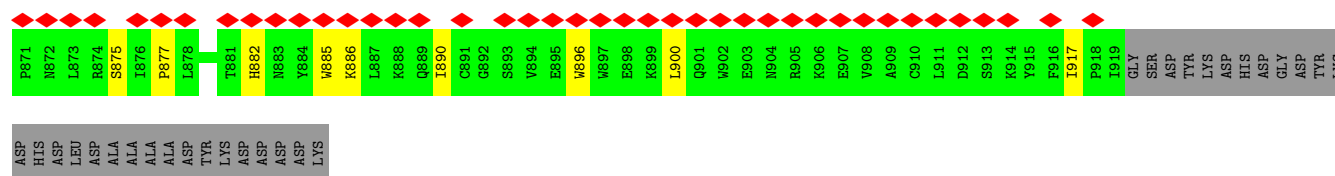
Chain M: 



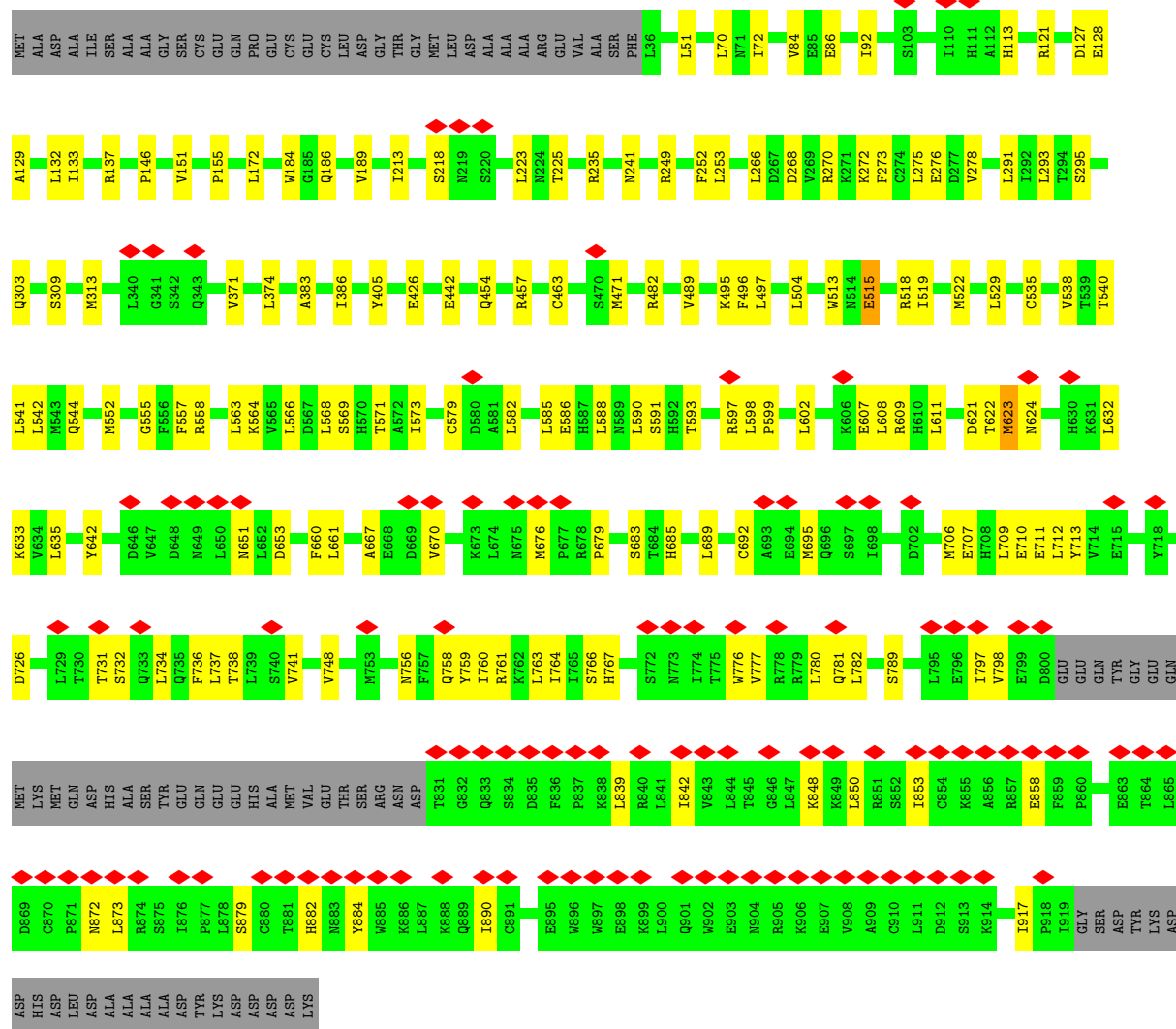


• Molecule 1: NB-ARC domain-containing protein

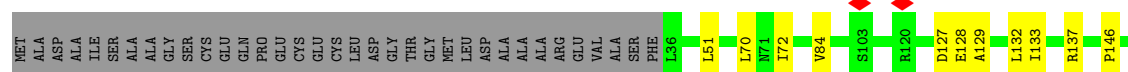
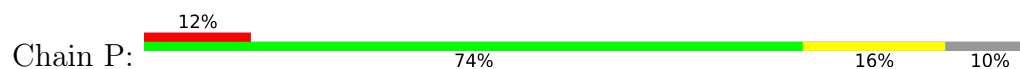


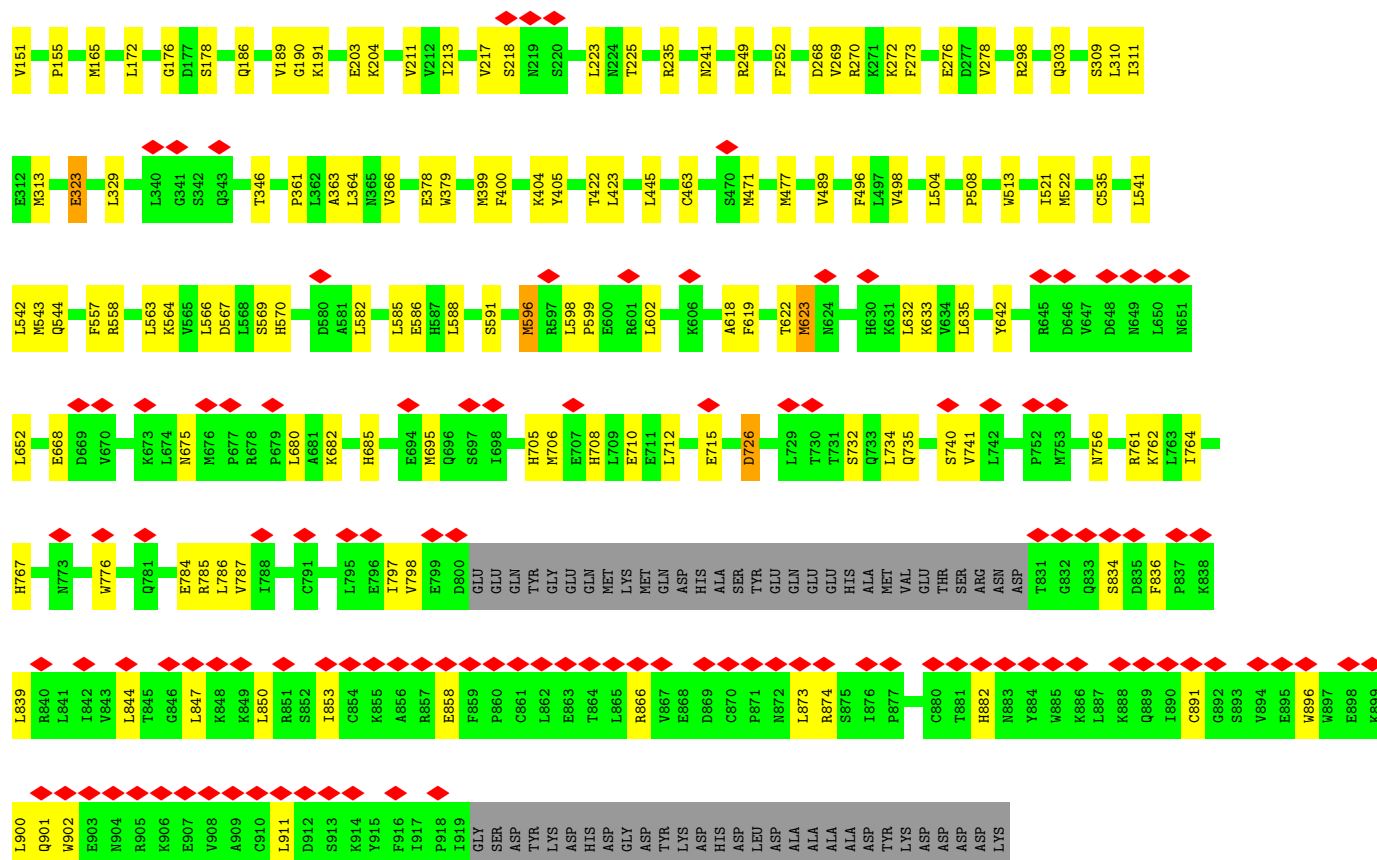


• Molecule 1: NB-ARC domain-containing protein



• Molecule 1: NB-ARC domain-containing protein





4 Experimental information

Property	Value	Source
EM reconstruction method	SINGLE PARTICLE	Depositor
Imposed symmetry	POINT, D8	Depositor
Number of particles used	27667	Depositor
Resolution determination method	FSC 0.143 CUT-OFF	Depositor
CTF correction method	PHASE FLIPPING ONLY	Depositor
Microscope	TFS KRIOS	Depositor
Voltage (kV)	300	Depositor
Electron dose ($e^-/\text{\AA}^2$)	50	Depositor
Minimum defocus (nm)	1300	Depositor
Maximum defocus (nm)	2500	Depositor
Magnification	105000	Depositor
Image detector	GATAN K3 (6k x 4k)	Depositor
Maximum map value	0.077	Depositor
Minimum map value	-0.042	Depositor
Average map value	0.000	Depositor
Map value standard deviation	0.002	Depositor
Recommended contour level	0.009	Depositor
Map size (\AA)	422.912, 422.912, 422.912	wwPDB
Map dimensions	512, 512, 512	wwPDB
Map angles ($^\circ$)	90.0, 90.0, 90.0	wwPDB
Pixel spacing (\AA)	0.826, 0.826, 0.826	Depositor

5 Model quality

5.1 Standard geometry

Bond lengths and bond angles in the following residue types are not validated in this section: ATP

The Z score for a bond length (or angle) is the number of standard deviations the observed value is removed from the expected value. A bond length (or angle) with $|Z| > 5$ is considered an outlier worth inspection. RMSZ is the root-mean-square of all Z scores of the bond lengths (or angles).

Mol	Chain	Bond lengths		Bond angles	
		RMSZ	$\# Z > 5$	RMSZ	$\# Z > 5$
1	A	0.14	0/6949	0.36	0/9401
1	B	0.13	0/6949	0.35	0/9401
1	C	0.12	0/6949	0.34	0/9401
1	D	0.12	0/6949	0.36	0/9401
1	E	0.12	0/6949	0.34	0/9401
1	F	0.12	0/6949	0.35	0/9401
1	G	0.13	0/6949	0.36	0/9401
1	H	0.13	0/6949	0.36	0/9401
1	I	0.14	0/6949	0.35	0/9401
1	J	0.12	0/6949	0.34	0/9401
1	K	0.13	0/6949	0.34	0/9401
1	L	0.16	0/6949	0.38	0/9401
1	M	0.12	0/6949	0.35	0/9401
1	N	0.12	0/6949	0.34	0/9401
1	O	0.12	0/6949	0.34	0/9401
1	P	0.12	0/6949	0.34	0/9401
All	All	0.13	0/111184	0.35	0/150416

There are no bond length outliers.

There are no bond angle outliers.

There are no chirality outliers.

There are no planarity outliers.

5.2 Too-close contacts

In the following table, the Non-H and H(model) columns list the number of non-hydrogen atoms and hydrogen atoms in the chain respectively. The H(added) column lists the number of hydrogen atoms added and optimized by MolProbity. The Clashes column lists the number of clashes within the asymmetric unit, whereas Symm-Clashes lists symmetry-related clashes.

Mol	Chain	Non-H	H(model)	H(added)	Clashes	Symm-Clashes
1	A	6823	0	6954	98	0
1	B	6823	0	6954	89	0
1	C	6823	0	6954	108	0
1	D	6823	0	6954	86	0
1	E	6823	0	6954	94	0
1	F	6823	0	6954	107	0
1	G	6823	0	6954	104	0
1	H	6823	0	6954	105	0
1	I	6823	0	6954	92	0
1	J	6823	0	6954	112	0
1	K	6823	0	6954	93	0
1	L	6823	0	6954	101	0
1	M	6823	0	6954	109	0
1	N	6823	0	6954	98	0
1	O	6823	0	6954	98	0
1	P	6823	0	6954	89	0
2	A	31	0	12	1	0
2	B	31	0	12	1	0
2	C	31	0	12	0	0
2	D	31	0	12	0	0
2	E	31	0	12	1	0
2	F	31	0	12	0	0
2	G	31	0	12	1	0
2	H	31	0	12	1	0
2	I	31	0	12	0	0
2	J	31	0	12	1	0
2	K	31	0	12	0	0
2	L	31	0	12	1	0
2	M	31	0	12	0	0
2	N	31	0	12	0	0
2	O	31	0	12	0	0
2	P	31	0	12	2	0
All	All	109664	0	111456	1531	0

The all-atom clashscore is defined as the number of clashes found per 1000 atoms (including hydrogen atoms). The all-atom clashscore for this structure is 7.

All (1531) close contacts within the same asymmetric unit are listed below, sorted by their clash magnitude.

Atom-1	Atom-2	Interatomic distance (Å)	Clash overlap (Å)
1:J:598:LEU:HD11	1:J:602:LEU:HD12	1.53	0.88
1:L:733:GLN:HA	1:L:759:TYR:HD2	1.39	0.87

Continued on next page...

Continued from previous page...

Atom-1	Atom-2	Interatomic distance (Å)	Clash overlap (Å)
1:G:737:LEU:HD23	1:G:760:ILE:HD11	1.62	0.81
1:N:737:LEU:HD23	1:N:760:ILE:HD11	1.66	0.77
1:K:644:ILE:HD11	1:K:665:ILE:HG12	1.67	0.76
1:L:734:LEU:HB3	1:L:737:LEU:HD21	1.66	0.76
1:H:644:ILE:HD11	1:H:665:ILE:HG12	1.69	0.75
1:L:710:GLU:HA	1:L:733:GLN:O	1.89	0.73
1:N:172:LEU:HD11	1:N:311:ILE:HD11	1.70	0.73
1:B:422:THR:HA	1:B:477:MET:HE1	1.71	0.72
1:A:598:LEU:HD12	1:A:599:PRO:HD2	1.71	0.72
1:C:346:THR:HG21	1:C:376:GLU:HG3	1.71	0.72
1:H:733:GLN:HA	1:H:759:TYR:HD2	1.56	0.71
1:J:324:LEU:HD13	1:J:364:LEU:HD12	1.73	0.71
1:M:741:VAL:H	1:M:767:HIS:HB2	1.56	0.71
1:A:574:THR:HB	1:A:596:MET:HE2	1.73	0.70
1:F:225:THR:HG23	1:F:278:VAL:HG23	1.74	0.70
1:L:668:GLU:HG2	1:L:695:MET:HG3	1.73	0.70
1:A:225:THR:HG23	1:A:278:VAL:HG23	1.74	0.70
1:B:225:THR:HG23	1:B:278:VAL:HG23	1.74	0.70
1:J:692:CYS:HB3	1:J:695:MET:HG3	1.75	0.69
1:K:378:GLU:OE1	1:L:457:ARG:NH1	2.24	0.69
1:E:346:THR:HG21	1:E:376:GLU:HG3	1.75	0.69
1:B:471:MET:HE2	1:B:471:MET:HA	1.74	0.69
1:F:218:SER:HB2	1:F:268:ASP:HB3	1.75	0.69
1:L:737:LEU:HD23	1:L:760:ILE:HD11	1.75	0.69
1:G:225:THR:HG23	1:G:278:VAL:HG23	1.74	0.69
1:B:438:TYR:OH	1:B:544:GLN:NE2	2.26	0.68
1:N:218:SER:HB2	1:N:268:ASP:HB3	1.74	0.68
1:A:598:LEU:HD11	1:A:602:LEU:HD12	1.76	0.68
1:C:558:ARG:NH2	1:L:578:GLU:OE2	2.27	0.68
1:N:574:THR:HB	1:N:596:MET:HE2	1.74	0.68
1:I:529:LEU:HD23	1:I:552:MET:HE3	1.75	0.68
1:C:733:GLN:HA	1:C:759:TYR:HD2	1.59	0.68
1:H:389:ASN:ND2	1:H:391:ASP:OD2	2.27	0.68
1:K:225:THR:HG23	1:K:278:VAL:HG23	1.76	0.68
1:D:471:MET:HE2	1:D:471:MET:HA	1.76	0.68
1:E:378:GLU:OE1	1:F:457:ARG:NH1	2.27	0.67
1:P:471:MET:HA	1:P:471:MET:HE2	1.76	0.67
1:M:471:MET:HA	1:M:471:MET:HE2	1.75	0.67
1:L:362:LEU:HG	1:L:399:MET:HE3	1.75	0.67
1:A:734:LEU:HD12	1:A:737:LEU:HD11	1.77	0.67
1:J:471:MET:HE2	1:J:471:MET:HA	1.77	0.67

Continued on next page...

Continued from previous page...

Atom-1	Atom-2	Interatomic distance (Å)	Clash overlap (Å)
1:G:471:MET:HE2	1:G:471:MET:HA	1.77	0.67
1:F:574:THR:HB	1:F:596:MET:HE2	1.77	0.67
1:L:878:LEU:HA	1:L:882:HIS:HE1	1.59	0.67
1:A:784:GLU:HG2	1:A:785:ARG:HG3	1.78	0.66
1:D:225:THR:HG23	1:D:278:VAL:HG23	1.77	0.66
1:A:882:HIS:HD1	1:A:884:TYR:HH	1.43	0.66
1:J:598:LEU:HD12	1:J:599:PRO:HD2	1.77	0.66
1:C:225:THR:HG23	1:C:278:VAL:HG23	1.77	0.66
1:M:225:THR:HG23	1:M:278:VAL:HG23	1.77	0.66
1:H:757:PHE:HB3	1:H:780:LEU:HD21	1.78	0.66
1:O:748:VAL:HG13	1:O:776:TRP:HE1	1.60	0.66
1:H:644:ILE:HD13	1:H:670:VAL:HG11	1.78	0.65
1:E:225:THR:HG23	1:E:278:VAL:HG23	1.77	0.65
1:G:218:SER:HB2	1:G:268:ASP:HB3	1.79	0.65
1:J:362:LEU:HG	1:J:399:MET:HE3	1.78	0.65
1:K:471:MET:HA	1:K:471:MET:HE2	1.79	0.65
1:A:522:MET:HE3	1:A:544:GLN:HB2	1.79	0.65
1:H:471:MET:HA	1:H:471:MET:HE2	1.78	0.65
1:I:471:MET:HE2	1:I:471:MET:HA	1.79	0.65
1:D:389:ASN:ND2	1:D:391:ASP:OD2	2.28	0.65
1:E:681:ALA:HB1	1:E:705:HIS:HD2	1.60	0.65
1:I:225:THR:HG23	1:I:278:VAL:HG23	1.77	0.65
1:F:471:MET:HA	1:F:471:MET:HE2	1.77	0.65
1:L:225:THR:HG23	1:L:278:VAL:HG23	1.78	0.65
1:N:757:PHE:HB3	1:N:780:LEU:HD21	1.79	0.64
1:J:748:VAL:HG13	1:J:776:TRP:HE1	1.63	0.64
1:A:218:SER:HB2	1:A:268:ASP:HB3	1.80	0.64
1:A:622:THR:HG22	1:A:624:ASN:H	1.62	0.64
1:J:682:LYS:O	1:J:708:HIS:ND1	2.31	0.64
1:K:522:MET:HE3	1:K:544:GLN:HB2	1.79	0.64
1:O:692:CYS:HB3	1:O:695:MET:HG3	1.78	0.64
1:I:378:GLU:OE1	1:J:457:ARG:NH1	2.27	0.64
1:O:225:THR:HG23	1:O:278:VAL:HG23	1.78	0.64
1:G:848:LYS:O	1:G:872:ASN:ND2	2.30	0.64
1:M:218:SER:HB2	1:M:268:ASP:HB3	1.79	0.64
1:O:712:LEU:HB2	1:O:737:LEU:HD12	1.80	0.64
1:A:875:SER:HB3	1:A:901:GLN:HB2	1.80	0.64
1:D:195:LEU:HD12	1:D:265:LEU:HB3	1.79	0.63
1:I:218:SER:HB2	1:I:268:ASP:HB3	1.80	0.63
1:O:598:LEU:HD12	1:O:599:PRO:HD2	1.81	0.63
1:I:622:THR:HG22	1:I:624:ASN:H	1.64	0.63

Continued on next page...

Continued from previous page...

Atom-1	Atom-2	Interatomic distance (Å)	Clash overlap (Å)
1:J:596:MET:HG3	1:J:618:ALA:HB1	1.80	0.63
1:B:218:SER:HB2	1:B:268:ASP:HB3	1.80	0.63
1:N:225:THR:HG23	1:N:278:VAL:HG23	1.81	0.63
1:H:764:ILE:HA	1:H:787:VAL:HB	1.81	0.63
1:O:471:MET:HE2	1:O:471:MET:HA	1.81	0.63
1:F:598:LEU:HD12	1:F:599:PRO:HD2	1.79	0.62
1:B:764:ILE:HA	1:B:787:VAL:HB	1.82	0.62
1:H:225:THR:HG23	1:H:278:VAL:HG23	1.81	0.62
1:O:544:GLN:HG3	1:O:569:SER:HB3	1.81	0.62
1:J:225:THR:HG23	1:J:278:VAL:HG23	1.79	0.62
1:M:221:GLU:HB3	1:M:271:LYS:HE2	1.81	0.62
1:M:363:ALA:HA	1:M:399:MET:HE2	1.81	0.62
1:M:696:GLN:HA	1:M:720:LEU:HA	1.80	0.62
1:H:218:SER:HB2	1:H:268:ASP:HB3	1.81	0.62
1:J:218:SER:HB2	1:J:268:ASP:HB3	1.81	0.62
1:J:422:THR:HA	1:J:477:MET:HE1	1.80	0.62
1:K:223:LEU:HD22	1:K:273:PHE:HB2	1.82	0.62
1:M:623:MET:SD	1:M:642:TYR:OH	2.54	0.62
1:F:692:CYS:HB3	1:F:695:MET:HB2	1.81	0.62
1:F:709:LEU:HD21	1:F:712:LEU:HG	1.82	0.62
1:I:737:LEU:HD23	1:I:760:ILE:HD11	1.81	0.62
1:M:529:LEU:HD23	1:M:552:MET:HE3	1.80	0.62
1:C:329:LEU:O	1:D:308:ARG:NH1	2.33	0.61
1:K:105:LEU:HD12	1:K:108:CYS:HB2	1.82	0.61
1:A:329:LEU:O	1:B:308:ARG:NH1	2.33	0.61
1:F:363:ALA:HA	1:F:399:MET:HE2	1.81	0.61
1:F:544:GLN:NE2	1:F:567:ASP:OD2	2.34	0.61
1:L:454:GLN:OE1	1:L:457:ARG:NH2	2.33	0.61
1:L:733:GLN:HA	1:L:759:TYR:CD2	2.30	0.61
1:I:308:ARG:NH1	1:P:329:LEU:O	2.33	0.61
1:J:353:ILE:HG23	1:J:386:ILE:HD13	1.83	0.61
1:F:522:MET:HE3	1:F:544:GLN:HB2	1.82	0.61
1:G:741:VAL:H	1:G:767:HIS:HB2	1.65	0.61
1:H:737:LEU:HD23	1:H:760:ILE:HD11	1.83	0.60
1:J:849:LYS:HA	1:J:872:ASN:HD22	1.66	0.60
1:P:866:ARG:HA	1:P:891:CYS:HB3	1.82	0.60
1:N:579:CYS:HB2	1:N:582:LEU:HG	1.82	0.60
1:E:741:VAL:H	1:E:767:HIS:HB2	1.66	0.60
1:K:544:GLN:NE2	1:K:567:ASP:OD1	2.34	0.60
1:N:471:MET:SD	1:N:472:SER:N	2.75	0.60
1:H:598:LEU:HD11	1:H:602:LEU:HG	1.82	0.60

Continued on next page...

Continued from previous page...

Atom-1	Atom-2	Interatomic distance (Å)	Clash overlap (Å)
1:I:879:SER:O	1:I:882:HIS:CD2	2.54	0.60
1:M:324:LEU:HD13	1:M:364:LEU:HD12	1.84	0.60
1:N:624:ASN:OD1	1:N:651:ASN:ND2	2.34	0.60
1:P:596:MET:HG3	1:P:618:ALA:HB1	1.84	0.60
1:A:378:GLU:OE1	1:B:457:ARG:NH1	2.33	0.59
1:J:544:GLN:HG3	1:J:569:SER:HB3	1.84	0.59
1:K:797:ILE:HG22	1:K:798:VAL:HG23	1.84	0.59
1:P:844:LEU:HD11	1:P:853:ILE:HD11	1.83	0.59
1:D:582:LEU:HD13	1:D:585:LEU:HD13	1.84	0.59
1:F:593:THR:HG22	1:F:595:ILE:H	1.68	0.59
1:K:598:LEU:HD12	1:K:599:PRO:HD2	1.84	0.59
1:L:329:LEU:O	1:M:308:ARG:NH1	2.35	0.59
1:E:849:LYS:HA	1:E:872:ASN:HD22	1.68	0.59
1:J:74:ASP:OD2	1:J:141:LYS:NZ	2.35	0.59
1:O:622:THR:HG22	1:O:624:ASN:H	1.68	0.59
1:O:890:ILE:O	1:O:917:ILE:N	2.36	0.59
1:E:585:LEU:HD21	1:E:588:LEU:HB2	1.84	0.59
1:I:522:MET:HE3	1:I:544:GLN:HB2	1.84	0.59
1:C:682:LYS:O	1:C:708:HIS:ND1	2.36	0.59
1:E:165:MET:HG2	1:E:313:MET:SD	2.43	0.59
1:J:72:ILE:HD12	1:J:146:PRO:HB3	1.85	0.59
1:N:41:ASN:HD22	1:N:123:LEU:HD21	1.68	0.59
1:N:858:GLU:OE1	1:N:882:HIS:ND1	2.35	0.59
1:F:319:ASP:O	1:F:323:GLU:HG2	2.03	0.58
1:G:72:ILE:HD12	1:G:146:PRO:HB3	1.85	0.58
1:C:319:ASP:O	1:C:323:GLU:HG2	2.04	0.58
1:K:392:ASN:OD1	1:L:454:GLN:NE2	2.37	0.58
1:D:438:TYR:OH	1:D:544:GLN:NE2	2.36	0.58
1:E:189:VAL:HG13	1:E:313:MET:HE3	1.85	0.58
1:G:624:ASN:OD1	1:G:651:ASN:ND2	2.36	0.58
1:C:726:ASP:OD1	1:C:727:ALA:N	2.36	0.58
1:E:72:ILE:HD12	1:E:146:PRO:HB3	1.86	0.58
1:E:471:MET:SD	1:E:472:SER:N	2.75	0.58
1:D:764:ILE:HA	1:D:787:VAL:HB	1.85	0.58
1:G:319:ASP:O	1:G:323:GLU:HG2	2.03	0.58
1:J:392:ASN:OD1	1:K:454:GLN:NE2	2.36	0.58
1:H:585:LEU:HD21	1:H:588:LEU:HB2	1.85	0.58
1:H:875:SER:HB3	1:H:901:GLN:HB2	1.85	0.58
1:A:319:ASP:O	1:A:323:GLU:HG2	2.03	0.58
1:G:709:LEU:HD21	1:G:712:LEU:HG	1.86	0.58
1:D:522:MET:HE3	1:D:544:GLN:HB2	1.84	0.58

Continued on next page...

Continued from previous page...

Atom-1	Atom-2	Interatomic distance (Å)	Clash overlap (Å)
1:F:737:LEU:HD23	1:F:760:ILE:HD11	1.85	0.58
1:E:223:LEU:HD22	1:E:273:PHE:HB2	1.85	0.58
1:J:585:LEU:HD21	1:J:588:LEU:HB2	1.85	0.58
1:L:471:MET:SD	1:L:472:SER:N	2.77	0.58
1:P:72:ILE:HD12	1:P:146:PRO:HB3	1.86	0.58
1:A:853:ILE:HB	1:A:877:PRO:HD3	1.85	0.57
1:G:858:GLU:OE1	1:G:882:HIS:ND1	2.35	0.57
1:H:726:ASP:OD1	1:H:727:ALA:N	2.37	0.57
1:L:624:ASN:OD1	1:L:651:ASN:ND2	2.37	0.57
1:P:218:SER:HB2	1:P:268:ASP:HB3	1.85	0.57
1:D:319:ASP:O	1:D:323:GLU:HG2	2.04	0.57
1:D:569:SER:OG	1:D:570:HIS:ND1	2.34	0.57
1:G:529:LEU:HD23	1:G:552:MET:HE3	1.86	0.57
1:I:797:ILE:HG22	1:I:798:VAL:HG23	1.86	0.57
1:A:741:VAL:H	1:A:767:HIS:HB2	1.68	0.57
1:C:847:LEU:HD13	1:C:850:LEU:HD13	1.86	0.57
1:L:849:LYS:HA	1:L:872:ASN:HD22	1.69	0.57
1:M:717:CYS:O	1:M:744:SER:OG	2.21	0.57
1:A:733:GLN:N	1:A:733:GLN:OE1	2.37	0.57
1:B:593:THR:HG22	1:B:595:ILE:H	1.68	0.57
1:D:74:ASP:OD2	1:D:141:LYS:NZ	2.37	0.57
1:N:72:ILE:HD12	1:N:146:PRO:HB3	1.85	0.57
1:O:568:LEU:HB2	1:O:590:LEU:HD23	1.86	0.57
1:D:598:LEU:HD11	1:D:602:LEU:HG	1.86	0.57
1:G:563:LEU:HD21	1:G:566:LEU:HD13	1.86	0.57
1:G:522:MET:HE3	1:G:544:GLN:HB2	1.85	0.57
1:M:669:ASP:O	1:M:673:LYS:N	2.36	0.57
1:P:797:ILE:HG22	1:P:798:VAL:HG23	1.86	0.57
1:D:529:LEU:HD23	1:D:552:MET:HE3	1.87	0.57
1:I:637:LEU:HB2	1:I:663:ILE:HD12	1.86	0.57
1:F:529:LEU:HD23	1:F:552:MET:HE3	1.86	0.57
1:J:850:LEU:HD23	1:J:873:LEU:HD13	1.86	0.57
1:I:598:LEU:HD11	1:I:602:LEU:HG	1.87	0.57
1:M:598:LEU:HD12	1:M:599:PRO:HD2	1.87	0.57
1:O:529:LEU:HD23	1:O:552:MET:HE3	1.87	0.57
1:C:582:LEU:HD13	1:C:585:LEU:HD13	1.87	0.56
1:H:223:LEU:HD22	1:H:273:PHE:HB2	1.86	0.56
1:K:598:LEU:HD11	1:K:602:LEU:HG	1.86	0.56
1:N:593:THR:HG22	1:N:595:ILE:H	1.70	0.56
1:B:726:ASP:OD1	1:B:727:ALA:N	2.38	0.56
1:D:797:ILE:HG22	1:D:798:VAL:HG23	1.88	0.56

Continued on next page...

Continued from previous page...

Atom-1	Atom-2	Interatomic distance (Å)	Clash overlap (Å)
1:G:726:ASP:OD1	1:G:727:ALA:N	2.37	0.56
1:G:764:ILE:HA	1:G:787:VAL:HB	1.87	0.56
1:H:512:GLU:OE2	1:H:512:GLU:N	2.38	0.56
1:I:590:LEU:HB2	1:I:613:LEU:HD23	1.87	0.56
1:J:597:ARG:HA	1:J:621:ASP:HB2	1.87	0.56
1:K:741:VAL:H	1:K:767:HIS:HB2	1.70	0.56
1:L:519:ILE:HB	1:L:541:LEU:HD12	1.87	0.56
1:O:519:ILE:HB	1:O:541:LEU:HD12	1.86	0.56
1:J:522:MET:HE3	1:J:544:GLN:HB2	1.87	0.56
1:H:590:LEU:HB2	1:H:613:LEU:HD23	1.87	0.56
1:M:522:MET:HE3	1:M:544:GLN:HB2	1.87	0.56
1:G:609:ARG:HG3	1:G:633:LYS:HG3	1.88	0.56
1:O:741:VAL:H	1:O:767:HIS:HB2	1.71	0.56
1:E:598:LEU:HD12	1:E:599:PRO:HD2	1.88	0.56
1:F:764:ILE:HA	1:F:787:VAL:HB	1.86	0.56
1:I:858:GLU:HA	1:I:882:HIS:CE1	2.40	0.56
1:M:598:LEU:HD11	1:M:602:LEU:HG	1.88	0.56
1:H:741:VAL:H	1:H:767:HIS:HB2	1.70	0.56
1:I:597:ARG:HA	1:I:621:ASP:HB2	1.88	0.56
1:B:51:LEU:HD21	1:B:137:ARG:HH22	1.71	0.56
1:G:521:ILE:HG13	1:G:543:MET:HG3	1.88	0.56
1:M:764:ILE:HA	1:M:787:VAL:HB	1.87	0.56
1:C:362:LEU:HG	1:C:399:MET:HE3	1.88	0.55
1:C:471:MET:SD	1:C:472:SER:N	2.79	0.55
1:H:600:GLU:OE2	1:H:601:ARG:NH1	2.31	0.55
1:N:557:PHE:HB3	1:N:582:LEU:HD21	1.88	0.55
1:C:784:GLU:HG2	1:C:785:ARG:HG3	1.88	0.55
1:L:213:ILE:HG12	1:L:235:ARG:HG2	1.89	0.55
1:L:741:VAL:H	1:L:767:HIS:HB2	1.71	0.55
1:N:532:SER:HB3	1:N:558:ARG:HH12	1.72	0.55
1:P:741:VAL:H	1:P:767:HIS:HB2	1.71	0.55
1:A:165:MET:HG2	1:A:313:MET:SD	2.46	0.55
1:A:390:MET:HE2	1:A:483:GLN:HG3	1.87	0.55
1:E:563:LEU:HD21	1:E:566:LEU:HD13	1.89	0.55
1:C:622:THR:HG22	1:C:624:ASN:H	1.72	0.55
1:C:623:MET:SD	1:C:642:TYR:OH	2.64	0.55
1:F:438:TYR:OH	1:F:544:GLN:NE2	2.39	0.55
1:I:764:ILE:HA	1:I:787:VAL:HB	1.88	0.55
1:P:422:THR:HA	1:P:477:MET:HE1	1.88	0.55
1:F:378:GLU:O	1:F:378:GLU:HG2	2.07	0.55
1:M:622:THR:HG22	1:M:624:ASN:H	1.72	0.55

Continued on next page...

Continued from previous page...

Atom-1	Atom-2	Interatomic distance (Å)	Clash overlap (Å)
1:O:777:VAL:HA	1:O:780:LEU:HD12	1.87	0.55
1:O:850:LEU:HD23	1:O:873:LEU:HD13	1.88	0.55
1:B:598:LEU:HD12	1:B:599:PRO:HD2	1.89	0.55
1:E:652:LEU:HB2	1:E:680:LEU:HD11	1.89	0.55
1:K:652:LEU:HB2	1:K:680:LEU:HD21	1.89	0.55
1:M:544:GLN:HG3	1:M:569:SER:HB3	1.89	0.55
1:D:597:ARG:HA	1:D:621:ASP:HB2	1.87	0.55
1:F:51:LEU:HD21	1:F:137:ARG:HH22	1.71	0.55
1:H:726:ASP:O	1:H:756:ASN:ND2	2.40	0.55
1:O:426:GLU:OE1	1:O:482:ARG:NH1	2.37	0.55
1:C:624:ASN:OD1	1:C:651:ASN:ND2	2.37	0.55
1:L:563:LEU:HD21	1:L:566:LEU:HD13	1.89	0.55
1:P:598:LEU:HD12	1:P:599:PRO:HD2	1.89	0.55
1:E:598:LEU:HD11	1:E:602:LEU:HG	1.89	0.54
1:P:834:SER:HB2	1:P:858:GLU:HB2	1.88	0.54
1:D:51:LEU:HD21	1:D:137:ARG:HH22	1.72	0.54
1:I:582:LEU:HD13	1:I:585:LEU:HD13	1.89	0.54
1:N:585:LEU:HD21	1:N:588:LEU:HB2	1.89	0.54
1:N:712:LEU:HB2	1:N:737:LEU:HD13	1.89	0.54
1:G:106:GLY:HA2	1:G:111:HIS:HB2	1.89	0.54
1:I:741:VAL:H	1:I:767:HIS:HB2	1.72	0.54
1:L:706:MET:HB3	1:L:709:LEU:HB2	1.88	0.54
1:M:371:VAL:HB	1:M:374:LEU:HD22	1.88	0.54
1:B:623:MET:SD	1:B:642:TYR:OH	2.59	0.54
1:C:738:THR:HG23	1:C:764:ILE:HB	1.89	0.54
1:C:849:LYS:HA	1:C:872:ASN:HD22	1.72	0.54
1:D:544:GLN:NE2	1:D:567:ASP:OD2	2.40	0.54
1:F:346:THR:HG1	1:F:379:TRP:CD1	2.26	0.54
1:J:623:MET:SD	1:J:626:CYS:HB3	2.48	0.54
1:J:879:SER:O	1:J:884:TYR:OH	2.26	0.54
1:N:622:THR:HG22	1:N:624:ASN:H	1.72	0.54
1:B:622:THR:HG22	1:B:624:ASN:H	1.73	0.54
1:F:622:THR:HG22	1:F:624:ASN:H	1.72	0.54
1:G:873:LEU:HD23	1:G:896:TRP:HE1	1.72	0.54
1:J:797:ILE:HG23	1:J:798:VAL:HG23	1.88	0.54
1:K:454:GLN:OE1	1:K:457:ARG:NH2	2.41	0.54
1:O:442:GLU:OE1	1:O:540:THR:OG1	2.26	0.54
1:F:295:SER:HG	1:F:301:CYS:HG	1.56	0.54
1:D:757:PHE:HB3	1:D:780:LEU:HD21	1.90	0.54
1:O:579:CYS:HB2	1:O:582:LEU:HG	1.89	0.54
1:O:598:LEU:HD11	1:O:602:LEU:HG	1.90	0.54

Continued on next page...

Continued from previous page...

Atom-1	Atom-2	Interatomic distance (Å)	Clash overlap (Å)
1:O:707:GLU:OE1	1:O:731:THR:OG1	2.24	0.54
1:O:797:ILE:HG23	1:O:798:VAL:HG23	1.90	0.54
1:B:757:PHE:HB3	1:B:780:LEU:HD11	1.90	0.54
1:D:590:LEU:HB2	1:D:613:LEU:HD23	1.90	0.54
1:F:392:ASN:OD1	1:G:454:GLN:NE2	2.41	0.54
1:K:668:GLU:HB2	1:K:695:MET:HG3	1.90	0.54
1:M:765:ILE:HG22	1:M:791:CYS:SG	2.48	0.54
1:O:585:LEU:HD21	1:O:588:LEU:HB2	1.89	0.54
1:B:74:ASP:OD2	1:B:141:LYS:NZ	2.41	0.53
1:C:658:LEU:HD21	1:C:661:LEU:HB2	1.90	0.53
1:E:51:LEU:HD21	1:E:137:ARG:HH22	1.73	0.53
1:E:546:ASN:HB2	1:E:571:THR:HG22	1.91	0.53
1:G:155:PRO:HG3	1:H:276:GLU:HG2	1.91	0.53
1:H:568:LEU:HB2	1:H:590:LEU:HD23	1.89	0.53
1:I:624:ASN:OD1	1:I:651:ASN:ND2	2.42	0.53
1:I:848:LYS:O	1:I:872:ASN:ND2	2.31	0.53
1:L:582:LEU:HD13	1:L:585:LEU:HD13	1.90	0.53
1:P:366:VAL:HB	1:P:399:MET:HE3	1.89	0.53
1:P:522:MET:HE3	1:P:544:GLN:HB2	1.91	0.53
1:G:165:MET:HG2	1:G:313:MET:SD	2.48	0.53
1:H:582:LEU:HD13	1:H:585:LEU:HD13	1.90	0.53
1:M:875:SER:HB3	1:M:901:GLN:HB2	1.90	0.53
1:G:597:ARG:HA	1:G:621:ASP:HB2	1.91	0.53
1:A:764:ILE:HA	1:A:787:VAL:HB	1.89	0.53
1:C:213:ILE:HG12	1:C:235:ARG:HG2	1.90	0.53
1:D:726:ASP:OD1	1:D:727:ALA:N	2.41	0.53
1:H:165:MET:HE1	1:H:311:ILE:HG21	1.90	0.53
1:I:72:ILE:HD12	1:I:146:PRO:HB3	1.89	0.53
1:A:74:ASP:OD2	1:A:141:LYS:NZ	2.41	0.53
1:E:637:LEU:HB2	1:E:663:ILE:HD12	1.90	0.53
1:I:858:GLU:OE1	1:I:882:HIS:ND1	2.42	0.53
1:M:766:SER:HA	1:M:789:SER:O	2.08	0.53
1:F:72:ILE:HD12	1:F:146:PRO:HB3	1.89	0.53
1:H:598:LEU:HD12	1:H:599:PRO:HD2	1.89	0.53
1:K:687:LEU:HB2	1:K:712:LEU:HD23	1.90	0.53
1:O:848:LYS:O	1:O:872:ASN:ND2	2.34	0.53
1:A:127:ASP:OD1	1:A:128:GLU:N	2.40	0.53
1:B:585:LEU:HD21	1:B:588:LEU:HB2	1.90	0.53
1:C:218:SER:HB2	1:C:268:ASP:HB3	1.91	0.53
1:I:598:LEU:HD12	1:I:599:PRO:HD2	1.90	0.53
1:K:726:ASP:OD1	1:K:727:ALA:N	2.42	0.53

Continued on next page...

Continued from previous page...

Atom-1	Atom-2	Interatomic distance (Å)	Clash overlap (Å)
1:I:622:THR:HG23	1:I:649:ASN:HD21	1.73	0.53
1:L:757:PHE:HB3	1:L:780:LEU:HD21	1.90	0.53
1:O:51:LEU:HD21	1:O:137:ARG:HH22	1.74	0.53
1:O:609:ARG:HA	1:O:632:LEU:HA	1.91	0.53
1:O:879:SER:O	1:O:884:TYR:OH	2.24	0.53
1:C:781:GLN:HG2	1:C:782:LEU:HD13	1.89	0.53
1:E:764:ILE:HA	1:E:787:VAL:HB	1.91	0.53
1:J:582:LEU:HD13	1:J:585:LEU:HD13	1.90	0.53
1:K:835:ASP:OD2	1:K:857:ARG:NE	2.42	0.53
1:E:707:GLU:OE1	1:E:731:THR:OG1	2.21	0.52
1:F:853:ILE:HB	1:F:877:PRO:HD3	1.91	0.52
1:O:760:ILE:HB	1:O:780:LEU:HD22	1.91	0.52
1:J:764:ILE:HA	1:J:787:VAL:HB	1.90	0.52
1:L:218:SER:HB2	1:L:268:ASP:HB3	1.91	0.52
1:M:585:LEU:HD21	1:M:588:LEU:HB2	1.91	0.52
1:N:596:MET:HG2	1:N:618:ALA:HB1	1.92	0.52
1:A:223:LEU:HD22	1:A:273:PHE:HB2	1.91	0.52
1:B:598:LEU:HD11	1:B:602:LEU:HG	1.92	0.52
1:C:51:LEU:HD21	1:C:137:ARG:HH22	1.74	0.52
1:K:51:LEU:HD21	1:K:137:ARG:HH22	1.74	0.52
1:K:593:THR:HG23	1:K:595:ILE:HG22	1.92	0.52
1:M:272:LYS:HD3	1:M:303:GLN:HB3	1.91	0.52
1:P:675:ASN:ND2	1:P:675:ASN:O	2.40	0.52
1:B:709:LEU:HD21	1:B:712:LEU:HG	1.92	0.52
1:D:497:LEU:HD22	1:D:519:ILE:HG23	1.92	0.52
1:D:593:THR:HG23	1:D:595:ILE:HG22	1.91	0.52
1:E:218:SER:HB2	1:E:268:ASP:HB3	1.90	0.52
1:F:726:ASP:OD2	1:F:756:ASN:ND2	2.43	0.52
1:G:763:LEU:HD11	1:G:780:LEU:HD12	1.91	0.52
1:N:707:GLU:OE1	1:N:731:THR:OG1	2.27	0.52
1:P:223:LEU:HD22	1:P:273:PHE:HB2	1.92	0.52
1:G:51:LEU:HD21	1:G:137:ARG:HH22	1.74	0.52
1:J:106:GLY:HA2	1:J:111:HIS:HB2	1.92	0.52
1:B:709:LEU:O	1:B:732:SER:OG	2.22	0.52
1:E:213:ILE:HG12	1:E:235:ARG:HG2	1.91	0.52
1:K:849:LYS:HA	1:K:872:ASN:HD22	1.74	0.52
1:L:853:ILE:HB	1:L:877:PRO:HD3	1.92	0.52
1:O:454:GLN:OE1	1:O:457:ARG:NH2	2.42	0.52
1:E:51:LEU:HG	1:E:133:ILE:HD12	1.91	0.52
1:G:544:GLN:HG3	1:G:569:SER:HB3	1.92	0.52
1:G:797:ILE:HG22	1:G:798:VAL:HG23	1.92	0.52

Continued on next page...

Continued from previous page...

Atom-1	Atom-2	Interatomic distance (Å)	Clash overlap (Å)
1:H:668:GLU:HG2	1:H:695:MET:SD	2.50	0.52
1:J:902:TRP:HZ3	1:J:911:LEU:HD12	1.75	0.52
1:L:430:ILE:HD11	1:L:435:LEU:HD22	1.92	0.52
1:N:853:ILE:HB	1:N:877:PRO:HD3	1.92	0.52
1:P:363:ALA:HA	1:P:399:MET:CE	2.40	0.52
1:F:836:PHE:HB3	1:F:839:LEU:HB2	1.92	0.52
1:J:513:TRP:HB3	1:J:535:CYS:SG	2.49	0.52
1:M:853:ILE:HB	1:M:877:PRO:HD3	1.92	0.52
1:N:668:GLU:OE2	1:N:672:LYS:NZ	2.36	0.52
1:C:353:ILE:HG23	1:C:386:ILE:HD13	1.92	0.52
1:P:569:SER:OG	1:P:570:HIS:ND1	2.34	0.52
1:A:471:MET:SD	1:A:472:SER:N	2.83	0.52
1:A:882:HIS:HB2	1:A:884:TYR:CZ	2.45	0.52
1:H:189:VAL:HG13	1:H:313:MET:HG2	1.92	0.52
1:P:213:ILE:HG12	1:P:235:ARG:HG2	1.91	0.52
1:O:241:ASN:O	1:O:249:ARG:NH1	2.44	0.51
1:D:189:VAL:HG13	1:D:313:MET:HG2	1.93	0.51
1:M:497:LEU:HD22	1:M:519:ILE:HG23	1.91	0.51
1:O:571:THR:H	1:O:593:THR:HG22	1.76	0.51
1:O:571:THR:HG23	1:O:573:ILE:HG12	1.91	0.51
1:B:542:LEU:HD23	1:B:567:ASP:HB2	1.93	0.51
1:C:546:ASN:HB2	1:C:571:THR:HG22	1.92	0.51
1:D:598:LEU:HD12	1:D:599:PRO:HD2	1.92	0.51
1:J:155:PRO:HG3	1:K:276:GLU:HG2	1.93	0.51
1:K:623:MET:SD	1:K:626:CYS:HB3	2.51	0.51
1:M:709:LEU:HD11	1:M:712:LEU:HD21	1.91	0.51
1:G:890:ILE:O	1:G:917:ILE:N	2.41	0.51
1:I:189:VAL:HG13	1:I:313:MET:HG2	1.93	0.51
1:C:529:LEU:HD23	1:C:552:MET:HE3	1.93	0.51
1:D:875:SER:HB3	1:D:901:GLN:HB2	1.92	0.51
1:E:353:ILE:HG23	1:E:386:ILE:HD13	1.92	0.51
1:N:172:LEU:O	1:N:176:GLY:N	2.35	0.51
1:O:371:VAL:HB	1:O:374:LEU:HD22	1.92	0.51
1:A:890:ILE:O	1:A:917:ILE:N	2.42	0.51
1:C:378:GLU:OE1	1:D:457:ARG:NH1	2.38	0.51
1:C:635:LEU:O	1:C:661:LEU:HA	2.11	0.51
1:C:714:VAL:HG12	1:C:742:LEU:HD21	1.93	0.51
1:D:726:ASP:O	1:D:756:ASN:ND2	2.43	0.51
1:F:707:GLU:OE1	1:F:731:THR:OG1	2.22	0.51
1:G:203:GLU:HG3	1:G:204:LYS:HD2	1.92	0.51
1:L:544:GLN:HE21	1:L:567:ASP:CG	2.19	0.51

Continued on next page...

Continued from previous page...

Atom-1	Atom-2	Interatomic distance (Å)	Clash overlap (Å)
1:L:598:LEU:HD11	1:L:602:LEU:HG	1.91	0.51
1:N:571:THR:HG23	1:N:573:ILE:HG12	1.93	0.51
1:P:563:LEU:HD21	1:P:566:LEU:HD13	1.93	0.51
1:C:871:PRO:O	1:C:899:LYS:NZ	2.38	0.51
1:D:272:LYS:HD3	1:D:303:GLN:HB3	1.93	0.51
1:F:272:LYS:HD3	1:F:303:GLN:HB3	1.93	0.51
1:G:295:SER:OG	1:G:301:CYS:SG	2.69	0.51
1:M:51:LEU:HD21	1:M:137:ARG:HH22	1.75	0.51
1:P:623:MET:SD	1:P:642:TYR:OH	2.61	0.51
1:A:596:MET:HG2	1:A:618:ALA:HB1	1.93	0.51
1:A:760:ILE:HD13	1:A:763:LEU:HD21	1.93	0.51
1:B:272:LYS:HD3	1:B:303:GLN:HB3	1.93	0.51
1:C:241:ASN:O	1:C:249:ARG:NH1	2.44	0.51
1:D:622:THR:HG22	1:D:624:ASN:H	1.74	0.51
1:D:709:LEU:HD21	1:D:712:LEU:HG	1.92	0.51
1:H:563:LEU:HD21	1:H:566:LEU:HD13	1.93	0.51
1:N:51:LEU:HD21	1:N:137:ARG:HH22	1.76	0.51
1:P:712:LEU:HD12	1:P:734:LEU:HD11	1.93	0.51
1:P:764:ILE:HA	1:P:787:VAL:HB	1.91	0.51
1:A:689:LEU:N	1:A:713:TYR:O	2.40	0.51
1:F:624:ASN:OD1	1:F:651:ASN:ND2	2.43	0.51
1:G:598:LEU:HD11	1:G:602:LEU:HG	1.93	0.51
1:H:72:ILE:HD12	1:H:146:PRO:HB3	1.92	0.51
1:I:574:THR:HB	1:I:596:MET:HE3	1.93	0.51
1:I:835:ASP:OD2	1:I:857:ARG:NE	2.43	0.51
1:K:635:LEU:O	1:K:661:LEU:HA	2.11	0.51
1:M:726:ASP:OD2	1:M:726:ASP:N	2.44	0.51
1:N:858:GLU:HA	1:N:882:HIS:CE1	2.46	0.51
1:F:189:VAL:HG13	1:F:313:MET:HG2	1.93	0.51
1:F:741:VAL:H	1:F:767:HIS:HB2	1.75	0.51
1:G:324:LEU:HD13	1:G:364:LEU:HD12	1.92	0.51
1:K:568:LEU:O	1:K:571:THR:OG1	2.23	0.51
1:K:761:ARG:NH1	1:K:784:GLU:OE1	2.44	0.51
1:M:189:VAL:HG13	1:M:313:MET:HG2	1.93	0.51
1:N:650:LEU:HD11	1:N:674:LEU:HD21	1.93	0.51
1:C:155:PRO:HG3	1:D:276:GLU:HG2	1.93	0.50
1:C:165:MET:HG2	1:C:313:MET:SD	2.51	0.50
1:C:266:LEU:HD12	1:C:291:LEU:HD11	1.93	0.50
1:D:51:LEU:HG	1:D:133:ILE:HD12	1.92	0.50
1:E:633:LYS:HD2	1:E:659:LEU:HD13	1.93	0.50
1:E:836:PHE:HB3	1:E:839:LEU:HB2	1.92	0.50

Continued on next page...

Continued from previous page...

Atom-1	Atom-2	Interatomic distance (Å)	Clash overlap (Å)
1:K:41:ASN:HD22	1:K:123:LEU:HD21	1.75	0.50
1:K:272:LYS:HD3	1:K:303:GLN:HB3	1.92	0.50
1:K:582:LEU:HD13	1:K:585:LEU:HD13	1.92	0.50
1:K:585:LEU:HD21	1:K:588:LEU:HB2	1.93	0.50
1:L:51:LEU:HD21	1:L:137:ARG:HH22	1.76	0.50
1:D:266:LEU:HD12	1:D:291:LEU:HD11	1.92	0.50
1:H:623:MET:SD	1:H:623:MET:N	2.84	0.50
1:K:715:GLU:HA	1:K:740:SER:O	2.12	0.50
1:N:692:CYS:HB3	1:N:695:MET:HG3	1.92	0.50
1:F:878:LEU:HA	1:F:882:HIS:HE1	1.77	0.50
1:J:853:ILE:HB	1:J:877:PRO:HD3	1.93	0.50
1:B:858:GLU:HA	1:B:882:HIS:CD2	2.46	0.50
1:C:890:ILE:O	1:C:917:ILE:N	2.43	0.50
1:H:497:LEU:HD22	1:H:519:ILE:HG23	1.93	0.50
1:J:546:ASN:HB2	1:J:571:THR:HG22	1.93	0.50
1:K:608:LEU:HD22	1:K:632:LEU:HD12	1.92	0.50
1:N:890:ILE:O	1:N:917:ILE:N	2.39	0.50
1:F:598:LEU:HD11	1:F:602:LEU:HG	1.94	0.50
1:H:644:ILE:CD1	1:H:670:VAL:HG11	2.42	0.50
1:I:457:ARG:NH1	1:P:378:GLU:OE1	2.39	0.50
1:N:295:SER:OG	1:N:301:CYS:SG	2.70	0.50
1:A:682:LYS:O	1:A:708:HIS:ND1	2.44	0.50
1:B:186:GLN:O	1:B:189:VAL:HG22	2.12	0.50
1:H:620:GLU:HA	1:H:642:TYR:HB2	1.94	0.50
1:L:241:ASN:O	1:L:249:ARG:NH1	2.45	0.50
1:P:902:TRP:HZ3	1:P:911:LEU:HD12	1.77	0.50
1:A:430:ILE:HD11	1:A:435:LEU:HD22	1.94	0.50
1:G:241:ASN:O	1:G:249:ARG:NH1	2.45	0.50
1:G:582:LEU:HD13	1:G:585:LEU:HD13	1.92	0.50
1:I:51:LEU:HD21	1:I:137:ARG:HH22	1.76	0.50
1:I:442:GLU:OE1	1:I:540:THR:OG1	2.30	0.50
1:K:789:SER:HA	1:K:845:THR:O	2.12	0.50
1:L:760:ILE:HB	1:L:780:LEU:HD22	1.92	0.50
1:B:371:VAL:HB	1:B:374:LEU:HD22	1.94	0.50
1:C:665:ILE:HD12	1:C:687:LEU:HD11	1.94	0.50
1:E:127:ASP:OD1	1:E:128:GLU:N	2.45	0.50
1:G:879:SER:O	1:G:884:TYR:OH	2.20	0.50
1:H:624:ASN:OD1	1:H:651:ASN:ND2	2.45	0.50
1:M:203:GLU:HG3	1:M:204:LYS:HD2	1.92	0.50
1:M:213:ILE:HG12	1:M:235:ARG:HG2	1.93	0.50
1:M:295:SER:OG	1:M:301:CYS:SG	2.70	0.50

Continued on next page...

Continued from previous page...

Atom-1	Atom-2	Interatomic distance (Å)	Clash overlap (Å)
1:P:203:GLU:HG3	1:P:204:LYS:HD2	1.94	0.50
1:D:72:ILE:HD12	1:D:146:PRO:HB3	1.94	0.50
1:E:390:MET:HE2	1:E:483:GLN:HG3	1.92	0.50
1:G:622:THR:HG22	1:G:624:ASN:H	1.77	0.50
1:K:72:ILE:HD12	1:K:146:PRO:HB3	1.93	0.50
1:O:72:ILE:HD12	1:O:146:PRO:HB3	1.93	0.50
1:C:758:GLN:HG3	1:C:759:TYR:CD1	2.47	0.49
1:D:174:GLU:OE2	1:D:205:LYS:NZ	2.43	0.49
1:E:557:PHE:HB3	1:E:582:LEU:HD21	1.94	0.49
1:O:218:SER:HB2	1:O:268:ASP:HB3	1.93	0.49
1:A:51:LEU:HG	1:A:133:ILE:HD12	1.94	0.49
1:A:241:ASN:O	1:A:249:ARG:NH1	2.44	0.49
1:B:513:TRP:HB3	1:B:535:CYS:SG	2.52	0.49
1:B:853:ILE:HB	1:B:877:PRO:HD3	1.92	0.49
1:C:295:SER:HG	1:C:301:CYS:HG	1.57	0.49
1:E:84:VAL:HG22	1:E:132:LEU:HD13	1.94	0.49
1:E:241:ASN:O	1:E:249:ARG:NH1	2.45	0.49
1:E:538:VAL:HG11	1:E:541:LEU:HD23	1.94	0.49
1:I:497:LEU:HD22	1:I:519:ILE:HG23	1.93	0.49
1:I:738:THR:HG23	1:I:764:ILE:HB	1.93	0.49
1:K:241:ASN:O	1:K:249:ARG:NH1	2.46	0.49
1:C:127:ASP:OD1	1:C:128:GLU:N	2.45	0.49
1:E:155:PRO:HG3	1:F:276:GLU:HG2	1.94	0.49
1:G:623:MET:SD	1:G:623:MET:N	2.85	0.49
1:H:349:HIS:CE1	1:H:380:GLN:HG2	2.47	0.49
1:B:726:ASP:O	1:B:756:ASN:ND2	2.45	0.49
1:E:329:LEU:O	1:F:308:ARG:NH1	2.45	0.49
1:G:389:ASN:ND2	1:G:391:ASP:OD1	2.43	0.49
1:H:51:LEU:HG	1:H:133:ILE:HD12	1.93	0.49
1:H:390:MET:HE3	1:H:483:GLN:HG3	1.94	0.49
1:K:203:GLU:HG3	1:K:204:LYS:HD2	1.94	0.49
1:F:241:ASN:O	1:F:249:ARG:NH1	2.46	0.49
1:F:519:ILE:HB	1:F:541:LEU:HD12	1.94	0.49
1:F:590:LEU:HB2	1:F:613:LEU:HD23	1.94	0.49
1:J:349:HIS:CE1	1:J:380:GLN:HG2	2.47	0.49
1:K:836:PHE:HB3	1:K:839:LEU:HB2	1.94	0.49
1:M:72:ILE:HD12	1:M:146:PRO:HB3	1.95	0.49
1:P:557:PHE:HB3	1:P:582:LEU:HD21	1.94	0.49
1:A:850:LEU:HD23	1:A:873:LEU:HD13	1.93	0.49
1:B:72:ILE:HD12	1:B:146:PRO:HB3	1.95	0.49
1:F:689:LEU:HB3	1:F:692:CYS:SG	2.53	0.49

Continued on next page...

Continued from previous page...

Atom-1	Atom-2	Interatomic distance (Å)	Clash overlap (Å)
1:H:781:GLN:HG2	1:H:782:LEU:HD13	1.94	0.49
1:I:241:ASN:O	1:I:249:ARG:NH1	2.45	0.49
1:J:390:MET:HE2	1:J:483:GLN:HG3	1.94	0.49
1:M:241:ASN:O	1:M:249:ARG:NH1	2.46	0.49
1:N:598:LEU:HD12	1:N:599:PRO:HD2	1.93	0.49
1:A:712:LEU:HB2	1:A:737:LEU:HD12	1.95	0.49
1:E:622:THR:HA	1:E:642:TYR:CZ	2.46	0.49
1:J:213:ILE:HG12	1:J:235:ARG:HG2	1.95	0.49
1:O:557:PHE:HB3	1:O:582:LEU:HD21	1.94	0.49
1:O:608:LEU:HD21	1:O:611:LEU:HB2	1.95	0.49
1:P:241:ASN:O	1:P:249:ARG:NH1	2.46	0.49
1:H:51:LEU:HD21	1:H:137:ARG:HH22	1.77	0.49
1:J:890:ILE:O	1:J:917:ILE:N	2.36	0.49
1:M:852:SER:OG	1:M:875:SER:OG	2.20	0.49
1:N:155:PRO:HG3	1:O:276:GLU:HG2	1.95	0.49
1:N:544:GLN:HG3	1:N:569:SER:HB3	1.95	0.49
1:P:836:PHE:HB3	1:P:839:LEU:HB2	1.93	0.49
1:C:707:GLU:OE1	1:C:731:THR:OG1	2.24	0.49
1:G:685:HIS:O	1:G:710:GLU:N	2.41	0.49
1:H:203:GLU:HG3	1:H:204:LYS:HD2	1.94	0.49
1:M:850:LEU:HD23	1:M:873:LEU:HD13	1.95	0.49
1:N:223:LEU:HD22	1:N:273:PHE:HB2	1.94	0.49
1:O:518:ARG:HD3	1:O:540:THR:HB	1.95	0.49
1:B:127:ASP:OD1	1:B:128:GLU:N	2.44	0.49
1:C:882:HIS:HB2	1:C:884:TYR:CZ	2.48	0.49
1:E:593:THR:HB	1:E:595:ILE:HG22	1.95	0.49
1:F:419:LEU:HD22	1:F:489:VAL:HG23	1.95	0.49
1:F:569:SER:OG	1:F:570:HIS:ND1	2.40	0.49
1:K:186:GLN:O	1:K:189:VAL:HG22	2.13	0.49
1:M:84:VAL:HG22	1:M:132:LEU:HD13	1.95	0.49
1:M:489:VAL:HG11	1:M:496:PHE:HB2	1.95	0.49
1:O:522:MET:HE3	1:O:544:GLN:HB2	1.94	0.49
1:E:36:LEU:HD22	1:E:115:ARG:HH21	1.78	0.48
1:G:775:THR:OG1	1:G:799:GLU:OE1	2.28	0.48
1:H:747:SER:OG	1:H:773:ASN:ND2	2.32	0.48
1:I:203:GLU:HG3	1:I:204:LYS:HD2	1.95	0.48
1:M:223:LEU:HD22	1:M:273:PHE:HB2	1.94	0.48
1:M:597:ARG:HA	1:M:621:ASP:HB2	1.94	0.48
1:P:191:LYS:N	2:P:1001:ATP:O1B	2.42	0.48
1:D:213:ILE:HG12	1:D:235:ARG:HG2	1.94	0.48
1:D:295:SER:HG	1:D:301:CYS:HG	1.60	0.48

Continued on next page...

Continued from previous page...

Atom-1	Atom-2	Interatomic distance (Å)	Clash overlap (Å)
1:E:332:GLU:HG2	1:E:333:THR:N	2.28	0.48
1:G:411:THR:OG1	1:G:414:GLN:OE1	2.26	0.48
1:H:784:GLU:HG3	1:H:785:ARG:HG3	1.94	0.48
1:J:241:ASN:O	1:J:249:ARG:NH1	2.46	0.48
1:M:726:ASP:OD2	1:M:756:ASN:ND2	2.46	0.48
1:C:70:LEU:HD23	1:D:252:PHE:CE1	2.48	0.48
1:C:438:TYR:OH	1:C:544:GLN:NE2	2.47	0.48
1:D:127:ASP:OD1	1:D:128:GLU:N	2.47	0.48
1:F:213:ILE:HG12	1:F:235:ARG:HG2	1.94	0.48
1:F:668:GLU:HG2	1:F:695:MET:SD	2.54	0.48
1:K:563:LEU:HD21	1:K:566:LEU:HD13	1.94	0.48
1:M:668:GLU:HG2	1:M:695:MET:SD	2.53	0.48
1:O:623:MET:SD	1:O:642:TYR:OH	2.56	0.48
1:A:51:LEU:HD21	1:A:137:ARG:HH22	1.78	0.48
1:B:866:ARG:HA	1:B:891:CYS:HB3	1.95	0.48
1:D:241:ASN:O	1:D:249:ARG:NH1	2.46	0.48
1:D:896:TRP:CZ2	1:D:900:LEU:HD11	2.48	0.48
1:F:363:ALA:HA	1:F:399:MET:CE	2.43	0.48
1:G:223:LEU:HD22	1:G:273:PHE:HB2	1.95	0.48
1:I:709:LEU:HD21	1:I:712:LEU:HG	1.93	0.48
1:K:896:TRP:CZ2	1:K:900:LEU:HD11	2.48	0.48
1:N:479:HIS:HD1	1:N:479:HIS:C	2.21	0.48
1:B:241:ASN:O	1:B:249:ARG:NH1	2.46	0.48
1:J:674:LEU:HD22	1:J:678:ARG:HH22	1.78	0.48
1:J:882:HIS:HB2	1:J:884:TYR:CZ	2.49	0.48
1:K:682:LYS:O	1:K:708:HIS:ND1	2.47	0.48
1:P:225:THR:HG22	1:P:278:VAL:HG23	1.94	0.48
1:P:310:LEU:O	1:P:311:ILE:HD13	2.14	0.48
1:P:632:LEU:HD21	1:P:635:LEU:HB2	1.95	0.48
1:A:203:GLU:HG3	1:A:204:LYS:HD2	1.96	0.48
1:F:709:LEU:O	1:F:732:SER:OG	2.28	0.48
1:G:127:ASP:OD1	1:G:128:GLU:N	2.45	0.48
1:G:295:SER:HG	1:G:301:CYS:HG	1.57	0.48
1:N:513:TRP:HB3	1:N:535:CYS:SG	2.54	0.48
1:N:705:HIS:CD2	1:N:705:HIS:H	2.31	0.48
1:A:38:LEU:HD11	1:A:118:ILE:HG22	1.94	0.48
1:F:582:LEU:HD13	1:F:585:LEU:HD13	1.95	0.48
1:H:172:LEU:HD12	1:H:311:ILE:HD11	1.95	0.48
1:I:332:GLU:HG2	1:I:333:THR:N	2.28	0.48
1:J:624:ASN:OD1	1:J:651:ASN:ND2	2.38	0.48
1:P:834:SER:OG	1:P:858:GLU:O	2.30	0.48

Continued on next page...

Continued from previous page...

Atom-1	Atom-2	Interatomic distance (Å)	Clash overlap (Å)
1:C:861:CYS:HA	1:C:886:LYS:HD2	1.96	0.48
1:F:203:GLU:HG3	1:F:204:LYS:HD2	1.95	0.48
1:G:378:GLU:OE2	1:H:457:ARG:NH1	2.33	0.48
1:G:508:PRO:HG2	1:G:513:TRP:HE1	1.79	0.48
1:H:103:SER:HA	1:H:111:HIS:CD2	2.49	0.48
1:H:709:LEU:HD21	1:H:712:LEU:HG	1.96	0.48
1:L:218:SER:OG	1:L:268:ASP:OD2	2.31	0.48
1:M:849:LYS:HA	1:M:872:ASN:HD22	1.79	0.48
1:A:70:LEU:HD23	1:B:252:PHE:CE1	2.49	0.48
1:A:557:PHE:HB3	1:A:582:LEU:HD21	1.95	0.48
1:B:419:LEU:HD22	1:B:489:VAL:HG23	1.95	0.48
1:D:538:VAL:HG11	1:D:541:LEU:HD23	1.96	0.48
1:E:866:ARG:HA	1:E:891:CYS:HB3	1.95	0.48
1:G:51:LEU:HG	1:G:133:ILE:HD12	1.96	0.48
1:I:272:LYS:HD3	1:I:303:GLN:HB3	1.96	0.48
1:K:712:LEU:HB2	1:K:737:LEU:HD12	1.95	0.48
1:L:585:LEU:HD21	1:L:588:LEU:HB2	1.94	0.48
1:M:835:ASP:OD2	1:M:857:ARG:NE	2.46	0.48
1:N:885:TRP:CD1	1:N:886:LYS:HG3	2.49	0.48
1:D:668:GLU:HG2	1:D:695:MET:SD	2.54	0.48
1:E:878:LEU:HA	1:E:882:HIS:HE1	1.78	0.48
1:H:272:LYS:HD3	1:H:303:GLN:HB3	1.96	0.48
1:M:715:GLU:HA	1:M:740:SER:O	2.13	0.48
1:O:84:VAL:HG22	1:O:132:LEU:HD13	1.96	0.48
1:A:563:LEU:HD21	1:A:566:LEU:HD13	1.95	0.47
1:D:218:SER:HB2	1:D:268:ASP:HB3	1.96	0.47
1:D:885:TRP:CE2	1:D:886:LYS:HG3	2.49	0.47
1:E:513:TRP:HB3	1:E:535:CYS:SG	2.53	0.47
1:I:676:MET:SD	1:I:676:MET:N	2.87	0.47
1:K:41:ASN:ND2	1:K:123:LEU:HD21	2.29	0.47
1:O:172:LEU:HD21	1:O:309:SER:HB3	1.96	0.47
1:A:776:TRP:CD1	1:A:776:TRP:H	2.33	0.47
1:C:51:LEU:HG	1:C:133:ILE:HD12	1.96	0.47
1:C:563:LEU:HD21	1:C:566:LEU:HD13	1.96	0.47
1:G:522:MET:SD	1:G:542:LEU:HD23	2.55	0.47
1:H:241:ASN:O	1:H:249:ARG:NH1	2.47	0.47
1:H:430:ILE:HD11	1:H:435:LEU:HD22	1.95	0.47
1:N:41:ASN:ND2	1:N:123:LEU:HD21	2.29	0.47
1:N:241:ASN:O	1:N:249:ARG:NH1	2.47	0.47
1:P:513:TRP:HB3	1:P:535:CYS:SG	2.54	0.47
1:C:189:VAL:HA	1:C:361:PRO:HD2	1.96	0.47

Continued on next page...

Continued from previous page...

Atom-1	Atom-2	Interatomic distance (Å)	Clash overlap (Å)
1:E:672:LYS:HE3	1:E:675:ASN:HD22	1.78	0.47
1:F:623:MET:SD	1:F:642:TYR:OH	2.59	0.47
1:F:706:MET:HB3	1:F:709:LEU:HB2	1.96	0.47
1:G:190:GLY:HA2	2:G:1001:ATP:O2A	2.14	0.47
1:I:223:LEU:HD22	1:I:273:PHE:HB2	1.96	0.47
1:J:712:LEU:HB2	1:J:737:LEU:HD12	1.95	0.47
1:L:715:GLU:HA	1:L:740:SER:O	2.15	0.47
1:M:513:TRP:HB3	1:M:535:CYS:SG	2.54	0.47
1:O:624:ASN:OD1	1:O:651:ASN:ND2	2.46	0.47
1:B:836:PHE:HB3	1:B:839:LEU:HB2	1.95	0.47
1:E:853:ILE:HB	1:E:877:PRO:HD3	1.95	0.47
1:G:270:ARG:HD3	1:G:405:TYR:CE2	2.50	0.47
1:H:866:ARG:HG3	1:H:891:CYS:HB2	1.96	0.47
1:J:442:GLU:OE1	1:J:540:THR:OG1	2.32	0.47
1:J:508:PRO:HG2	1:J:513:TRP:HE1	1.79	0.47
1:P:190:GLY:HA2	2:P:1001:ATP:O2A	2.14	0.47
1:C:434:GLN:HG2	1:C:438:TYR:CE2	2.48	0.47
1:C:733:GLN:HA	1:C:759:TYR:CD2	2.46	0.47
1:E:70:LEU:HD23	1:F:252:PHE:CE1	2.49	0.47
1:H:634:VAL:HG13	1:H:660:PHE:HD1	1.79	0.47
1:J:760:ILE:HG21	1:J:780:LEU:HD13	1.97	0.47
1:J:797:ILE:HG22	1:J:853:ILE:O	2.14	0.47
1:K:213:ILE:HG12	1:K:235:ARG:HG2	1.96	0.47
1:L:189:VAL:HA	1:L:361:PRO:HD2	1.96	0.47
1:A:632:LEU:HD21	1:A:635:LEU:HB2	1.97	0.47
1:C:332:GLU:HG2	1:C:333:THR:N	2.28	0.47
1:D:714:VAL:HG12	1:D:742:LEU:HD21	1.97	0.47
1:M:709:LEU:HD21	1:M:712:LEU:HG	1.97	0.47
1:N:696:GLN:HA	1:N:720:LEU:HA	1.96	0.47
1:A:797:ILE:HG22	1:A:798:VAL:HG23	1.96	0.47
1:B:203:GLU:HG3	1:B:204:LYS:HD2	1.96	0.47
1:E:205:LYS:HB3	1:E:205:LYS:HE3	1.62	0.47
1:E:579:CYS:HB2	1:E:582:LEU:HG	1.96	0.47
1:G:554:TYR:HA	1:G:577:PRO:HB3	1.96	0.47
1:G:558:ARG:HD3	1:P:558:ARG:HH21	1.80	0.47
1:H:400:PHE:O	1:H:404:LYS:HB2	2.15	0.47
1:H:765:ILE:HG22	1:H:791:CYS:SG	2.55	0.47
1:I:896:TRP:CZ2	1:I:900:LEU:HD11	2.50	0.47
1:L:332:GLU:HG2	1:L:333:THR:N	2.28	0.47
1:L:689:LEU:HB3	1:L:692:CYS:SG	2.55	0.47
1:M:709:LEU:O	1:M:732:SER:OG	2.32	0.47

Continued on next page...

Continued from previous page...

Atom-1	Atom-2	Interatomic distance (Å)	Clash overlap (Å)
1:N:564:LYS:NZ	1:N:586:GLU:OE2	2.46	0.47
1:N:623:MET:SD	1:N:642:TYR:OH	2.58	0.47
1:A:270:ARG:HD3	1:A:405:TYR:CE2	2.50	0.47
1:C:203:GLU:HG3	1:C:204:LYS:HD2	1.96	0.47
1:G:513:TRP:HB3	1:G:535:CYS:SG	2.54	0.47
1:I:585:LEU:HD21	1:I:588:LEU:HB2	1.97	0.47
1:J:51:LEU:HG	1:J:133:ILE:HD12	1.97	0.47
1:J:866:ARG:HG3	1:J:891:CYS:HB3	1.96	0.47
1:M:544:GLN:NE2	1:M:567:ASP:OD2	2.48	0.47
1:N:332:GLU:HG2	1:N:333:THR:N	2.29	0.47
1:O:127:ASP:OD1	1:O:128:GLU:N	2.47	0.47
1:P:51:LEU:HD21	1:P:137:ARG:HH22	1.79	0.47
1:P:582:LEU:HD13	1:P:585:LEU:HD13	1.97	0.47
1:E:738:THR:HG23	1:E:764:ILE:HB	1.96	0.47
1:G:596:MET:HG3	1:G:618:ALA:HB1	1.96	0.47
1:G:652:LEU:HB2	1:G:680:LEU:HD11	1.96	0.47
1:I:858:GLU:HA	1:I:882:HIS:ND1	2.30	0.47
1:J:689:LEU:HB2	1:J:714:VAL:HA	1.96	0.47
1:M:776:TRP:H	1:M:776:TRP:CD1	2.33	0.47
1:N:217:VAL:HG21	1:N:266:LEU:HG	1.96	0.47
1:N:676:MET:SD	1:N:676:MET:N	2.88	0.47
1:P:272:LYS:HD3	1:P:303:GLN:HB3	1.97	0.47
1:A:541:LEU:HD12	1:A:543:MET:SD	2.55	0.47
1:D:689:LEU:HB3	1:D:692:CYS:SG	2.55	0.47
1:E:272:LYS:HD3	1:E:303:GLN:HB3	1.97	0.47
1:J:836:PHE:HB3	1:J:839:LEU:HB2	1.97	0.47
1:L:557:PHE:HB3	1:L:582:LEU:HD21	1.97	0.47
1:L:598:LEU:HD12	1:L:599:PRO:HD2	1.97	0.47
1:M:349:HIS:NE2	1:M:380:GLN:HG2	2.30	0.47
1:N:270:ARG:HD3	1:N:405:TYR:CE2	2.50	0.47
1:O:563:LEU:HD21	1:O:566:LEU:HD13	1.96	0.47
1:A:871:PRO:O	1:A:899:LYS:NZ	2.43	0.46
1:B:213:ILE:HG12	1:B:235:ARG:HG2	1.97	0.46
1:C:84:VAL:HG22	1:C:132:LEU:HD13	1.97	0.46
1:F:513:TRP:HB3	1:F:535:CYS:SG	2.55	0.46
1:G:789:SER:HA	1:G:845:THR:O	2.15	0.46
1:I:882:HIS:HD2	1:I:884:TYR:OH	1.97	0.46
1:J:223:LEU:HD22	1:J:273:PHE:HB2	1.96	0.46
1:K:170:TYR:CE1	1:K:205:LYS:HE2	2.49	0.46
1:M:705:HIS:NE2	1:M:706:MET:HE3	2.30	0.46
1:A:190:GLY:HA2	2:A:1001:ATP:O2A	2.14	0.46

Continued on next page...

Continued from previous page...

Atom-1	Atom-2	Interatomic distance (Å)	Clash overlap (Å)
1:A:272:LYS:HD3	1:A:303:GLN:HB3	1.96	0.46
1:C:400:PHE:O	1:C:404:LYS:HB2	2.14	0.46
1:D:608:LEU:HD22	1:D:632:LEU:HD12	1.98	0.46
1:G:598:LEU:HD12	1:G:599:PRO:HD2	1.96	0.46
1:H:127:ASP:OD1	1:H:128:GLU:N	2.47	0.46
1:J:518:ARG:HD3	1:J:540:THR:HB	1.97	0.46
1:L:521:ILE:HG13	1:L:543:MET:HG3	1.97	0.46
1:L:712:LEU:HB2	1:L:737:LEU:HD13	1.97	0.46
1:A:252:PHE:CE1	1:H:70:LEU:HD23	2.50	0.46
1:A:704:SER:HA	1:A:730:THR:HG21	1.98	0.46
1:C:679:PRO:HA	1:C:682:LYS:HG2	1.96	0.46
1:C:797:ILE:HG22	1:C:853:ILE:O	2.15	0.46
1:E:667:ALA:HB3	1:E:670:VAL:HG23	1.97	0.46
1:F:540:THR:HG23	1:F:565:VAL:HB	1.98	0.46
1:F:835:ASP:OD2	1:F:857:ARG:NE	2.49	0.46
1:H:896:TRP:CZ2	1:H:900:LEU:HD11	2.50	0.46
1:J:707:GLU:OE1	1:J:731:THR:OG1	2.25	0.46
1:M:563:LEU:HD21	1:M:566:LEU:HD13	1.97	0.46
1:O:797:ILE:HG22	1:O:853:ILE:O	2.14	0.46
1:A:786:LEU:HG	1:A:839:LEU:HD11	1.98	0.46
1:E:270:ARG:HD3	1:E:405:TYR:CE2	2.51	0.46
1:I:252:PHE:CE1	1:P:70:LEU:HD23	2.51	0.46
1:L:497:LEU:HD22	1:L:519:ILE:HG23	1.96	0.46
1:M:674:LEU:HD12	1:M:678:ARG:NH2	2.31	0.46
1:M:797:ILE:HG22	1:M:798:VAL:HG23	1.97	0.46
1:A:679:PRO:HA	1:A:682:LYS:HG2	1.97	0.46
1:B:582:LEU:HD13	1:B:585:LEU:HD13	1.97	0.46
1:C:479:HIS:C	1:C:479:HIS:HD1	2.23	0.46
1:C:726:ASP:O	1:C:756:ASN:ND2	2.49	0.46
1:D:70:LEU:HD23	1:E:252:PHE:CE1	2.51	0.46
1:I:519:ILE:HB	1:I:541:LEU:HD12	1.96	0.46
1:I:569:SER:OG	1:I:570:HIS:ND1	2.43	0.46
1:K:375:GLU:OE1	1:K:375:GLU:N	2.32	0.46
1:K:685:HIS:O	1:K:710:GLU:N	2.43	0.46
1:L:423:LEU:HA	1:L:498:VAL:HG13	1.97	0.46
1:L:764:ILE:HA	1:L:787:VAL:HB	1.97	0.46
1:O:597:ARG:HA	1:O:621:ASP:HB2	1.97	0.46
1:P:189:VAL:HA	1:P:361:PRO:HD2	1.97	0.46
1:C:685:HIS:O	1:C:710:GLU:N	2.38	0.46
1:D:84:VAL:HG22	1:D:132:LEU:HD13	1.97	0.46
1:F:489:VAL:HG11	1:F:496:PHE:HB2	1.98	0.46

Continued on next page...

Continued from previous page...

Atom-1	Atom-2	Interatomic distance (Å)	Clash overlap (Å)
1:F:497:LEU:HD22	1:F:519:ILE:HG23	1.98	0.46
1:G:546:ASN:HB2	1:G:571:THR:HG22	1.97	0.46
1:J:667:ALA:HB3	1:J:670:VAL:HG23	1.98	0.46
1:K:764:ILE:HA	1:K:787:VAL:HB	1.97	0.46
1:L:676:MET:SD	1:L:676:MET:N	2.89	0.46
1:N:70:LEU:HD23	1:O:252:PHE:CE1	2.50	0.46
1:P:522:MET:SD	1:P:542:LEU:HD23	2.56	0.46
1:A:774:ILE:HG23	1:A:797:ILE:O	2.15	0.46
1:B:70:LEU:HD23	1:C:252:PHE:CE1	2.50	0.46
1:F:51:LEU:HG	1:F:133:ILE:HD12	1.97	0.46
1:H:541:LEU:HD12	1:H:543:MET:SD	2.56	0.46
1:L:738:THR:HG23	1:L:764:ILE:HB	1.98	0.46
1:M:705:HIS:HE2	1:M:706:MET:HE3	1.81	0.46
1:O:189:VAL:HG13	1:O:313:MET:HG2	1.98	0.46
1:O:272:LYS:HD3	1:O:303:GLN:HB3	1.98	0.46
1:P:172:LEU:O	1:P:176:GLY:N	2.42	0.46
1:P:622:THR:HA	1:P:642:TYR:OH	2.16	0.46
1:C:579:CYS:HB2	1:C:582:LEU:HG	1.98	0.46
1:L:70:LEU:HD23	1:M:252:PHE:CE1	2.51	0.46
1:M:564:LYS:NZ	1:M:586:GLU:OE2	2.48	0.46
1:M:707:GLU:OE1	1:M:731:THR:OG1	2.26	0.46
1:A:513:TRP:HB3	1:A:535:CYS:SG	2.56	0.46
1:C:508:PRO:HG2	1:C:513:TRP:HE1	1.80	0.46
1:C:711:GLU:HA	1:C:736:PHE:O	2.16	0.46
1:E:887:LEU:HD21	1:E:890:ILE:HD11	1.97	0.46
1:F:70:LEU:HD23	1:G:252:PHE:CE1	2.50	0.46
1:F:270:ARG:HD3	1:F:405:TYR:CE2	2.51	0.46
1:G:213:ILE:HG12	1:G:235:ARG:HG2	1.97	0.46
1:H:540:THR:HG23	1:H:565:VAL:HB	1.98	0.46
1:H:543:MET:HE2	1:H:568:LEU:HD11	1.97	0.46
1:H:632:LEU:HD21	1:H:635:LEU:HB2	1.98	0.46
1:H:730:THR:N	1:H:756:ASN:OD1	2.47	0.46
1:L:765:ILE:HG22	1:L:791:CYS:SG	2.55	0.46
1:M:70:LEU:HD23	1:N:252:PHE:CE1	2.51	0.46
1:O:711:GLU:HA	1:O:736:PHE:O	2.15	0.46
1:A:622:THR:HA	1:A:642:TYR:OH	2.16	0.46
1:B:51:LEU:HG	1:B:133:ILE:HD12	1.97	0.46
1:C:633:LYS:HE3	1:C:633:LYS:HB3	1.80	0.46
1:D:624:ASN:OD1	1:D:651:ASN:ND2	2.45	0.46
1:E:757:PHE:HB3	1:E:780:LEU:HD11	1.97	0.46
1:E:850:LEU:HD23	1:E:873:LEU:HD13	1.96	0.46

Continued on next page...

Continued from previous page...

Atom-1	Atom-2	Interatomic distance (Å)	Clash overlap (Å)
1:E:896:TRP:CZ2	1:E:900:LEU:HD11	2.51	0.46
1:F:349:HIS:CE1	1:F:380:GLN:HG2	2.51	0.46
1:G:217:VAL:HG21	1:G:266:LEU:HG	1.97	0.46
1:H:678:ARG:HE	1:H:680:LEU:HD22	1.81	0.46
1:I:270:ARG:HD3	1:I:405:TYR:CE2	2.51	0.46
1:K:557:PHE:HB3	1:K:582:LEU:HD21	1.97	0.46
1:M:508:PRO:HG2	1:M:513:TRP:HE1	1.79	0.46
1:N:685:HIS:O	1:N:710:GLU:N	2.47	0.46
1:N:714:VAL:HG12	1:N:742:LEU:HD21	1.98	0.46
1:N:741:VAL:H	1:N:767:HIS:HB2	1.81	0.46
1:P:346:THR:HG1	1:P:379:TRP:CD1	2.32	0.46
1:F:557:PHE:HB3	1:F:582:LEU:HD21	1.97	0.45
1:H:685:HIS:O	1:H:710:GLU:N	2.33	0.45
1:J:270:ARG:HD3	1:J:405:TYR:CE2	2.51	0.45
1:K:70:LEU:HD23	1:L:252:PHE:CE1	2.51	0.45
1:L:660:PHE:HB2	1:L:685:HIS:CE1	2.51	0.45
1:M:676:MET:SD	1:M:676:MET:N	2.89	0.45
1:O:858:GLU:OE1	1:O:882:HIS:ND1	2.47	0.45
1:P:598:LEU:HD11	1:P:602:LEU:HG	1.98	0.45
1:E:582:LEU:HD13	1:E:585:LEU:HD13	1.98	0.45
1:F:712:LEU:HB2	1:F:737:LEU:HD13	1.97	0.45
1:G:564:LYS:NZ	1:G:586:GLU:OE2	2.48	0.45
1:I:276:GLU:HG2	1:P:155:PRO:HG3	1.98	0.45
1:I:763:LEU:HD11	1:I:780:LEU:HD12	1.99	0.45
1:A:623:MET:SD	1:A:642:TYR:OH	2.58	0.45
1:A:633:LYS:HE3	1:A:633:LYS:HB3	1.82	0.45
1:C:786:LEU:HG	1:C:839:LEU:HD11	1.99	0.45
1:E:797:ILE:HG22	1:E:798:VAL:HG23	1.97	0.45
1:G:835:ASP:OD2	1:G:857:ARG:NE	2.41	0.45
1:J:332:GLU:H	1:J:332:GLU:HG3	1.63	0.45
1:N:310:LEU:O	1:N:311:ILE:HD13	2.17	0.45
1:O:676:MET:SD	1:O:676:MET:N	2.89	0.45
1:P:705:HIS:H	1:P:705:HIS:CD2	2.33	0.45
1:B:741:VAL:H	1:B:767:HIS:HB2	1.82	0.45
1:E:765:ILE:HB	1:E:788:ILE:HD13	1.98	0.45
1:F:839:LEU:HD21	1:F:842:ILE:HD11	1.98	0.45
1:H:84:VAL:HG22	1:H:132:LEU:HD13	1.97	0.45
1:I:667:ALA:HB3	1:I:670:VAL:HG23	1.98	0.45
1:I:674:LEU:HD23	1:I:681:ALA:HA	1.98	0.45
1:J:70:LEU:HD23	1:K:252:PHE:CE1	2.51	0.45
1:J:203:GLU:HG3	1:J:204:LYS:HD2	1.97	0.45

Continued on next page...

Continued from previous page...

Atom-1	Atom-2	Interatomic distance (Å)	Clash overlap (Å)
1:K:590:LEU:HB2	1:K:613:LEU:HD23	1.98	0.45
1:M:647:VAL:HG11	1:M:673:LYS:HE2	1.97	0.45
1:M:706:MET:HB3	1:M:709:LEU:HB2	1.98	0.45
1:O:709:LEU:O	1:O:732:SER:OG	2.31	0.45
1:A:522:MET:HE2	1:A:522:MET:HB3	1.88	0.45
1:B:270:ARG:HD3	1:B:405:TYR:CE2	2.52	0.45
1:H:760:ILE:HB	1:H:780:LEU:HD22	1.99	0.45
1:I:711:GLU:HA	1:I:736:PHE:O	2.16	0.45
1:J:896:TRP:CZ2	1:J:900:LEU:HD11	2.52	0.45
1:M:378:GLU:OE2	1:N:457:ARG:NH1	2.41	0.45
1:M:619:PHE:O	1:M:642:TYR:HB3	2.16	0.45
1:N:568:LEU:HB2	1:N:590:LEU:HD23	1.98	0.45
1:A:707:GLU:OE1	1:A:731:THR:OG1	2.24	0.45
1:D:203:GLU:HG3	1:D:204:LYS:HD2	1.99	0.45
1:D:571:THR:HG23	1:D:573:ILE:H	1.82	0.45
1:E:508:PRO:HG2	1:E:513:TRP:HE1	1.82	0.45
1:F:442:GLU:OE1	1:F:540:THR:OG1	2.34	0.45
1:G:541:LEU:HD23	1:G:563:LEU:HD13	1.99	0.45
1:I:587:HIS:HE1	1:I:589:ASN:HB2	1.82	0.45
1:J:511:LEU:HD21	1:J:137:ARG:HH22	1.81	0.45
1:J:323:GLU:H	1:J:323:GLU:HG2	1.58	0.45
1:L:165:MET:HG2	1:L:313:MET:SD	2.56	0.45
1:M:761:ARG:HH12	1:M:782:LEU:HD13	1.80	0.45
1:B:186:GLN:HB3	1:B:463:CYS:HB3	1.99	0.45
1:B:378:GLU:OE2	1:C:457:ARG:NH1	2.38	0.45
1:C:858:GLU:HA	1:C:882:HIS:NE2	2.32	0.45
1:C:859:PHE:H	1:C:882:HIS:CD2	2.35	0.45
1:H:711:GLU:HA	1:H:736:PHE:O	2.16	0.45
1:I:622:THR:HA	1:I:642:TYR:OH	2.16	0.45
1:J:633:LYS:HD2	1:J:659:LEU:HD13	1.98	0.45
1:J:714:VAL:HB	1:J:739:LEU:HD12	1.98	0.45
1:O:70:LEU:HD23	1:P:252:PHE:CE1	2.52	0.45
1:O:129:ALA:O	1:O:133:ILE:HG12	2.17	0.45
1:P:51:LEU:HG	1:P:133:ILE:HD12	1.98	0.45
1:A:587:HIS:HE1	1:A:589:ASN:HB2	1.82	0.45
1:E:353:ILE:HG12	1:E:386:ILE:HG21	1.99	0.45
1:E:564:LYS:NZ	1:E:586:GLU:OE2	2.46	0.45
1:H:304:MET:HE3	1:H:304:MET:HB3	1.82	0.45
1:H:529:LEU:HD23	1:H:552:MET:HE3	1.98	0.45
1:J:353:ILE:HG12	1:J:386:ILE:HG21	1.98	0.45
1:J:652:LEU:HB2	1:J:680:LEU:HG	1.99	0.45

Continued on next page...

Continued from previous page...

Atom-1	Atom-2	Interatomic distance (Å)	Clash overlap (Å)
1:K:218:SER:HB2	1:K:268:ASP:HB3	1.98	0.45
1:L:186:GLN:HB3	1:L:463:CYS:HB3	1.99	0.45
1:L:270:ARG:HD3	1:L:405:TYR:CE2	2.52	0.45
1:M:596:MET:HG3	1:M:618:ALA:HB1	1.99	0.45
1:P:564:LYS:NZ	1:P:586:GLU:OE2	2.45	0.45
1:C:797:ILE:HG23	1:C:798:VAL:HG23	1.98	0.45
1:F:627:SER:O	1:F:630:HIS:NE2	2.50	0.45
1:I:685:HIS:O	1:I:710:GLU:N	2.40	0.45
1:I:890:ILE:O	1:I:917:ILE:N	2.42	0.45
1:J:471:MET:SD	1:J:472:SER:N	2.88	0.45
1:L:685:HIS:O	1:L:710:GLU:N	2.41	0.45
1:N:129:ALA:O	1:N:133:ILE:HG12	2.17	0.45
1:N:738:THR:HG23	1:N:764:ILE:HB	1.98	0.45
1:P:270:ARG:HD3	1:P:405:TYR:CE2	2.52	0.45
1:A:736:PHE:O	1:A:737:LEU:HD13	2.16	0.45
1:C:622:THR:HA	1:C:642:TYR:OH	2.17	0.45
1:D:155:PRO:HG3	1:E:276:GLU:HG2	1.98	0.45
1:E:426:GLU:OE1	1:E:482:ARG:HD3	2.17	0.45
1:E:635:LEU:O	1:E:661:LEU:HA	2.17	0.45
1:G:321:SER:OG	1:G:364:LEU:HD11	2.16	0.45
1:H:346:THR:HG1	1:H:379:TRP:CD1	2.35	0.45
1:I:70:LEU:HD23	1:J:252:PHE:CE1	2.51	0.45
1:I:554:TYR:HA	1:I:577:PRO:HB3	1.99	0.45
1:J:638:PHE:CZ	1:J:713:TYR:HB2	2.52	0.45
1:M:270:ARG:HD3	1:M:405:TYR:CE2	2.52	0.45
1:N:522:MET:HE3	1:N:544:GLN:HB2	1.99	0.45
1:D:706:MET:O	1:D:732:SER:HB2	2.16	0.44
1:G:70:LEU:HD23	1:H:252:PHE:CE1	2.52	0.44
1:G:682:LYS:HA	1:G:706:MET:HA	1.99	0.44
1:G:730:THR:HG22	1:G:732:SER:H	1.82	0.44
1:H:270:ARG:HD3	1:H:405:TYR:CE2	2.52	0.44
1:H:689:LEU:HB3	1:H:692:CYS:SG	2.57	0.44
1:M:896:TRP:CZ2	1:M:900:LEU:HD11	2.52	0.44
1:O:513:TRP:HB3	1:O:535:CYS:SG	2.57	0.44
1:P:858:GLU:OE2	1:P:882:HIS:ND1	2.50	0.44
1:A:715:GLU:HA	1:A:740:SER:O	2.17	0.44
1:B:508:PRO:HG2	1:B:513:TRP:HE1	1.81	0.44
1:B:765:ILE:HG22	1:B:791:CYS:SG	2.58	0.44
1:E:411:THR:OG1	1:E:414:GLN:OE1	2.25	0.44
1:G:541:LEU:HD12	1:G:543:MET:SD	2.57	0.44
1:G:733:GLN:O	1:G:735:GLN:HG2	2.18	0.44

Continued on next page...

Continued from previous page...

Atom-1	Atom-2	Interatomic distance (Å)	Clash overlap (Å)
1:H:522:MET:HE3	1:H:544:GLN:HB2	1.98	0.44
1:O:635:LEU:O	1:O:661:LEU:HA	2.18	0.44
1:A:582:LEU:HD13	1:A:585:LEU:HD13	2.00	0.44
1:A:789:SER:HA	1:A:845:THR:O	2.18	0.44
1:B:165:MET:HG2	1:B:313:MET:SD	2.57	0.44
1:B:619:PHE:O	1:B:642:TYR:HB3	2.17	0.44
1:C:600:GLU:OE2	1:C:601:ARG:NH1	2.44	0.44
1:D:587:HIS:HE1	1:D:589:ASN:HB2	1.81	0.44
1:D:741:VAL:H	1:D:767:HIS:HB2	1.81	0.44
1:E:761:ARG:NH1	1:E:784:GLU:OE1	2.49	0.44
1:H:165:MET:HE1	1:H:311:ILE:CG2	2.46	0.44
1:H:433:GLU:OE1	1:H:433:GLU:N	2.40	0.44
1:H:692:CYS:HB3	1:H:695:MET:HB2	1.99	0.44
1:H:700:ILE:HD12	1:H:725:ALA:HA	1.99	0.44
1:H:707:GLU:OE1	1:H:731:THR:OG1	2.29	0.44
1:J:602:LEU:HD23	1:J:602:LEU:HA	1.87	0.44
1:M:127:ASP:OD1	1:M:128:GLU:N	2.50	0.44
1:O:748:VAL:HG13	1:O:776:TRP:NE1	2.30	0.44
1:P:619:PHE:O	1:P:642:TYR:HB3	2.18	0.44
1:P:682:LYS:O	1:P:708:HIS:ND1	2.51	0.44
1:A:726:ASP:OD2	1:A:726:ASP:N	2.49	0.44
1:B:349:HIS:CE1	1:B:380:GLN:HG2	2.52	0.44
1:B:682:LYS:O	1:B:708:HIS:ND1	2.50	0.44
1:B:730:THR:HG22	1:B:732:SER:H	1.82	0.44
1:D:623:MET:SD	1:D:642:TYR:OH	2.51	0.44
1:F:600:GLU:HA	1:F:603:TRP:NE1	2.33	0.44
1:G:422:THR:HA	1:G:477:MET:HE1	2.00	0.44
1:G:715:GLU:HA	1:G:740:SER:O	2.17	0.44
1:H:45:LEU:HA	1:H:126:LEU:HD13	1.99	0.44
1:H:310:LEU:HD12	1:H:310:LEU:HA	1.83	0.44
1:I:508:PRO:HG2	1:I:513:TRP:HE1	1.82	0.44
1:J:579:CYS:HB2	1:J:582:LEU:HG	1.98	0.44
1:K:349:HIS:NE2	1:K:380:GLN:HG2	2.33	0.44
1:L:633:LYS:HE3	1:L:633:LYS:HB3	1.84	0.44
1:L:702:ASP:O	1:L:705:HIS:NE2	2.50	0.44
1:L:776:TRP:CD1	1:L:776:TRP:H	2.35	0.44
1:L:850:LEU:HD23	1:L:873:LEU:HD13	1.97	0.44
1:N:619:PHE:O	1:N:642:TYR:HB3	2.17	0.44
1:N:797:ILE:HG22	1:N:798:VAL:HG23	1.99	0.44
1:P:504:LEU:HD23	1:P:504:LEU:HA	1.88	0.44
1:B:504:LEU:HD23	1:B:504:LEU:HA	1.88	0.44

Continued on next page...

Continued from previous page...

Atom-1	Atom-2	Interatomic distance (Å)	Clash overlap (Å)
1:C:223:LEU:HD22	1:C:273:PHE:HB2	1.99	0.44
1:E:479:HIS:CE1	1:E:483:GLN:HE21	2.36	0.44
1:F:692:CYS:SG	1:F:695:MET:HE2	2.57	0.44
1:F:706:MET:SD	1:F:709:LEU:HD12	2.58	0.44
1:I:707:GLU:OE1	1:I:731:THR:OG1	2.27	0.44
1:I:875:SER:HB3	1:I:901:GLN:HB2	1.99	0.44
1:K:660:PHE:HD2	1:K:685:HIS:CG	2.36	0.44
1:L:669:ASP:O	1:L:673:LYS:N	2.45	0.44
1:M:129:ALA:O	1:M:133:ILE:HG12	2.17	0.44
1:M:178:SER:HB3	1:M:309:SER:OG	2.17	0.44
1:M:706:MET:SD	1:M:709:LEU:HD12	2.58	0.44
1:M:711:GLU:HA	1:M:736:PHE:O	2.18	0.44
1:P:874:ARG:O	1:P:901:GLN:N	2.30	0.44
1:A:178:SER:HB3	1:A:309:SER:OG	2.18	0.44
1:B:896:TRP:CZ2	1:B:900:LEU:HD11	2.53	0.44
1:D:508:PRO:HG2	1:D:513:TRP:HE1	1.82	0.44
1:F:679:PRO:O	1:F:683:SER:OG	2.31	0.44
1:G:84:VAL:HG22	1:G:132:LEU:HD13	1.99	0.44
1:H:178:SER:HB3	1:H:309:SER:OG	2.18	0.44
1:I:609:ARG:HG3	1:I:633:LYS:HG3	2.00	0.44
1:I:725:ALA:HB3	1:I:750:VAL:HA	1.99	0.44
1:K:706:MET:O	1:K:732:SER:HB2	2.18	0.44
1:L:178:SER:HB3	1:L:309:SER:OG	2.18	0.44
1:P:761:ARG:NH1	1:P:784:GLU:OE1	2.51	0.44
1:A:858:GLU:HA	1:A:882:HIS:CD2	2.53	0.44
1:B:84:VAL:HG22	1:B:132:LEU:HD13	2.00	0.44
1:B:223:LEU:HD22	1:B:273:PHE:HB2	1.98	0.44
1:B:497:LEU:HD23	1:B:519:ILE:HG23	2.00	0.44
1:E:190:GLY:HA2	2:E:1001:ATP:O2A	2.17	0.44
1:G:178:SER:HB3	1:G:309:SER:OG	2.18	0.44
1:J:178:SER:HB3	1:J:309:SER:OG	2.18	0.44
1:K:706:MET:SD	1:K:709:LEU:HD12	2.58	0.44
1:O:734:LEU:O	1:O:760:ILE:HD13	2.17	0.44
1:H:41:ASN:ND2	1:H:123:LEU:HD21	2.33	0.44
1:H:887:LEU:HD21	1:H:890:ILE:HD11	2.00	0.44
1:J:310:LEU:HD12	1:J:310:LEU:HA	1.87	0.44
1:J:389:ASN:ND2	1:J:391:ASP:OD2	2.48	0.44
1:J:688:ASN:OD1	1:J:713:TYR:HB3	2.17	0.44
1:K:129:ALA:O	1:K:133:ILE:HG12	2.18	0.44
1:M:557:PHE:HB3	1:M:582:LEU:HD21	1.98	0.44
1:N:272:LYS:HD3	1:N:303:GLN:HB3	2.00	0.44

Continued on next page...

Continued from previous page...

Atom-1	Atom-2	Interatomic distance (Å)	Clash overlap (Å)
1:N:678:ARG:HH21	1:N:680:LEU:HD22	1.83	0.44
1:O:213:ILE:HG12	1:O:235:ARG:HG2	1.98	0.44
1:A:576:LEU:HD23	1:A:577:PRO:O	2.18	0.44
1:C:853:ILE:HB	1:C:877:PRO:HD3	1.98	0.44
1:F:411:THR:OG1	1:F:414:GLN:OE1	2.27	0.44
1:G:774:ILE:HG23	1:G:797:ILE:O	2.18	0.44
1:H:513:TRP:HB3	1:H:535:CYS:SG	2.58	0.44
1:I:213:ILE:HG12	1:I:235:ARG:HG2	1.98	0.44
1:J:557:PHE:HB3	1:J:582:LEU:HD21	2.00	0.44
1:L:852:SER:OG	1:L:875:SER:OG	2.23	0.44
1:M:426:GLU:OE1	1:M:482:ARG:HD3	2.18	0.44
1:N:529:LEU:HD23	1:N:552:MET:HE3	2.00	0.44
1:A:155:PRO:HG3	1:B:276:GLU:HG2	2.00	0.43
1:A:213:ILE:HG12	1:A:235:ARG:HG2	1.99	0.43
1:C:585:LEU:HD21	1:C:588:LEU:HB2	2.00	0.43
1:F:45:LEU:HA	1:F:126:LEU:HD13	2.00	0.43
1:J:676:MET:SD	1:J:676:MET:N	2.91	0.43
1:L:836:PHE:HB3	1:L:839:LEU:HB2	2.00	0.43
1:C:422:THR:HA	1:C:477:MET:HE1	2.00	0.43
1:G:310:LEU:HD12	1:G:310:LEU:HA	1.87	0.43
1:G:363:ALA:HA	1:G:399:MET:SD	2.58	0.43
1:H:789:SER:HA	1:H:845:THR:O	2.17	0.43
1:K:569:SER:OG	1:K:570:HIS:ND1	2.40	0.43
1:M:714:VAL:HG12	1:M:742:LEU:HD21	1.99	0.43
1:N:706:MET:HB3	1:N:709:LEU:HB2	2.00	0.43
1:O:685:HIS:O	1:O:710:GLU:N	2.45	0.43
1:P:127:ASP:OD1	1:P:128:GLU:N	2.51	0.43
1:A:598:LEU:HD11	1:A:602:LEU:CD1	2.46	0.43
1:B:155:PRO:HG3	1:C:276:GLU:HG2	2.01	0.43
1:B:489:VAL:HG11	1:B:496:PHE:HB2	2.01	0.43
1:B:714:VAL:HG12	1:B:742:LEU:HD21	2.00	0.43
1:D:178:SER:HB3	1:D:309:SER:OG	2.18	0.43
1:E:689:LEU:N	1:E:713:TYR:O	2.43	0.43
1:G:272:LYS:HD3	1:G:303:GLN:HB3	1.99	0.43
1:J:127:ASP:OD1	1:J:128:GLU:N	2.50	0.43
1:J:576:LEU:HD23	1:J:577:PRO:O	2.19	0.43
1:L:272:LYS:HD3	1:L:303:GLN:HB3	2.00	0.43
1:M:836:PHE:HB3	1:M:839:LEU:HB2	2.00	0.43
1:O:633:LYS:HE3	1:O:633:LYS:HB3	1.91	0.43
1:A:186:GLN:HB3	1:A:463:CYS:HB3	1.99	0.43
1:B:557:PHE:HB3	1:B:582:LEU:HD21	1.99	0.43

Continued on next page...

Continued from previous page...

Atom-1	Atom-2	Interatomic distance (Å)	Clash overlap (Å)
1:C:270:ARG:HD3	1:C:405:TYR:CE2	2.54	0.43
1:C:363:ALA:HB2	1:C:399:MET:HE1	1.99	0.43
1:F:616:THR:HB	1:F:619:PHE:HB2	2.01	0.43
1:H:597:ARG:HA	1:H:621:ASP:HB2	2.00	0.43
1:I:623:MET:SD	1:I:642:TYR:OH	2.58	0.43
1:K:304:MET:HE3	1:K:304:MET:HB3	1.83	0.43
1:L:597:ARG:HA	1:L:621:ASP:HB2	2.00	0.43
1:L:733:GLN:CA	1:L:759:TYR:HD2	2.19	0.43
1:N:760:ILE:HB	1:N:780:LEU:HD22	2.01	0.43
1:A:457:ARG:HA	1:A:460:VAL:HG12	2.00	0.43
1:C:411:THR:OG1	1:C:414:GLN:OE1	2.25	0.43
1:C:761:ARG:HH11	1:C:761:ARG:HG2	1.82	0.43
1:D:623:MET:SD	1:D:649:ASN:ND2	2.92	0.43
1:E:349:HIS:NE2	1:E:380:GLN:HG2	2.33	0.43
1:F:542:LEU:HB3	1:F:544:GLN:OE1	2.19	0.43
1:F:879:SER:H	1:F:882:HIS:CE1	2.36	0.43
1:H:714:VAL:HG12	1:H:742:LEU:HD21	1.99	0.43
1:J:644:ILE:HD12	1:J:665:ILE:HG12	2.00	0.43
1:K:186:GLN:HB3	1:K:463:CYS:HB3	2.00	0.43
1:O:223:LEU:HD22	1:O:273:PHE:HB2	2.00	0.43
1:A:569:SER:OG	1:A:570:HIS:ND1	2.42	0.43
1:A:781:GLN:HG2	1:A:782:LEU:HD13	1.99	0.43
1:B:426:GLU:OE1	1:B:482:ARG:HD3	2.19	0.43
1:B:887:LEU:HD21	1:B:890:ILE:HD11	2.00	0.43
1:E:497:LEU:HD22	1:E:519:ILE:HG23	2.01	0.43
1:E:541:LEU:HB2	1:E:563:LEU:HD11	2.01	0.43
1:I:689:LEU:HB3	1:I:692:CYS:SG	2.58	0.43
1:K:170:TYR:HE1	1:K:205:LYS:HE2	1.84	0.43
1:M:172:LEU:HD23	1:M:309:SER:HB3	2.01	0.43
1:M:433:GLU:OE2	1:M:433:GLU:N	2.48	0.43
1:O:92:ILE:HD12	1:O:121:ARG:HG2	2.00	0.43
1:O:622:THR:HA	1:O:642:TYR:OH	2.19	0.43
1:P:186:GLN:HB3	1:P:463:CYS:HB3	2.00	0.43
1:P:726:ASP:O	1:P:756:ASN:ND2	2.51	0.43
1:P:776:TRP:CD1	1:P:776:TRP:H	2.36	0.43
1:A:183:VAL:HB	1:A:294:THR:HG22	2.00	0.43
1:A:619:PHE:O	1:A:642:TYR:HB3	2.19	0.43
1:B:434:GLN:HG2	1:B:438:TYR:CE2	2.54	0.43
1:C:178:SER:HB3	1:C:309:SER:OG	2.18	0.43
1:C:730:THR:N	1:C:756:ASN:OD1	2.52	0.43
1:F:127:ASP:OD1	1:F:128:GLU:N	2.52	0.43

Continued on next page...

Continued from previous page...

Atom-1	Atom-2	Interatomic distance (Å)	Clash overlap (Å)
1:G:113:HIS:ND1	1:G:114:ARG:HD3	2.33	0.43
1:J:635:LEU:O	1:J:661:LEU:HA	2.19	0.43
1:K:218:SER:OG	1:K:268:ASP:OD2	2.32	0.43
1:K:734:LEU:HD12	1:K:737:LEU:HD11	2.01	0.43
1:L:127:ASP:OD1	1:L:128:GLU:N	2.51	0.43
1:L:129:ALA:O	1:L:133:ILE:HG12	2.19	0.43
1:L:155:PRO:HG3	1:M:276:GLU:HG2	2.01	0.43
1:L:544:GLN:HA	1:L:569:SER:O	2.19	0.43
1:M:541:LEU:HD12	1:M:543:MET:HE1	2.01	0.43
1:M:689:LEU:HB3	1:M:692:CYS:SG	2.58	0.43
1:N:761:ARG:NH1	1:N:784:GLU:OE1	2.51	0.43
1:N:852:SER:OG	1:N:875:SER:OG	2.22	0.43
1:B:541:LEU:HD12	1:B:543:MET:SD	2.58	0.43
1:C:353:ILE:HG12	1:C:386:ILE:HG21	2.00	0.43
1:C:390:MET:HE2	1:C:483:GLN:HG3	1.99	0.43
1:C:687:LEU:HD12	1:C:687:LEU:HA	1.93	0.43
1:D:780:LEU:HD23	1:D:780:LEU:HA	1.90	0.43
1:F:155:PRO:HG3	1:G:276:GLU:HG2	2.01	0.43
1:J:582:LEU:HB2	1:J:605:LEU:HD21	2.01	0.43
1:J:622:THR:HG22	1:J:624:ASN:H	1.84	0.43
1:K:616:THR:HB	1:K:619:PHE:HB2	2.01	0.43
1:N:127:ASP:OD1	1:N:128:GLU:N	2.52	0.43
1:N:310:LEU:HD12	1:N:310:LEU:HA	1.88	0.43
1:O:535:CYS:HB3	1:O:538:VAL:HB	2.01	0.43
1:O:763:LEU:HD11	1:O:780:LEU:HD13	2.00	0.43
1:O:781:GLN:HG2	1:O:782:LEU:HD13	1.99	0.43
1:C:706:MET:SD	1:C:709:LEU:HD12	2.58	0.43
1:D:270:ARG:HD3	1:D:405:TYR:CE2	2.53	0.43
1:E:699:LYS:HA	1:E:724:VAL:HB	2.01	0.43
1:F:84:VAL:HG22	1:F:132:LEU:HD13	2.00	0.43
1:F:304:MET:HE3	1:F:304:MET:HB3	1.83	0.43
1:G:726:ASP:O	1:G:756:ASN:ND2	2.52	0.43
1:H:557:PHE:HB3	1:H:582:LEU:HD21	2.00	0.43
1:I:155:PRO:HG3	1:J:276:GLU:HG2	2.00	0.43
1:I:661:LEU:HD21	1:I:663:ILE:HB	2.01	0.43
1:I:766:SER:HA	1:I:789:SER:O	2.18	0.43
1:L:542:LEU:HG	1:L:544:GLN:NE2	2.34	0.43
1:O:679:PRO:O	1:O:683:SER:OG	2.23	0.43
1:A:668:GLU:OE2	1:A:695:MET:HG2	2.19	0.43
1:B:710:GLU:OE1	1:B:735:GLN:NE2	2.52	0.43
1:E:544:GLN:HG3	1:E:569:SER:HB3	2.01	0.43

Continued on next page...

Continued from previous page...

Atom-1	Atom-2	Interatomic distance (Å)	Clash overlap (Å)
1:E:639:ARG:HA	1:E:688:ASN:ND2	2.34	0.43
1:F:762:LYS:HE2	1:F:785:ARG:NH1	2.33	0.43
1:F:879:SER:O	1:F:884:TYR:OH	2.28	0.43
1:G:633:LYS:HE3	1:G:633:LYS:HB3	1.85	0.43
1:I:127:ASP:OD1	1:I:128:GLU:N	2.51	0.43
1:J:635:LEU:HD23	1:J:635:LEU:HA	1.88	0.43
1:M:383:ALA:O	1:M:386:ILE:HG22	2.19	0.43
1:M:639:ARG:HD2	1:M:713:TYR:CD2	2.54	0.43
1:M:836:PHE:HD2	1:M:859:PHE:HE2	1.65	0.43
1:N:203:GLU:HG3	1:N:204:LYS:HD2	2.00	0.43
1:A:304:MET:HE3	1:A:304:MET:HB3	1.81	0.42
1:B:62:ARG:HG2	1:B:142:PHE:CE1	2.54	0.42
1:C:880:CYS:SG	1:C:907:GLU:HG2	2.59	0.42
1:D:622:THR:HA	1:D:642:TYR:OH	2.18	0.42
1:F:587:HIS:HE1	1:F:589:ASN:HB2	1.84	0.42
1:H:786:LEU:HD23	1:H:839:LEU:HD13	2.01	0.42
1:J:186:GLN:HB3	1:J:463:CYS:HB3	2.00	0.42
1:J:189:VAL:HA	1:J:361:PRO:HD2	2.00	0.42
1:J:272:LYS:HD3	1:J:303:GLN:HB3	2.00	0.42
1:L:298:ARG:HG3	1:L:310:LEU:HD21	2.01	0.42
1:M:504:LEU:HD23	1:M:504:LEU:HA	1.88	0.42
1:M:579:CYS:HB2	1:M:582:LEU:HG	2.01	0.42
1:O:266:LEU:HD12	1:O:291:LEU:HD11	2.00	0.42
1:O:489:VAL:HG11	1:O:496:PHE:HB2	2.00	0.42
1:P:84:VAL:HG22	1:P:132:LEU:HD13	2.01	0.42
1:P:710:GLU:HB2	1:P:735:GLN:HG3	2.01	0.42
1:A:45:LEU:HA	1:A:126:LEU:HD13	2.01	0.42
1:A:417:CYS:HB3	1:A:439:TRP:CZ2	2.54	0.42
1:C:298:ARG:HG3	1:C:310:LEU:HD21	2.01	0.42
1:C:426:GLU:OE1	1:C:482:ARG:HD3	2.18	0.42
1:F:349:HIS:NE2	1:F:380:GLN:HG2	2.34	0.42
1:I:304:MET:HE3	1:I:304:MET:HB3	1.83	0.42
1:J:658:LEU:HD21	1:J:661:LEU:HD22	2.01	0.42
1:J:781:GLN:HG2	1:J:782:LEU:HD13	2.01	0.42
1:K:270:ARG:HD3	1:K:405:TYR:CE2	2.54	0.42
1:N:178:SER:HB3	1:N:309:SER:OG	2.19	0.42
1:N:622:THR:HA	1:N:642:TYR:OH	2.19	0.42
1:N:711:GLU:HA	1:N:736:PHE:O	2.20	0.42
1:O:726:ASP:O	1:O:756:ASN:ND2	2.52	0.42
1:P:178:SER:HB3	1:P:309:SER:OG	2.19	0.42
1:B:738:THR:HG23	1:B:764:ILE:HB	2.01	0.42

Continued on next page...

Continued from previous page...

Atom-1	Atom-2	Interatomic distance (Å)	Clash overlap (Å)
1:B:850:LEU:HD23	1:B:873:LEU:HD13	2.01	0.42
1:E:489:VAL:HG11	1:E:496:PHE:HB2	2.01	0.42
1:H:738:THR:HG23	1:H:764:ILE:HB	2.01	0.42
1:J:129:ALA:O	1:J:133:ILE:HG12	2.20	0.42
1:J:760:ILE:HG13	1:J:780:LEU:HD13	2.00	0.42
1:L:310:LEU:HD12	1:L:310:LEU:HA	1.87	0.42
1:L:709:LEU:HD11	1:L:712:LEU:HD21	2.00	0.42
1:A:508:PRO:HG2	1:A:513:TRP:HE1	1.85	0.42
1:D:165:MET:HG2	1:D:313:MET:SD	2.60	0.42
1:F:622:THR:HA	1:F:642:TYR:OH	2.18	0.42
1:G:504:LEU:HD23	1:G:504:LEU:HA	1.87	0.42
1:I:162:LEU:HD23	1:I:197:VAL:HG11	2.01	0.42
1:I:694:GLU:N	1:I:719:ASP:OD2	2.52	0.42
1:J:497:LEU:HD22	1:J:519:ILE:HG23	2.00	0.42
1:J:748:VAL:HG13	1:J:776:TRP:NE1	2.31	0.42
1:L:323:GLU:H	1:L:323:GLU:HG2	1.56	0.42
1:L:512:GLU:N	1:L:512:GLU:OE1	2.53	0.42
1:L:789:SER:HA	1:L:845:THR:O	2.19	0.42
1:P:685:HIS:O	1:P:710:GLU:N	2.45	0.42
1:P:873:LEU:HD23	1:P:896:TRP:HE1	1.84	0.42
1:A:780:LEU:HB3	1:A:783:LEU:HB2	2.01	0.42
1:B:633:LYS:HE3	1:B:633:LYS:HB3	1.87	0.42
1:C:674:LEU:HD12	1:C:678:ARG:NH2	2.35	0.42
1:G:515:GLU:OE1	1:G:515:GLU:N	2.47	0.42
1:G:765:ILE:HB	1:G:788:ILE:HD13	2.00	0.42
1:I:129:ALA:O	1:I:133:ILE:HG12	2.19	0.42
1:I:349:HIS:CE1	1:I:380:GLN:HG2	2.53	0.42
1:I:522:MET:HE2	1:I:522:MET:HB3	1.88	0.42
1:J:623:MET:HB3	1:J:642:TYR:OH	2.19	0.42
1:J:689:LEU:HB3	1:J:692:CYS:SG	2.59	0.42
1:K:155:PRO:HG3	1:L:276:GLU:HG2	2.01	0.42
1:K:310:LEU:HD12	1:K:310:LEU:HA	1.83	0.42
1:K:508:PRO:HG2	1:K:513:TRP:HE1	1.84	0.42
1:K:609:ARG:HG3	1:K:633:LYS:HG3	2.02	0.42
1:M:430:ILE:HD11	1:M:435:LEU:HD22	2.00	0.42
1:M:674:LEU:HG	1:M:681:ALA:HA	2.01	0.42
1:M:774:ILE:HG23	1:M:797:ILE:O	2.19	0.42
1:N:738:THR:HA	1:N:764:ILE:O	2.18	0.42
1:O:660:PHE:HD2	1:O:685:HIS:CG	2.37	0.42
1:O:766:SER:HA	1:O:789:SER:O	2.19	0.42
1:P:786:LEU:HD23	1:P:839:LEU:HD13	2.00	0.42

Continued on next page...

Continued from previous page...

Atom-1	Atom-2	Interatomic distance (Å)	Clash overlap (Å)
1:A:62:ARG:HG2	1:A:142:PHE:CE1	2.54	0.42
1:B:178:SER:HB3	1:B:309:SER:OG	2.19	0.42
1:C:558:ARG:HD3	1:L:558:ARG:HH21	1.84	0.42
1:C:688:ASN:OD1	1:C:713:TYR:HB3	2.19	0.42
1:G:707:GLU:OE1	1:G:731:THR:OG1	2.22	0.42
1:I:374:LEU:HD23	1:I:374:LEU:HA	1.91	0.42
1:I:647:VAL:HG11	1:I:673:LYS:HE2	2.01	0.42
1:J:165:MET:HG2	1:J:313:MET:SD	2.59	0.42
1:L:544:GLN:NE2	1:L:567:ASP:OD1	2.47	0.42
1:M:374:LEU:HD12	1:M:374:LEU:HA	1.79	0.42
1:A:757:PHE:HB3	1:A:780:LEU:HD21	2.01	0.42
1:B:45:LEU:HA	1:B:126:LEU:HD13	2.00	0.42
1:B:635:LEU:HD23	1:B:635:LEU:HA	1.87	0.42
1:G:711:GLU:HA	1:G:736:PHE:O	2.19	0.42
1:H:758:GLN:HG3	1:H:759:TYR:CD1	2.54	0.42
1:K:189:VAL:HA	1:K:361:PRO:HD2	2.02	0.42
1:K:762:LYS:HE2	1:K:785:ARG:NH1	2.35	0.42
1:L:51:LEU:HG	1:L:133:ILE:HD12	2.01	0.42
1:L:730:THR:HG22	1:L:732:SER:H	1.85	0.42
1:M:155:PRO:HG3	1:N:276:GLU:HG2	2.02	0.42
1:M:790:HIS:CD2	1:M:790:HIS:N	2.88	0.42
1:O:270:ARG:HD3	1:O:405:TYR:CE2	2.54	0.42
1:O:667:ALA:HB3	1:O:670:VAL:HG23	2.00	0.42
1:P:652:LEU:HB2	1:P:680:LEU:HD11	2.02	0.42
1:B:423:LEU:HA	1:B:498:VAL:HG13	2.01	0.42
1:B:569:SER:OG	1:B:570:HIS:ND1	2.42	0.42
1:E:521:ILE:HG22	1:E:524:ASN:HD22	1.85	0.42
1:E:858:GLU:HA	1:E:882:HIS:CD2	2.55	0.42
1:F:714:VAL:HG12	1:F:742:LEU:HD21	2.02	0.42
1:G:62:ARG:HG2	1:G:142:PHE:CE1	2.55	0.42
1:G:165:MET:HE1	1:G:311:ILE:HG21	2.02	0.42
1:J:692:CYS:HB3	1:J:695:MET:CG	2.46	0.42
1:L:797:ILE:HG22	1:L:798:VAL:HG23	2.02	0.42
1:O:383:ALA:O	1:O:386:ILE:HG22	2.19	0.42
1:B:184:TRP:HA	1:B:295:SER:O	2.20	0.42
1:B:563:LEU:HD21	1:B:566:LEU:HD13	2.02	0.42
1:B:593:THR:HG22	1:B:595:ILE:HG22	2.01	0.42
1:B:873:LEU:HD23	1:B:896:TRP:HE1	1.85	0.42
1:D:715:GLU:HA	1:D:740:SER:O	2.20	0.42
1:D:762:LYS:HE2	1:D:785:ARG:NH1	2.35	0.42
1:F:667:ALA:HB3	1:F:670:VAL:HG23	2.02	0.42

Continued on next page...

Continued from previous page...

Atom-1	Atom-2	Interatomic distance (Å)	Clash overlap (Å)
1:F:797:ILE:HG22	1:F:798:VAL:HG23	2.02	0.42
1:G:489:VAL:HG11	1:G:496:PHE:HB2	2.02	0.42
1:G:761:ARG:NH1	1:G:782:LEU:HB3	2.34	0.42
1:H:36:LEU:HD22	1:H:115:ARG:HH21	1.85	0.42
1:L:623:MET:SD	1:L:642:TYR:HE2	2.43	0.42
1:N:531:PHE:HE2	1:N:533:PRO:HG3	1.85	0.42
1:O:497:LEU:HD22	1:O:519:ILE:HG23	2.02	0.42
1:P:129:ALA:O	1:P:133:ILE:HG12	2.19	0.42
1:P:323:GLU:H	1:P:323:GLU:HG2	1.57	0.42
1:P:705:HIS:CE1	1:P:706:MET:HE2	2.55	0.42
1:A:84:VAL:HG22	1:A:132:LEU:HD13	2.02	0.42
1:C:658:LEU:HD11	1:C:661:LEU:HD12	2.02	0.42
1:C:765:ILE:HD13	1:C:765:ILE:HA	1.87	0.42
1:F:62:ARG:HG2	1:F:142:PHE:CE1	2.55	0.42
1:F:189:VAL:HA	1:F:361:PRO:HD2	2.01	0.42
1:F:508:PRO:HG2	1:F:513:TRP:HE1	1.84	0.42
1:G:205:LYS:HE3	1:G:205:LYS:HB3	1.86	0.42
1:H:340:LEU:HD23	1:H:340:LEU:HA	1.89	0.42
1:I:479:HIS:HD1	1:I:479:HIS:C	2.27	0.42
1:I:504:LEU:HD23	1:I:504:LEU:HA	1.88	0.42
1:K:529:LEU:HD23	1:K:552:MET:HE3	2.01	0.42
1:K:836:PHE:HD2	1:K:859:PHE:HE2	1.68	0.42
1:N:687:LEU:HD22	1:N:712:LEU:HD22	2.02	0.42
1:O:155:PRO:HG3	1:P:276:GLU:HG2	2.02	0.42
1:O:758:GLN:O	1:O:782:LEU:HD22	2.20	0.42
1:P:423:LEU:HA	1:P:498:VAL:HG13	2.02	0.42
1:P:706:MET:O	1:P:732:SER:HB2	2.18	0.42
1:C:272:LYS:HD3	1:C:303:GLN:HB3	2.02	0.41
1:D:563:LEU:HD21	1:D:566:LEU:HD13	2.02	0.41
1:D:585:LEU:HD21	1:D:588:LEU:HB2	2.02	0.41
1:D:629:LEU:HD12	1:D:629:LEU:HA	1.94	0.41
1:F:776:TRP:CD1	1:F:776:TRP:H	2.38	0.41
1:F:862:LEU:HG	1:F:887:LEU:HD13	2.02	0.41
1:H:889:GLN:HB2	1:H:917:ILE:HD12	2.02	0.41
1:I:94:GLU:O	1:I:98:GLN:NE2	2.52	0.41
1:I:489:VAL:HG11	1:I:496:PHE:HB2	2.02	0.41
1:K:266:LEU:HD23	1:K:266:LEU:HA	1.91	0.41
1:K:904:ASN:OD1	1:K:905:ARG:N	2.53	0.41
1:L:172:LEU:O	1:L:176:GLY:N	2.46	0.41
1:M:739:LEU:HD12	1:M:742:LEU:HD11	2.02	0.41
1:F:165:MET:HG2	1:F:313:MET:SD	2.60	0.41

Continued on next page...

Continued from previous page...

Atom-1	Atom-2	Interatomic distance (Å)	Clash overlap (Å)
1:F:430:ILE:HD11	1:F:435:LEU:HD22	2.02	0.41
1:F:766:SER:HA	1:F:789:SER:O	2.19	0.41
1:I:761:ARG:NH1	1:I:782:LEU:HB3	2.35	0.41
1:J:613:LEU:HD12	1:J:637:LEU:HD11	2.02	0.41
1:K:178:SER:HB3	1:K:309:SER:OG	2.21	0.41
1:L:84:VAL:HG22	1:L:132:LEU:HD13	2.02	0.41
1:L:89:LEU:HD23	1:L:89:LEU:HA	1.86	0.41
1:N:489:VAL:HG11	1:N:496:PHE:HB2	2.02	0.41
1:O:374:LEU:HD12	1:O:374:LEU:HA	1.81	0.41
1:P:508:PRO:HG2	1:P:513:TRP:HE1	1.85	0.41
1:P:633:LYS:HB3	1:P:633:LYS:HE3	1.77	0.41
1:P:668:GLU:HB2	1:P:695:MET:HG3	2.01	0.41
1:F:400:PHE:O	1:F:404:LYS:HB2	2.20	0.41
1:H:62:ARG:HG2	1:H:142:PHE:CE1	2.56	0.41
1:L:266:LEU:HD23	1:L:266:LEU:HA	1.92	0.41
1:N:165:MET:HG2	1:N:313:MET:SD	2.61	0.41
1:O:761:ARG:NH1	1:O:782:LEU:HB3	2.36	0.41
1:A:276:GLU:HG2	1:H:155:PRO:HG3	2.02	0.41
1:C:712:LEU:HB2	1:C:737:LEU:HD13	2.01	0.41
1:C:836:PHE:HB3	1:C:839:LEU:HB2	2.01	0.41
1:D:275:LEU:O	1:D:278:VAL:HG12	2.21	0.41
1:E:721:ASN:OD1	1:E:721:ASN:N	2.52	0.41
1:E:852:SER:OG	1:E:853:ILE:N	2.53	0.41
1:G:866:ARG:HA	1:G:891:CYS:O	2.21	0.41
1:J:738:THR:HG23	1:J:764:ILE:HB	2.01	0.41
1:M:189:VAL:HA	1:M:361:PRO:HD2	2.03	0.41
1:P:715:GLU:HA	1:P:740:SER:O	2.20	0.41
1:P:762:LYS:HE2	1:P:785:ARG:NH1	2.35	0.41
1:B:649:ASN:O	1:B:649:ASN:ND2	2.47	0.41
1:C:218:SER:OG	1:C:268:ASP:OD2	2.33	0.41
1:D:223:LEU:HD22	1:D:273:PHE:HB2	2.02	0.41
1:D:757:PHE:O	1:D:760:ILE:HG12	2.20	0.41
1:E:504:LEU:HD23	1:E:504:LEU:HA	1.88	0.41
1:G:874:ARG:O	1:G:901:GLN:N	2.46	0.41
1:I:171:ASP:O	1:I:175:LYS:HG2	2.20	0.41
1:J:296:ARG:NE	2:J:1001:ATP:O1G	2.46	0.41
1:J:766:SER:HA	1:J:789:SER:O	2.20	0.41
1:L:190:GLY:HA2	2:L:1001:ATP:O2A	2.20	0.41
1:M:608:LEU:HD22	1:M:632:LEU:HD12	2.02	0.41
1:N:847:LEU:HD13	1:N:850:LEU:HD13	2.02	0.41
1:O:275:LEU:O	1:O:278:VAL:HG12	2.21	0.41

Continued on next page...

Continued from previous page...

Atom-1	Atom-2	Interatomic distance (Å)	Clash overlap (Å)
1:O:495:LYS:HE2	1:O:515:GLU:HG3	2.03	0.41
1:O:586:GLU:HG2	1:O:607:GLU:O	2.21	0.41
1:B:36:LEU:HD22	1:B:115:ARG:HH21	1.86	0.41
1:B:652:LEU:HD12	1:B:680:LEU:HD11	2.03	0.41
1:C:62:ARG:HG2	1:C:142:PHE:CE1	2.55	0.41
1:C:479:HIS:CE1	1:C:483:GLN:HE21	2.39	0.41
1:F:847:LEU:HB3	1:F:850:LEU:HB2	2.03	0.41
1:H:192:THR:HB	2:H:1001:ATP:O1A	2.21	0.41
1:I:162:LEU:HD11	1:I:313:MET:HE1	2.03	0.41
1:J:423:LEU:HA	1:J:498:VAL:HG13	2.03	0.41
1:J:765:ILE:N	1:J:787:VAL:O	2.38	0.41
1:K:858:GLU:OE1	1:K:882:HIS:ND1	2.42	0.41
1:L:635:LEU:O	1:L:661:LEU:HA	2.20	0.41
1:N:608:LEU:HD22	1:N:632:LEU:HD12	2.01	0.41
1:N:658:LEU:HD11	1:N:661:LEU:HD23	2.02	0.41
1:O:839:LEU:HD21	1:O:842:ILE:HD11	2.02	0.41
1:B:190:GLY:HA2	2:B:1001:ATP:O2A	2.21	0.41
1:B:685:HIS:O	1:B:710:GLU:N	2.45	0.41
1:C:496:PHE:CZ	1:C:518:ARG:HG3	2.56	0.41
1:D:45:LEU:HA	1:D:126:LEU:HD13	2.01	0.41
1:E:186:GLN:HB3	1:E:463:CYS:HB3	2.03	0.41
1:E:613:LEU:HD12	1:E:637:LEU:HD11	2.03	0.41
1:E:715:GLU:HA	1:E:740:SER:O	2.21	0.41
1:H:568:LEU:O	1:H:590:LEU:HA	2.21	0.41
1:I:767:HIS:H	1:I:790:HIS:HB2	1.83	0.41
1:I:902:TRP:CG	1:I:908:VAL:HG22	2.56	0.41
1:J:433:GLU:OE2	1:J:433:GLU:N	2.48	0.41
1:J:762:LYS:HE2	1:J:785:ARG:NH1	2.36	0.41
1:M:62:ARG:HG2	1:M:142:PHE:CE1	2.56	0.41
1:N:726:ASP:OD2	1:N:726:ASP:N	2.52	0.41
1:N:776:TRP:CD1	1:N:776:TRP:H	2.38	0.41
1:N:786:LEU:O	1:N:843:VAL:N	2.49	0.41
1:O:184:TRP:HA	1:O:295:SER:O	2.20	0.41
1:O:653:ASP:OD1	1:O:653:ASP:N	2.53	0.41
1:A:689:LEU:HB3	1:A:692:CYS:SG	2.60	0.41
1:C:45:LEU:HA	1:C:126:LEU:HD13	2.02	0.41
1:C:189:VAL:HG13	1:C:313:MET:HG2	2.03	0.41
1:D:62:ARG:HG2	1:D:142:PHE:CE1	2.55	0.41
1:D:619:PHE:O	1:D:642:TYR:HB3	2.21	0.41
1:E:62:ARG:HG2	1:E:142:PHE:CE1	2.55	0.41
1:F:738:THR:HG23	1:F:764:ILE:HB	2.03	0.41

Continued on next page...

Continued from previous page...

Atom-1	Atom-2	Interatomic distance (Å)	Clash overlap (Å)
1:J:400:PHE:O	1:J:404:LYS:HB2	2.21	0.41
1:K:275:LEU:O	1:K:278:VAL:HG12	2.20	0.41
1:K:689:LEU:N	1:K:713:TYR:O	2.41	0.41
1:K:874:ARG:O	1:K:901:GLN:N	2.45	0.41
1:M:557:PHE:HE2	1:M:576:LEU:HD11	1.86	0.41
1:M:768:CYS:HB2	1:M:791:CYS:SG	2.61	0.41
1:N:682:LYS:O	1:N:708:HIS:ND1	2.54	0.41
1:N:799:GLU:N	1:N:799:GLU:OE1	2.54	0.41
1:P:489:VAL:HG11	1:P:496:PHE:HB2	2.03	0.41
1:B:457:ARG:HA	1:B:460:VAL:HG12	2.02	0.41
1:B:522:MET:HE2	1:B:522:MET:HB3	1.74	0.41
1:C:326:LEU:HD23	1:C:326:LEU:HA	1.95	0.41
1:C:497:LEU:HD22	1:C:519:ILE:HG23	2.03	0.41
1:D:586:GLU:HA	1:D:608:LEU:HA	2.02	0.41
1:D:703:LEU:HA	1:D:705:HIS:CE1	2.56	0.41
1:D:765:ILE:HG22	1:D:791:CYS:SG	2.60	0.41
1:F:275:LEU:O	1:F:278:VAL:HG12	2.21	0.41
1:F:585:LEU:HD21	1:F:588:LEU:HB2	2.03	0.41
1:G:487:TRP:O	1:G:491:LYS:HG2	2.20	0.41
1:H:690:LYS:HA	1:H:715:GLU:O	2.21	0.41
1:H:775:THR:OG1	1:H:799:GLU:OE1	2.35	0.41
1:J:709:LEU:O	1:J:732:SER:OG	2.37	0.41
1:K:513:TRP:HB3	1:K:535:CYS:SG	2.61	0.41
1:K:641:HIS:O	1:K:666:TYR:OH	2.34	0.41
1:K:839:LEU:HD21	1:K:842:ILE:HD11	2.03	0.41
1:L:349:HIS:CE1	1:L:380:GLN:HG2	2.55	0.41
1:L:493:ASP:OD1	1:L:493:ASP:N	2.53	0.41
1:M:624:ASN:OD1	1:M:651:ASN:ND2	2.52	0.41
1:M:762:LYS:HE2	1:M:785:ARG:NH1	2.36	0.41
1:N:84:VAL:HG22	1:N:132:LEU:HD13	2.03	0.41
1:N:660:PHE:HB2	1:N:685:HIS:CE1	2.56	0.41
1:N:663:ILE:HA	1:N:663:ILE:HD12	1.86	0.41
1:O:542:LEU:HD12	1:O:544:GLN:OE1	2.21	0.41
1:P:165:MET:HG2	1:P:313:MET:SD	2.60	0.41
1:P:400:PHE:O	1:P:404:LYS:HB2	2.21	0.41
1:P:521:ILE:HG13	1:P:543:MET:HG3	2.03	0.41
1:A:349:HIS:CE1	1:A:380:GLN:HG2	2.56	0.41
1:D:635:LEU:O	1:D:661:LEU:HA	2.21	0.41
1:E:275:LEU:O	1:E:278:VAL:HG12	2.21	0.41
1:F:178:SER:HB3	1:F:309:SER:OG	2.20	0.41
1:F:653:ASP:N	1:F:653:ASP:OD1	2.53	0.41

Continued on next page...

Continued from previous page...

Atom-1	Atom-2	Interatomic distance (Å)	Clash overlap (Å)
1:I:275:LEU:O	1:I:278:VAL:HG12	2.21	0.41
1:J:685:HIS:O	1:J:710:GLU:N	2.51	0.41
1:L:374:LEU:HD23	1:L:374:LEU:HA	1.91	0.41
1:L:644:ILE:HG23	1:L:644:ILE:O	2.20	0.41
1:L:675:ASN:HA	1:L:705:HIS:CD2	2.55	0.41
1:L:762:LYS:HE2	1:L:785:ARG:NH1	2.36	0.41
1:M:582:LEU:HD13	1:M:585:LEU:HD13	2.02	0.41
1:N:186:GLN:HB3	1:N:463:CYS:HB3	2.01	0.41
1:N:298:ARG:HG3	1:N:310:LEU:HD21	2.03	0.41
1:O:555:GLY:O	1:O:558:ARG:HG3	2.21	0.41
1:O:781:GLN:HG2	1:O:782:LEU:CD1	2.51	0.41
1:P:585:LEU:HD21	1:P:588:LEU:HB2	2.02	0.41
1:P:847:LEU:HD13	1:P:850:LEU:HD22	2.02	0.41
1:P:896:TRP:O	1:P:900:LEU:HG	2.20	0.41
1:A:298:ARG:HG3	1:A:310:LEU:HD21	2.03	0.40
1:A:579:CYS:HB2	1:A:582:LEU:HG	2.03	0.40
1:A:763:LEU:HD11	1:A:780:LEU:HD12	2.03	0.40
1:C:215:ILE:HG21	1:C:228:ILE:HG23	2.02	0.40
1:D:326:LEU:HD23	1:D:326:LEU:HA	1.95	0.40
1:D:679:PRO:HA	1:D:682:LYS:HG2	2.02	0.40
1:F:701:SER:N	1:F:726:ASP:OD1	2.54	0.40
1:G:45:LEU:HA	1:G:126:LEU:HD13	2.04	0.40
1:G:298:ARG:HG3	1:G:310:LEU:HD21	2.03	0.40
1:H:586:GLU:HG2	1:H:607:GLU:O	2.21	0.40
1:I:616:THR:HB	1:I:619:PHE:HB2	2.02	0.40
1:J:495:LYS:HE3	1:J:516:ALA:HB2	2.03	0.40
1:K:215:ILE:HG21	1:K:228:ILE:HG23	2.02	0.40
1:K:489:VAL:HG11	1:K:496:PHE:HB2	2.03	0.40
1:L:879:SER:O	1:L:884:TYR:OH	2.30	0.40
1:N:635:LEU:O	1:N:661:LEU:HA	2.21	0.40
1:N:734:LEU:HD21	1:N:737:LEU:HD21	2.03	0.40
1:N:896:TRP:CZ2	1:N:900:LEU:HD11	2.56	0.40
1:O:738:THR:HG23	1:O:764:ILE:HB	2.03	0.40
1:A:541:LEU:O	1:A:542:LEU:HD23	2.21	0.40
1:A:639:ARG:HD2	1:A:713:TYR:CD2	2.56	0.40
1:B:353:ILE:HG12	1:B:386:ILE:HG21	2.03	0.40
1:B:608:LEU:HD22	1:B:632:LEU:HD12	2.02	0.40
1:E:45:LEU:HA	1:E:126:LEU:HD13	2.03	0.40
1:E:522:MET:HE3	1:E:544:GLN:HB2	2.03	0.40
1:F:105:LEU:HB3	1:F:108:CYS:SG	2.61	0.40
1:F:715:GLU:HA	1:F:740:SER:O	2.21	0.40

Continued on next page...

Continued from previous page...

Atom-1	Atom-2	Interatomic distance (Å)	Clash overlap (Å)
1:G:433:GLU:OE2	1:G:433:GLU:N	2.49	0.40
1:G:569:SER:OG	1:G:570:HIS:ND1	2.43	0.40
1:H:489:VAL:HG11	1:H:496:PHE:HB2	2.04	0.40
1:H:541:LEU:O	1:H:542:LEU:HD23	2.22	0.40
1:K:438:TYR:OH	1:K:544:GLN:NE2	2.54	0.40
1:L:639:ARG:HA	1:L:688:ASN:ND2	2.37	0.40
1:L:862:LEU:HG	1:L:887:LEU:HD13	2.02	0.40
1:M:162:LEU:HD23	1:M:197:VAL:HG11	2.03	0.40
1:O:504:LEU:HD23	1:O:504:LEU:HA	1.87	0.40
1:O:689:LEU:N	1:O:713:TYR:O	2.38	0.40
1:A:434:GLN:HG2	1:A:438:TYR:CE2	2.57	0.40
1:A:762:LYS:HE2	1:A:785:ARG:NH1	2.37	0.40
1:C:186:GLN:HB3	1:C:463:CYS:HB3	2.03	0.40
1:D:684:THR:OG1	1:D:706:MET:HG2	2.22	0.40
1:D:766:SER:HA	1:D:789:SER:O	2.21	0.40
1:E:706:MET:HB3	1:E:709:LEU:HB2	2.01	0.40
1:F:733:GLN:O	1:F:735:GLN:HG2	2.22	0.40
1:I:636:ASN:O	1:I:637:LEU:HD13	2.21	0.40
1:J:62:ARG:HG2	1:J:142:PHE:CE1	2.56	0.40
1:K:62:ARG:HG2	1:K:142:PHE:CE1	2.56	0.40
1:K:538:VAL:HG11	1:K:541:LEU:HD23	2.03	0.40
1:K:652:LEU:HD12	1:K:680:LEU:HD21	2.03	0.40
1:K:738:THR:HA	1:K:764:ILE:O	2.21	0.40
1:L:638:PHE:CE1	1:L:639:ARG:HD3	2.56	0.40
1:N:326:LEU:HD23	1:N:326:LEU:HA	1.94	0.40
1:O:186:GLN:HB3	1:O:463:CYS:HB3	2.03	0.40
1:O:564:LYS:NZ	1:O:586:GLU:OE2	2.47	0.40
1:O:706:MET:HB3	1:O:709:LEU:HB2	2.02	0.40
1:A:733:GLN:HA	1:A:759:TYR:HD1	1.86	0.40
1:C:557:PHE:HB3	1:C:582:LEU:HD21	2.04	0.40
1:D:789:SER:HA	1:D:845:THR:O	2.21	0.40
1:E:430:ILE:HD11	1:E:435:LEU:HD22	2.03	0.40
1:E:641:HIS:O	1:E:666:TYR:OH	2.38	0.40
1:E:711:GLU:HA	1:E:736:PHE:O	2.21	0.40
1:E:761:ARG:HA	1:E:783:LEU:HA	2.02	0.40
1:G:635:LEU:O	1:G:661:LEU:HA	2.22	0.40
1:G:861:CYS:HA	1:G:886:LYS:HD2	2.03	0.40
1:H:759:TYR:CD1	1:H:759:TYR:N	2.90	0.40
1:L:758:GLN:HG3	1:L:759:TYR:CD1	2.56	0.40
1:M:113:HIS:ND1	1:M:114:ARG:HD3	2.37	0.40
1:N:762:LYS:HE2	1:N:785:ARG:NH1	2.37	0.40

Continued on next page...

Continued from previous page...

Atom-1	Atom-2	Interatomic distance (Å)	Clash overlap (Å)
1:B:721:ASN:OD1	1:B:721:ASN:N	2.54	0.40
1:C:38:LEU:HD11	1:C:118:ILE:HG22	2.04	0.40
1:F:615:VAL:O	1:F:615:VAL:HG12	2.21	0.40
1:F:630:HIS:CD2	1:F:630:HIS:N	2.90	0.40
1:G:776:TRP:CD1	1:G:776:TRP:H	2.38	0.40
1:G:781:GLN:HG2	1:G:782:LEU:HD13	2.04	0.40
1:H:633:LYS:HE3	1:H:633:LYS:HB3	1.88	0.40
1:I:874:ARG:O	1:I:901:GLN:N	2.47	0.40
1:J:698:ILE:HG23	1:J:723:VAL:HG13	2.04	0.40
1:M:586:GLU:HG2	1:M:607:GLU:O	2.21	0.40
1:N:774:ILE:HG23	1:N:797:ILE:O	2.22	0.40
1:P:298:ARG:HG3	1:P:310:LEU:HD21	2.03	0.40

There are no symmetry-related clashes.

5.3 Torsion angles ⓘ

5.3.1 Protein backbone ⓘ

In the following table, the Percentiles column shows the percent Ramachandran outliers of the chain as a percentile score with respect to all PDB entries followed by that with respect to all EM entries.

The Analysed column shows the number of residues for which the backbone conformation was analysed, and the total number of residues.

Mol	Chain	Analysed	Favoured	Allowed	Outliers	Percentiles	
1	A	850/948 (90%)	825 (97%)	25 (3%)	0	100	100
1	B	850/948 (90%)	823 (97%)	27 (3%)	0	100	100
1	C	850/948 (90%)	824 (97%)	25 (3%)	1 (0%)	48	79
1	D	850/948 (90%)	824 (97%)	26 (3%)	0	100	100
1	E	850/948 (90%)	823 (97%)	27 (3%)	0	100	100
1	F	850/948 (90%)	826 (97%)	24 (3%)	0	100	100
1	G	850/948 (90%)	826 (97%)	24 (3%)	0	100	100
1	H	850/948 (90%)	822 (97%)	28 (3%)	0	100	100
1	I	850/948 (90%)	826 (97%)	23 (3%)	1 (0%)	48	79
1	J	850/948 (90%)	821 (97%)	28 (3%)	1 (0%)	48	79

Continued on next page...

Continued from previous page...

Mol	Chain	Analysed	Favoured	Allowed	Outliers	Percentiles	
1	K	850/948 (90%)	823 (97%)	27 (3%)	0	100	100
1	L	850/948 (90%)	823 (97%)	27 (3%)	0	100	100
1	M	850/948 (90%)	825 (97%)	25 (3%)	0	100	100
1	N	850/948 (90%)	820 (96%)	30 (4%)	0	100	100
1	O	850/948 (90%)	818 (96%)	32 (4%)	0	100	100
1	P	850/948 (90%)	828 (97%)	22 (3%)	0	100	100
All	All	13600/15168 (90%)	13177 (97%)	420 (3%)	3 (0%)	100	100

All (3) Ramachandran outliers are listed below:

Mol	Chain	Res	Type
1	I	881	THR
1	C	741	VAL
1	J	741	VAL

5.3.2 Protein sidechains ⓘ

In the following table, the Percentiles column shows the percent sidechain outliers of the chain as a percentile score with respect to all PDB entries followed by that with respect to all EM entries.

The Analysed column shows the number of residues for which the sidechain conformation was analysed, and the total number of residues.

Mol	Chain	Analysed	Rotameric	Outliers	Percentiles	
1	A	771/845 (91%)	762 (99%)	9 (1%)	67	82
1	B	771/845 (91%)	758 (98%)	13 (2%)	56	75
1	C	771/845 (91%)	758 (98%)	13 (2%)	56	75
1	D	771/845 (91%)	758 (98%)	13 (2%)	56	75
1	E	771/845 (91%)	760 (99%)	11 (1%)	62	79
1	F	771/845 (91%)	763 (99%)	8 (1%)	73	85
1	G	771/845 (91%)	760 (99%)	11 (1%)	62	79
1	H	771/845 (91%)	761 (99%)	10 (1%)	65	81
1	I	771/845 (91%)	763 (99%)	8 (1%)	73	85
1	J	771/845 (91%)	758 (98%)	13 (2%)	56	75
1	K	771/845 (91%)	759 (98%)	12 (2%)	58	76

Continued on next page...

Continued from previous page...

Mol	Chain	Analysed	Rotameric	Outliers	Percentiles	
1	L	771/845 (91%)	747 (97%)	24 (3%)	35	62
1	M	771/845 (91%)	759 (98%)	12 (2%)	58	76
1	N	771/845 (91%)	751 (97%)	20 (3%)	41	65
1	O	771/845 (91%)	762 (99%)	9 (1%)	67	82
1	P	771/845 (91%)	758 (98%)	13 (2%)	56	75
All	All	12336/13520 (91%)	12137 (98%)	199 (2%)	58	76

All (199) residues with a non-rotameric sidechain are listed below:

Mol	Chain	Res	Type
1	A	86	GLU
1	A	92	ILE
1	A	151	VAL
1	A	269	VAL
1	A	278	VAL
1	A	445	LEU
1	A	541	LEU
1	A	567	ASP
1	A	623	MET
1	B	86	GLU
1	B	151	VAL
1	B	253	LEU
1	B	293	LEU
1	B	398	GLU
1	B	426	GLU
1	B	445	LEU
1	B	494	THR
1	B	522	MET
1	B	623	MET
1	B	660	PHE
1	B	661	LEU
1	B	775	THR
1	C	113	HIS
1	C	151	VAL
1	C	217	VAL
1	C	253	LEU
1	C	269	VAL
1	C	278	VAL
1	C	398	GLU
1	C	442	GLU

Continued on next page...

Continued from previous page...

Mol	Chain	Res	Type
1	C	445	LEU
1	C	522	MET
1	C	598	LEU
1	C	602	LEU
1	C	623	MET
1	D	86	GLU
1	D	151	VAL
1	D	172	LEU
1	D	217	VAL
1	D	253	LEU
1	D	338	GLU
1	D	391	ASP
1	D	445	LEU
1	D	494	THR
1	D	541	LEU
1	D	551	LYS
1	D	591	SER
1	D	623	MET
1	E	86	GLU
1	E	151	VAL
1	E	172	LEU
1	E	269	VAL
1	E	278	VAL
1	E	445	LEU
1	E	541	LEU
1	E	543	MET
1	E	593	THR
1	E	623	MET
1	E	661	LEU
1	F	86	GLU
1	F	105	LEU
1	F	151	VAL
1	F	253	LEU
1	F	269	VAL
1	F	506	ASN
1	F	623	MET
1	F	775	THR
1	G	86	GLU
1	G	105	LEU
1	G	151	VAL
1	G	269	VAL
1	G	278	VAL

Continued on next page...

Continued from previous page...

Mol	Chain	Res	Type
1	G	398	GLU
1	G	445	LEU
1	G	591	SER
1	G	596	MET
1	G	649	ASN
1	G	718	TYR
1	H	86	GLU
1	H	151	VAL
1	H	165	MET
1	H	172	LEU
1	H	253	LEU
1	H	269	VAL
1	H	445	LEU
1	H	522	MET
1	H	541	LEU
1	H	569	SER
1	I	86	GLU
1	I	113	HIS
1	I	151	VAL
1	I	253	LEU
1	I	269	VAL
1	I	323	GLU
1	I	567	ASP
1	I	593	THR
1	J	105	LEU
1	J	113	HIS
1	J	151	VAL
1	J	253	LEU
1	J	269	VAL
1	J	323	GLU
1	J	445	LEU
1	J	494	THR
1	J	515	GLU
1	J	593	THR
1	J	596	MET
1	J	649	ASN
1	J	661	LEU
1	K	86	GLU
1	K	105	LEU
1	K	151	VAL
1	K	211	VAL
1	K	217	VAL

Continued on next page...

Continued from previous page...

Mol	Chain	Res	Type
1	K	253	LEU
1	K	445	LEU
1	K	494	THR
1	K	521	ILE
1	K	541	LEU
1	K	591	SER
1	K	790	HIS
1	L	86	GLU
1	L	113	HIS
1	L	151	VAL
1	L	164	THR
1	L	217	VAL
1	L	253	LEU
1	L	269	VAL
1	L	278	VAL
1	L	323	GLU
1	L	332	GLU
1	L	388	THR
1	L	390	MET
1	L	445	LEU
1	L	494	THR
1	L	515	GLU
1	L	571	THR
1	L	602	LEU
1	L	622	THR
1	L	649	ASN
1	L	660	PHE
1	L	731	THR
1	L	732	SER
1	L	733	GLN
1	L	734	LEU
1	M	151	VAL
1	M	253	LEU
1	M	269	VAL
1	M	445	LEU
1	M	494	THR
1	M	509	SER
1	M	521	ILE
1	M	541	LEU
1	M	623	MET
1	M	660	PHE
1	M	775	THR

Continued on next page...

Continued from previous page...

Mol	Chain	Res	Type
1	M	790	HIS
1	N	86	GLU
1	N	105	LEU
1	N	138	ARG
1	N	151	VAL
1	N	211	VAL
1	N	253	LEU
1	N	269	VAL
1	N	278	VAL
1	N	318	ASN
1	N	332	GLU
1	N	426	GLU
1	N	445	LEU
1	N	521	ILE
1	N	522	MET
1	N	541	LEU
1	N	576	LEU
1	N	591	SER
1	N	623	MET
1	N	660	PHE
1	N	775	THR
1	O	86	GLU
1	O	113	HIS
1	O	151	VAL
1	O	253	LEU
1	O	293	LEU
1	O	515	GLU
1	O	591	SER
1	O	623	MET
1	O	759	TYR
1	P	151	VAL
1	P	211	VAL
1	P	217	VAL
1	P	269	VAL
1	P	323	GLU
1	P	364	LEU
1	P	445	LEU
1	P	541	LEU
1	P	567	ASP
1	P	591	SER
1	P	596	MET
1	P	623	MET

Continued on next page...

Continued from previous page...

Mol	Chain	Res	Type
1	P	726	ASP

Sometimes sidechains can be flipped to improve hydrogen bonding and reduce clashes. All (104) such sidechains are listed below:

Mol	Chain	Res	Type
1	A	76	GLN
1	A	318	ASN
1	A	434	GLN
1	A	483	GLN
1	A	545	ASN
1	A	625	ASN
1	A	756	ASN
1	A	773	ASN
1	A	833	GLN
1	B	37	HIS
1	B	76	GLN
1	B	479	HIS
1	B	544	GLN
1	B	587	HIS
1	B	630	HIS
1	B	649	ASN
1	B	773	ASN
1	C	76	GLN
1	C	98	GLN
1	C	318	ASN
1	C	349	HIS
1	C	434	GLN
1	C	483	GLN
1	C	587	HIS
1	C	625	ASN
1	C	630	HIS
1	D	76	GLN
1	D	98	GLN
1	D	111	HIS
1	D	544	GLN
1	D	587	HIS
1	D	625	ASN
1	D	630	HIS
1	D	649	ASN
1	D	755	HIS
1	D	758	GLN
1	D	773	ASN

Continued on next page...

Continued from previous page...

Mol	Chain	Res	Type
1	E	76	GLN
1	E	318	ASN
1	E	483	GLN
1	E	546	ASN
1	E	625	ASN
1	E	630	HIS
1	E	651	ASN
1	E	675	ASN
1	F	76	GLN
1	F	349	HIS
1	F	544	GLN
1	F	587	HIS
1	F	735	GLN
1	F	790	HIS
1	G	76	GLN
1	G	98	GLN
1	G	434	GLN
1	G	625	ASN
1	G	641	HIS
1	G	705	HIS
1	H	76	GLN
1	H	98	GLN
1	H	483	GLN
1	H	587	HIS
1	H	641	HIS
1	H	767	HIS
1	H	790	HIS
1	I	76	GLN
1	I	483	GLN
1	I	546	ASN
1	I	587	HIS
1	I	625	ASN
1	I	649	ASN
1	I	773	ASN
1	J	76	GLN
1	J	625	ASN
1	J	630	HIS
1	K	76	GLN
1	K	587	HIS
1	L	76	GLN
1	L	479	HIS
1	L	483	GLN

Continued on next page...

Continued from previous page...

Mol	Chain	Res	Type
1	L	545	ASN
1	L	641	HIS
1	L	649	ASN
1	L	675	ASN
1	L	756	ASN
1	L	773	ASN
1	L	882	HIS
1	L	889	GLN
1	M	479	HIS
1	M	548	ASN
1	M	756	ASN
1	N	548	ASN
1	N	625	ASN
1	N	630	HIS
1	N	773	ASN
1	O	76	GLN
1	O	380	GLN
1	O	625	ASN
1	O	630	HIS
1	P	76	GLN
1	P	111	HIS
1	P	625	ASN
1	P	630	HIS
1	P	649	ASN
1	P	889	GLN

5.3.3 RNA ⓘ

There are no RNA molecules in this entry.

5.4 Non-standard residues in protein, DNA, RNA chains ⓘ

There are no non-standard protein/DNA/RNA residues in this entry.

5.5 Carbohydrates ⓘ

There are no oligosaccharides in this entry.

5.6 Ligand geometry

16 ligands are modelled in this entry.

In the following table, the Counts columns list the number of bonds (or angles) for which Mogul statistics could be retrieved, the number of bonds (or angles) that are observed in the model and the number of bonds (or angles) that are defined in the Chemical Component Dictionary. The Link column lists molecule types, if any, to which the group is linked. The Z score for a bond length (or angle) is the number of standard deviations the observed value is removed from the expected value. A bond length (or angle) with $|Z| > 2$ is considered an outlier worth inspection. RMSZ is the root-mean-square of all Z scores of the bond lengths (or angles).

Mol	Type	Chain	Res	Link	Bond lengths			Bond angles		
					Counts	RMSZ	$\# Z > 2$	Counts	RMSZ	$\# Z > 2$
2	ATP	B	1001	-	26,33,33	0.61	0	31,52,52	0.81	2 (6%)
2	ATP	M	1001	-	26,33,33	0.60	0	31,52,52	0.81	2 (6%)
2	ATP	O	1001	-	26,33,33	0.61	0	31,52,52	0.81	2 (6%)
2	ATP	I	1001	-	26,33,33	0.61	0	31,52,52	0.81	2 (6%)
2	ATP	F	1001	-	26,33,33	0.61	0	31,52,52	0.81	2 (6%)
2	ATP	K	1001	-	26,33,33	0.61	0	31,52,52	0.81	2 (6%)
2	ATP	L	1001	-	26,33,33	0.61	0	31,52,52	0.81	2 (6%)
2	ATP	N	1001	-	26,33,33	0.62	0	31,52,52	0.80	2 (6%)
2	ATP	C	1001	-	26,33,33	0.61	0	31,52,52	0.80	2 (6%)
2	ATP	P	1001	-	26,33,33	0.60	0	31,52,52	0.81	2 (6%)
2	ATP	D	1001	-	26,33,33	0.61	0	31,52,52	0.81	2 (6%)
2	ATP	J	1001	-	26,33,33	0.61	0	31,52,52	0.81	2 (6%)
2	ATP	A	1001	-	26,33,33	0.61	0	31,52,52	0.81	2 (6%)
2	ATP	G	1001	-	26,33,33	0.61	0	31,52,52	0.81	2 (6%)
2	ATP	H	1001	-	26,33,33	0.62	0	31,52,52	0.81	2 (6%)
2	ATP	E	1001	-	26,33,33	0.61	0	31,52,52	0.80	2 (6%)

In the following table, the Chirals column lists the number of chiral outliers, the number of chiral centers analysed, the number of these observed in the model and the number defined in the Chemical Component Dictionary. Similar counts are reported in the Torsion and Rings columns. '-' means no outliers of that kind were identified.

Mol	Type	Chain	Res	Link	Chirals	Torsions	Rings
2	ATP	B	1001	-	-	5/18/38/38	0/3/3/3
2	ATP	M	1001	-	-	5/18/38/38	0/3/3/3
2	ATP	O	1001	-	-	5/18/38/38	0/3/3/3
2	ATP	I	1001	-	-	5/18/38/38	0/3/3/3

Continued on next page...

Continued from previous page...

Mol	Type	Chain	Res	Link	Chirals	Torsions	Rings
2	ATP	F	1001	-	-	5/18/38/38	0/3/3/3
2	ATP	K	1001	-	-	5/18/38/38	0/3/3/3
2	ATP	L	1001	-	-	5/18/38/38	0/3/3/3
2	ATP	N	1001	-	-	5/18/38/38	0/3/3/3
2	ATP	C	1001	-	-	5/18/38/38	0/3/3/3
2	ATP	P	1001	-	-	7/18/38/38	0/3/3/3
2	ATP	D	1001	-	-	5/18/38/38	0/3/3/3
2	ATP	J	1001	-	-	5/18/38/38	0/3/3/3
2	ATP	A	1001	-	-	6/18/38/38	0/3/3/3
2	ATP	G	1001	-	-	7/18/38/38	0/3/3/3
2	ATP	H	1001	-	-	5/18/38/38	0/3/3/3
2	ATP	E	1001	-	-	5/18/38/38	0/3/3/3

There are no bond length outliers.

All (32) bond angle outliers are listed below:

Mol	Chain	Res	Type	Atoms	Z	Observed(°)	Ideal(°)
2	L	1001	ATP	C5-C6-N6	2.30	123.84	120.35
2	J	1001	ATP	C5-C6-N6	2.29	123.84	120.35
2	F	1001	ATP	C5-C6-N6	2.29	123.83	120.35
2	E	1001	ATP	C5-C6-N6	2.28	123.82	120.35
2	A	1001	ATP	C5-C6-N6	2.28	123.82	120.35
2	D	1001	ATP	C5-C6-N6	2.28	123.81	120.35
2	G	1001	ATP	C5-C6-N6	2.28	123.81	120.35
2	M	1001	ATP	C5-C6-N6	2.27	123.81	120.35
2	P	1001	ATP	C5-C6-N6	2.27	123.80	120.35
2	O	1001	ATP	C5-C6-N6	2.27	123.80	120.35
2	H	1001	ATP	C5-C6-N6	2.27	123.80	120.35
2	B	1001	ATP	C5-C6-N6	2.26	123.78	120.35
2	I	1001	ATP	C5-C6-N6	2.25	123.78	120.35
2	C	1001	ATP	C5-C6-N6	2.25	123.78	120.35
2	K	1001	ATP	C5-C6-N6	2.25	123.77	120.35
2	N	1001	ATP	C5-C6-N6	2.24	123.76	120.35
2	I	1001	ATP	PB-O3B-PG	2.05	139.86	132.83
2	M	1001	ATP	PB-O3B-PG	2.05	139.86	132.83
2	O	1001	ATP	PB-O3B-PG	2.05	139.85	132.83
2	N	1001	ATP	PB-O3B-PG	2.04	139.84	132.83
2	C	1001	ATP	PB-O3B-PG	2.04	139.82	132.83
2	B	1001	ATP	PB-O3B-PG	2.04	139.81	132.83

Continued on next page...

Continued from previous page...

Mol	Chain	Res	Type	Atoms	Z	Observed(°)	Ideal(°)
2	P	1001	ATP	PB-O3B-PG	2.03	139.81	132.83
2	L	1001	ATP	PB-O3B-PG	2.03	139.80	132.83
2	F	1001	ATP	PB-O3B-PG	2.03	139.80	132.83
2	H	1001	ATP	PB-O3B-PG	2.03	139.80	132.83
2	J	1001	ATP	PB-O3B-PG	2.03	139.80	132.83
2	K	1001	ATP	PB-O3B-PG	2.03	139.79	132.83
2	D	1001	ATP	PB-O3B-PG	2.03	139.79	132.83
2	G	1001	ATP	PB-O3B-PG	2.03	139.78	132.83
2	E	1001	ATP	PB-O3B-PG	2.03	139.78	132.83
2	A	1001	ATP	PB-O3B-PG	2.02	139.77	132.83

There are no chirality outliers.

All (85) torsion outliers are listed below:

Mol	Chain	Res	Type	Atoms
2	A	1001	ATP	PB-O3B-PG-O2G
2	B	1001	ATP	PB-O3B-PG-O2G
2	C	1001	ATP	PB-O3B-PG-O2G
2	D	1001	ATP	PB-O3B-PG-O2G
2	E	1001	ATP	PB-O3B-PG-O2G
2	F	1001	ATP	PB-O3B-PG-O2G
2	G	1001	ATP	PB-O3B-PG-O2G
2	H	1001	ATP	PB-O3B-PG-O2G
2	I	1001	ATP	PB-O3B-PG-O2G
2	J	1001	ATP	PB-O3B-PG-O2G
2	K	1001	ATP	PB-O3B-PG-O2G
2	L	1001	ATP	PB-O3B-PG-O2G
2	M	1001	ATP	PB-O3B-PG-O2G
2	N	1001	ATP	PB-O3B-PG-O2G
2	O	1001	ATP	PB-O3B-PG-O2G
2	P	1001	ATP	PB-O3B-PG-O2G
2	A	1001	ATP	C3'-C4'-C5'-O5'
2	G	1001	ATP	C3'-C4'-C5'-O5'
2	L	1001	ATP	C3'-C4'-C5'-O5'
2	A	1001	ATP	O4'-C4'-C5'-O5'
2	C	1001	ATP	O4'-C4'-C5'-O5'
2	D	1001	ATP	O4'-C4'-C5'-O5'
2	F	1001	ATP	O4'-C4'-C5'-O5'
2	G	1001	ATP	O4'-C4'-C5'-O5'
2	H	1001	ATP	O4'-C4'-C5'-O5'
2	I	1001	ATP	O4'-C4'-C5'-O5'
2	J	1001	ATP	O4'-C4'-C5'-O5'

Continued on next page...

Continued from previous page...

Mol	Chain	Res	Type	Atoms
2	K	1001	ATP	O4'-C4'-C5'-O5'
2	L	1001	ATP	O4'-C4'-C5'-O5'
2	M	1001	ATP	O4'-C4'-C5'-O5'
2	O	1001	ATP	O4'-C4'-C5'-O5'
2	P	1001	ATP	O4'-C4'-C5'-O5'
2	B	1001	ATP	O4'-C4'-C5'-O5'
2	B	1001	ATP	C3'-C4'-C5'-O5'
2	C	1001	ATP	C3'-C4'-C5'-O5'
2	E	1001	ATP	O4'-C4'-C5'-O5'
2	E	1001	ATP	C3'-C4'-C5'-O5'
2	F	1001	ATP	C3'-C4'-C5'-O5'
2	J	1001	ATP	C3'-C4'-C5'-O5'
2	M	1001	ATP	C3'-C4'-C5'-O5'
2	N	1001	ATP	O4'-C4'-C5'-O5'
2	N	1001	ATP	C3'-C4'-C5'-O5'
2	P	1001	ATP	C3'-C4'-C5'-O5'
2	B	1001	ATP	PB-O3B-PG-O1G
2	N	1001	ATP	PB-O3B-PG-O1G
2	D	1001	ATP	C3'-C4'-C5'-O5'
2	H	1001	ATP	C3'-C4'-C5'-O5'
2	I	1001	ATP	C3'-C4'-C5'-O5'
2	K	1001	ATP	C3'-C4'-C5'-O5'
2	O	1001	ATP	C3'-C4'-C5'-O5'
2	A	1001	ATP	PB-O3B-PG-O1G
2	C	1001	ATP	PB-O3B-PG-O1G
2	E	1001	ATP	PB-O3B-PG-O1G
2	G	1001	ATP	PB-O3B-PG-O1G
2	K	1001	ATP	PB-O3B-PG-O1G
2	P	1001	ATP	PG-O3B-PB-O1B
2	B	1001	ATP	C4'-C5'-O5'-PA
2	C	1001	ATP	C4'-C5'-O5'-PA
2	D	1001	ATP	C4'-C5'-O5'-PA
2	F	1001	ATP	C4'-C5'-O5'-PA
2	H	1001	ATP	C4'-C5'-O5'-PA
2	I	1001	ATP	C4'-C5'-O5'-PA
2	J	1001	ATP	C4'-C5'-O5'-PA
2	K	1001	ATP	C4'-C5'-O5'-PA
2	L	1001	ATP	C4'-C5'-O5'-PA
2	M	1001	ATP	C4'-C5'-O5'-PA
2	N	1001	ATP	C4'-C5'-O5'-PA
2	O	1001	ATP	C4'-C5'-O5'-PA
2	P	1001	ATP	C4'-C5'-O5'-PA

Continued on next page...

Continued from previous page...

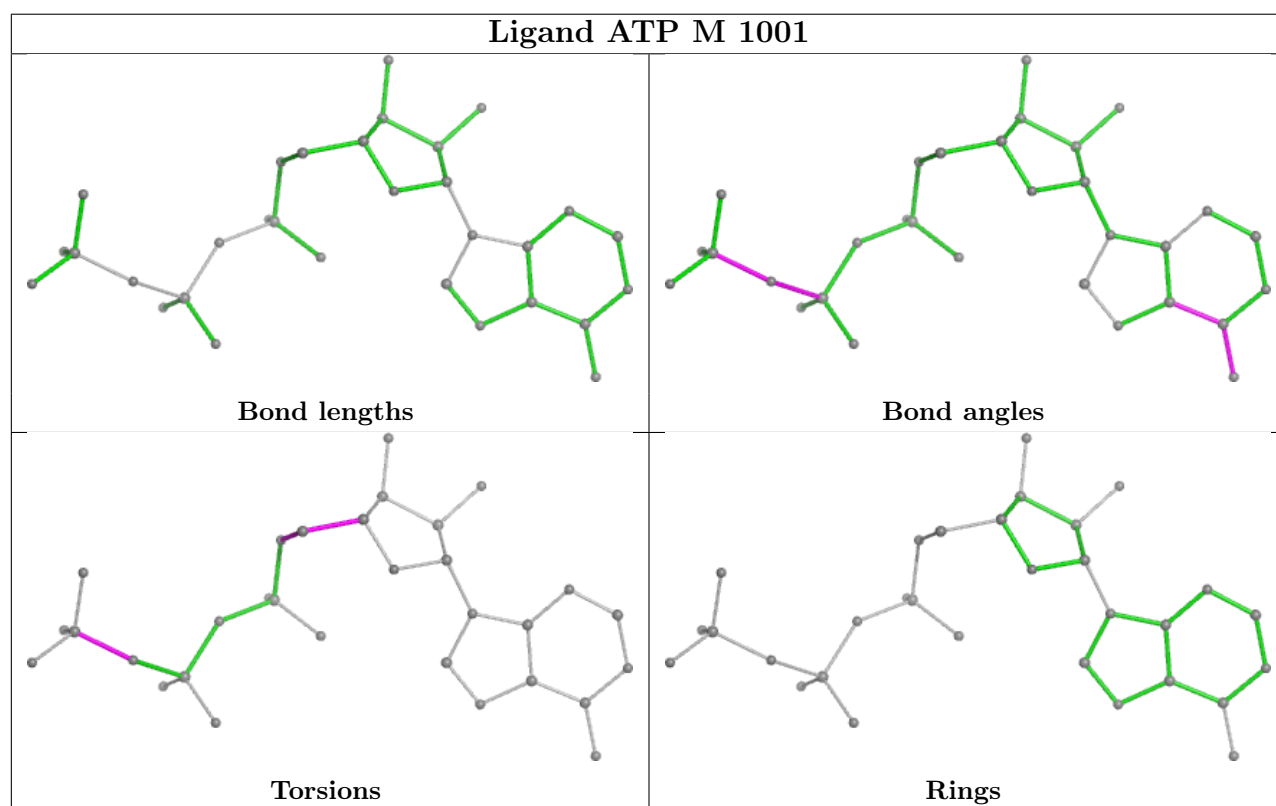
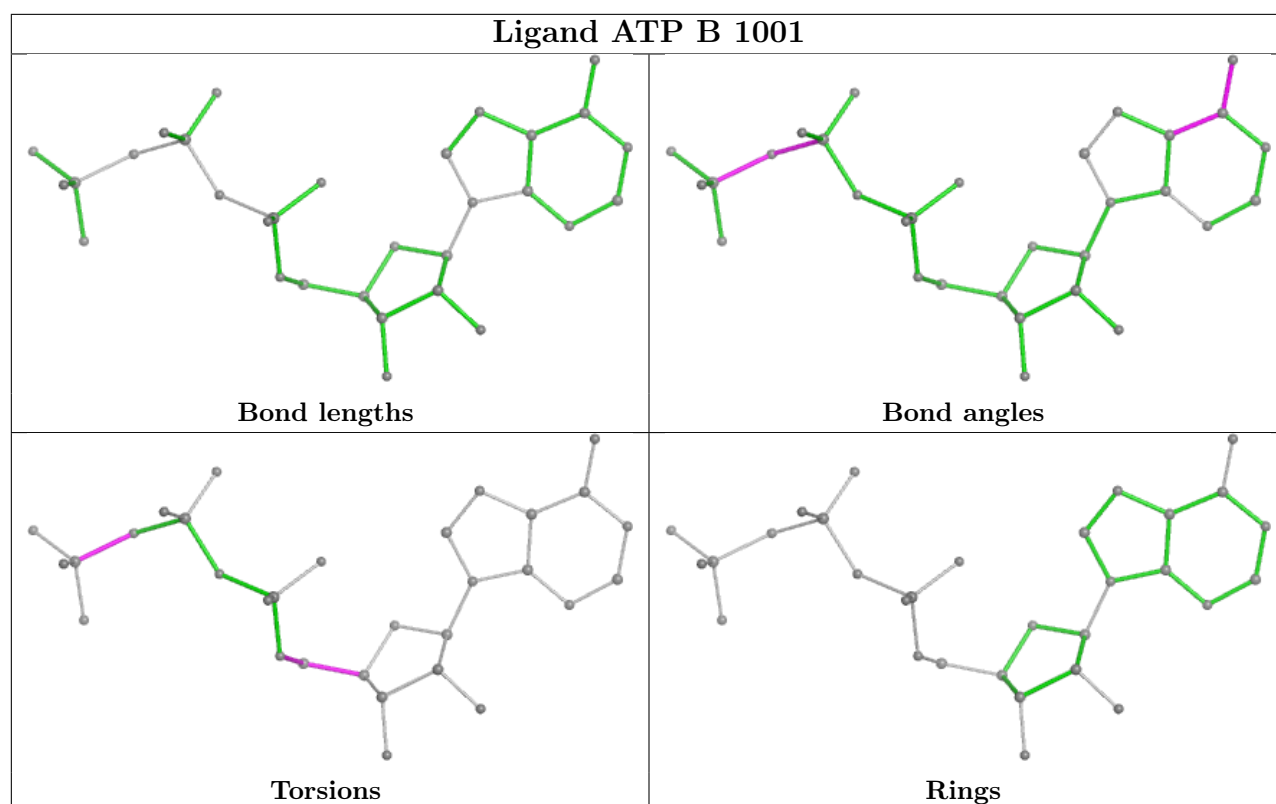
Mol	Chain	Res	Type	Atoms
2	A	1001	ATP	C4'-C5'-O5'-PA
2	E	1001	ATP	C4'-C5'-O5'-PA
2	G	1001	ATP	C4'-C5'-O5'-PA
2	D	1001	ATP	PB-O3B-PG-O1G
2	F	1001	ATP	PB-O3B-PG-O1G
2	H	1001	ATP	PB-O3B-PG-O1G
2	J	1001	ATP	PB-O3B-PG-O1G
2	L	1001	ATP	PB-O3B-PG-O1G
2	M	1001	ATP	PB-O3B-PG-O1G
2	O	1001	ATP	PB-O3B-PG-O1G
2	P	1001	ATP	PG-O3B-PB-O2B
2	I	1001	ATP	PB-O3B-PG-O1G
2	A	1001	ATP	PG-O3B-PB-O1B
2	G	1001	ATP	PG-O3B-PB-O1B
2	G	1001	ATP	PG-O3B-PB-O2B
2	P	1001	ATP	PB-O3B-PG-O1G

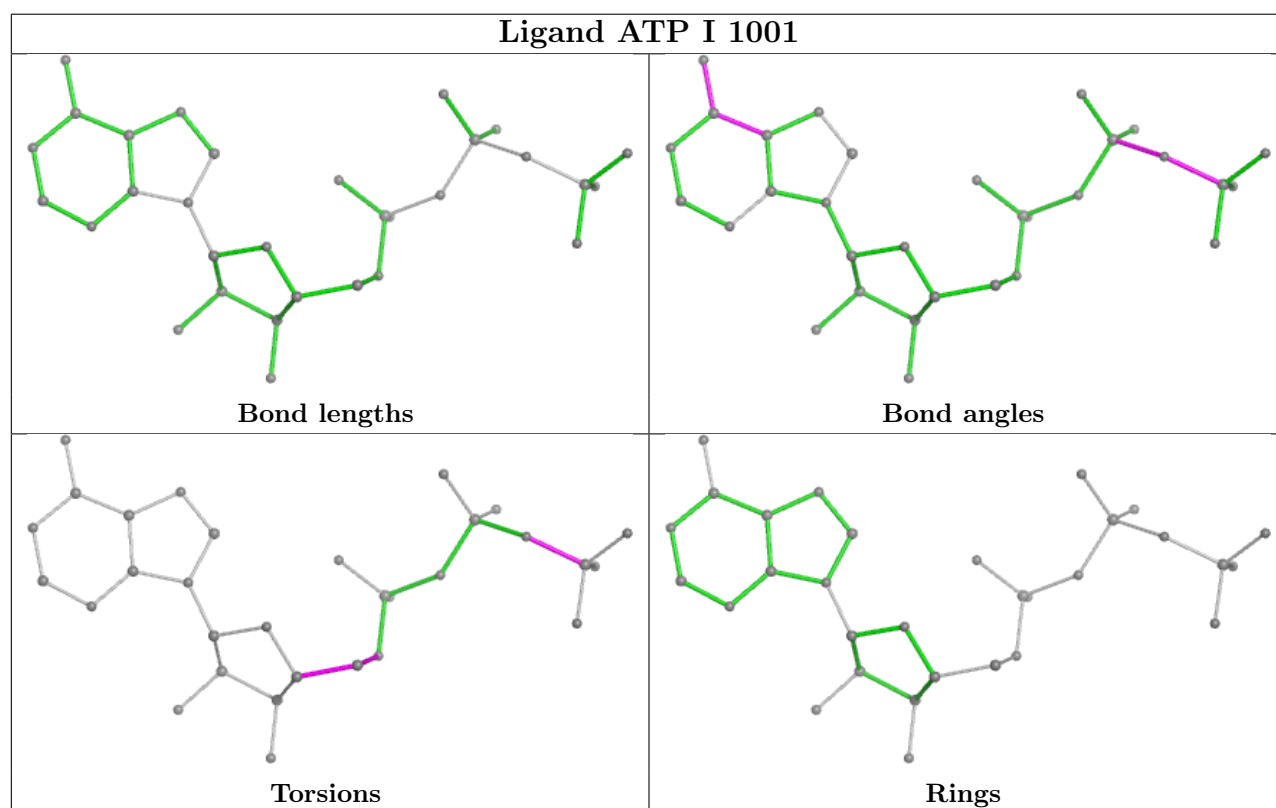
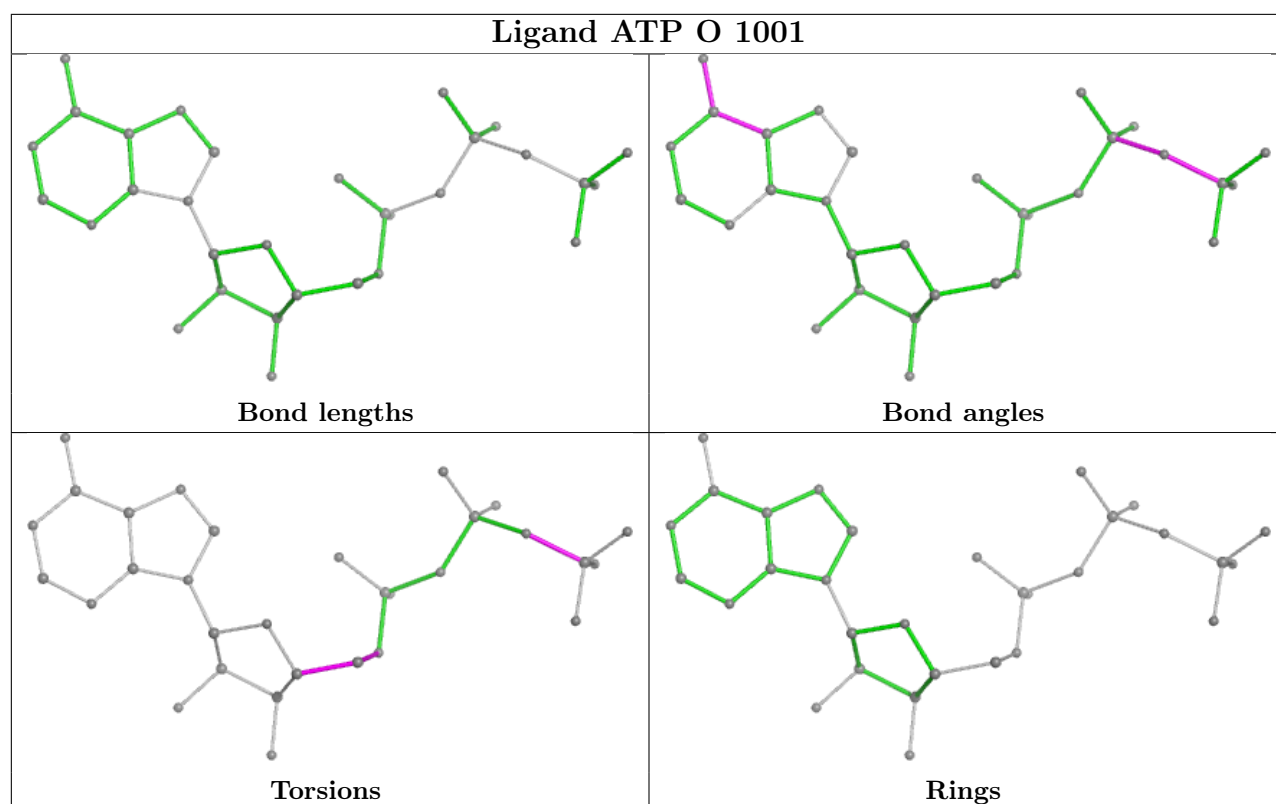
There are no ring outliers.

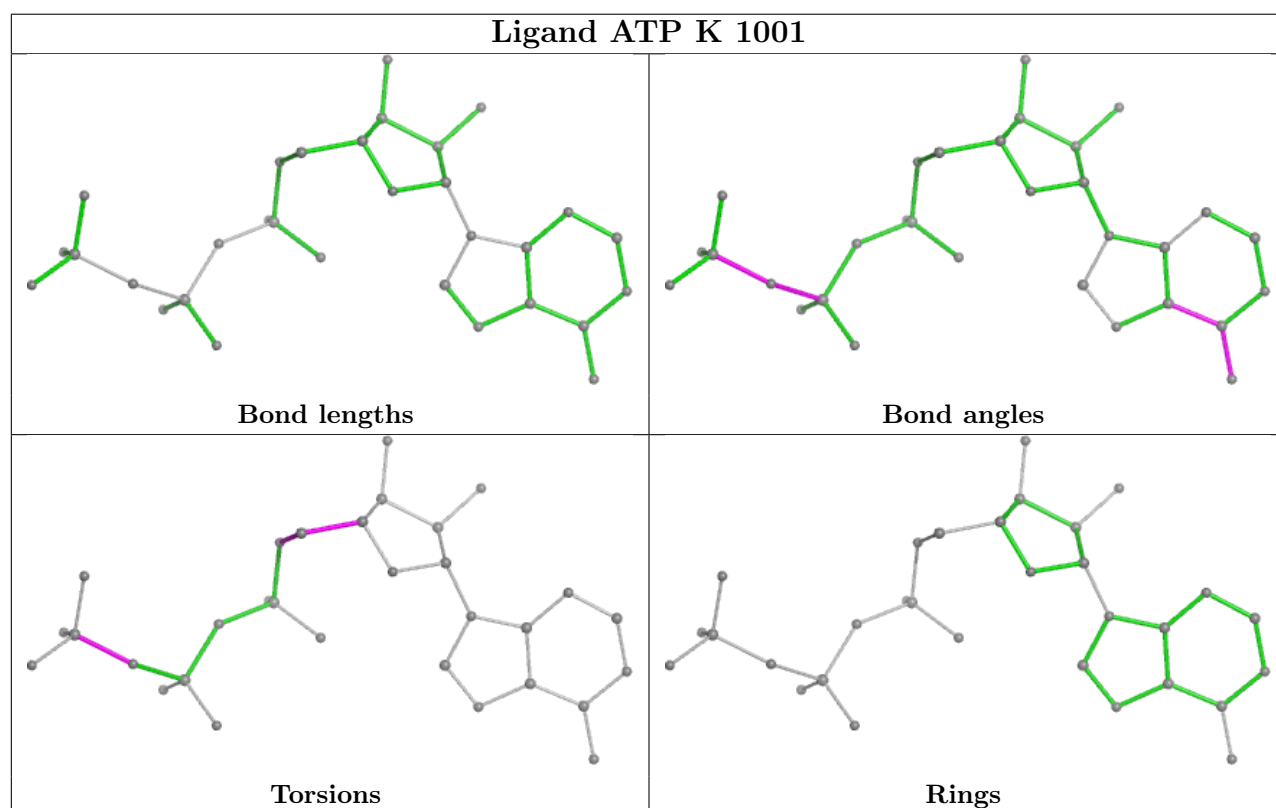
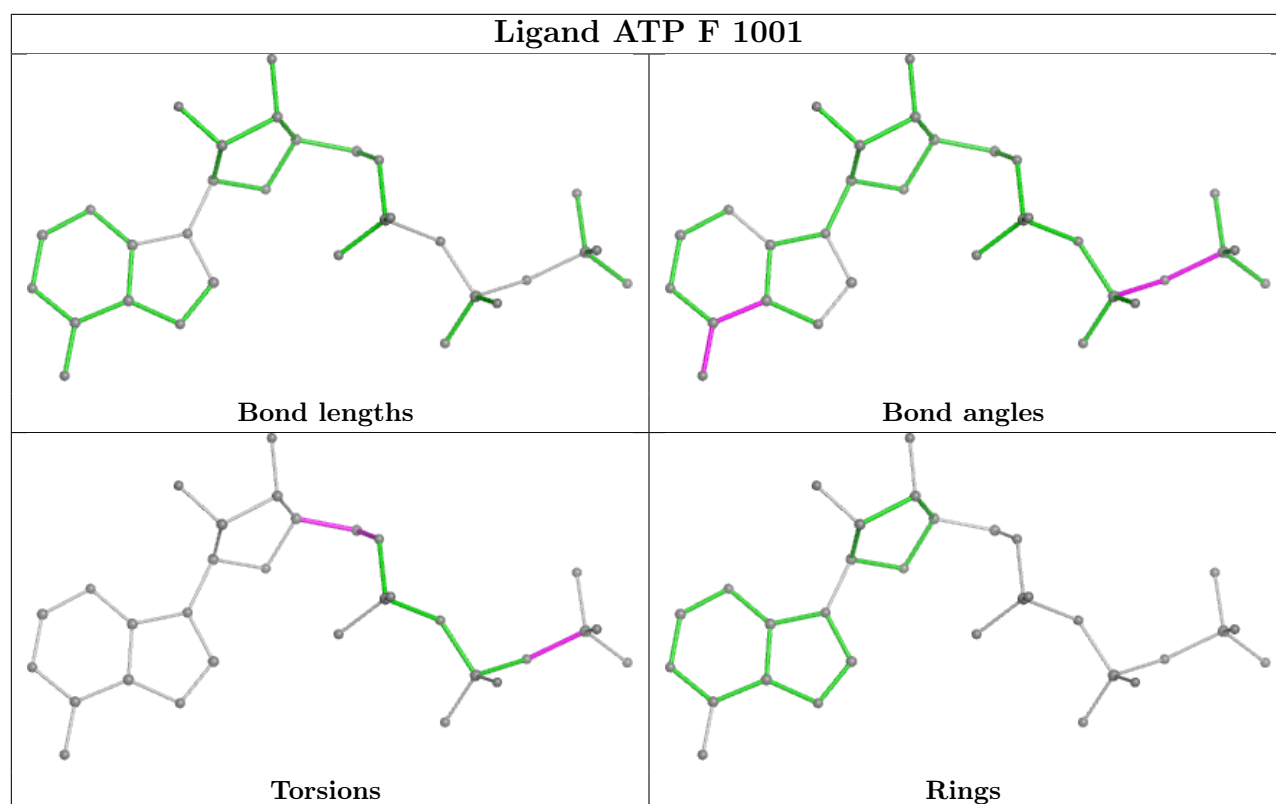
8 monomers are involved in 9 short contacts:

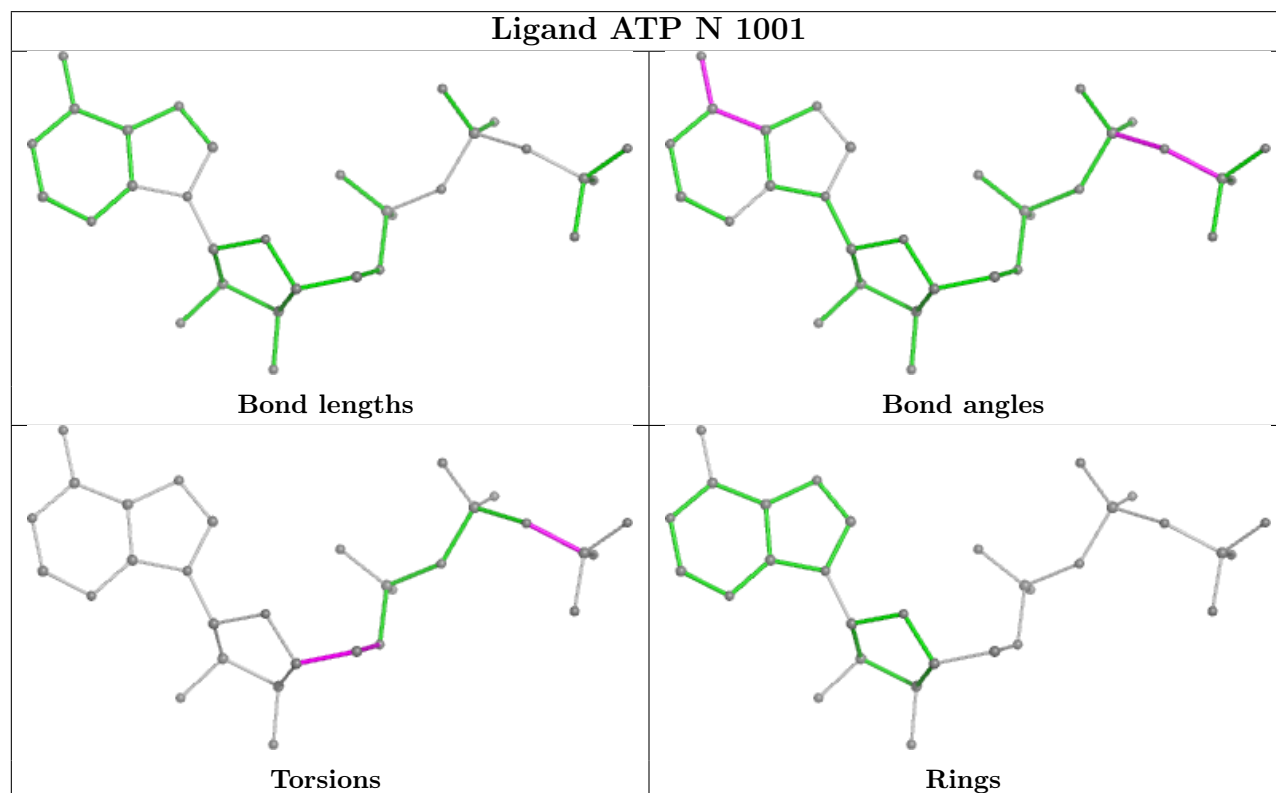
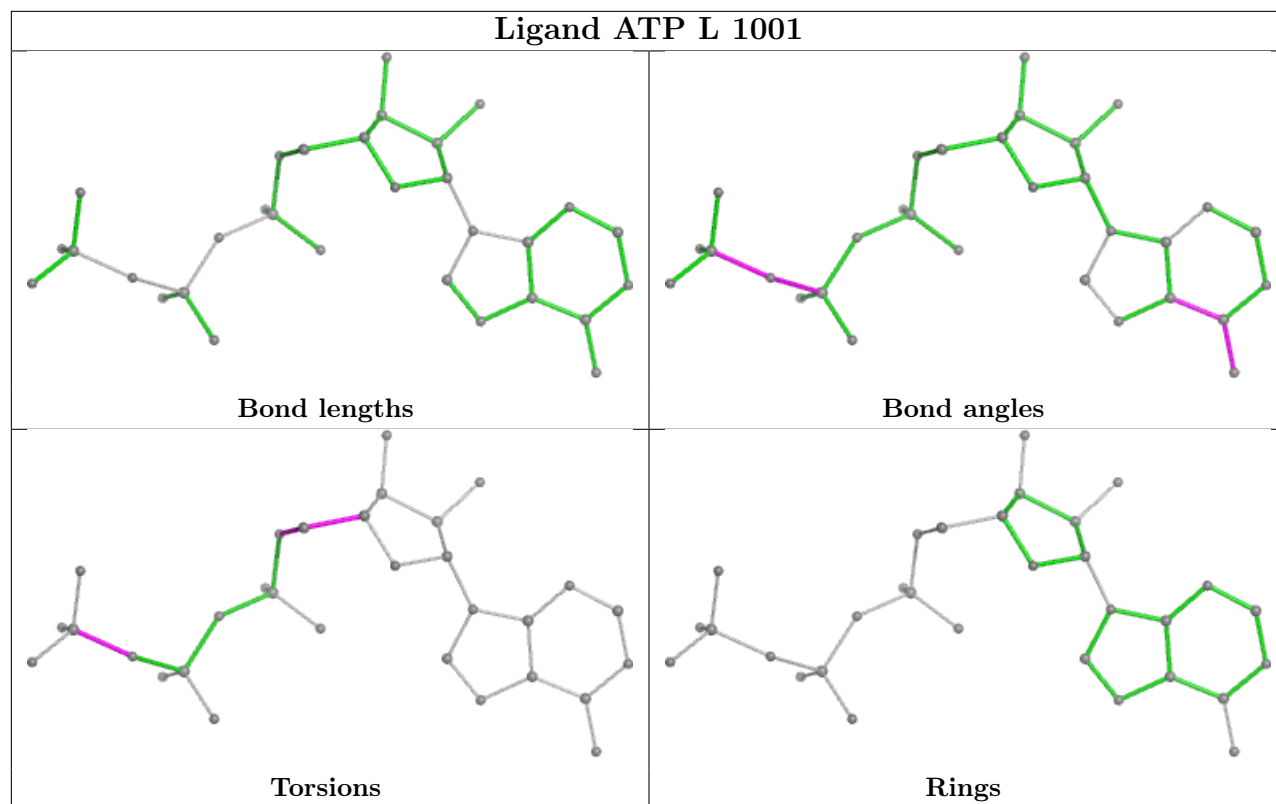
Mol	Chain	Res	Type	Clashes	Symm-Clashes
2	B	1001	ATP	1	0
2	L	1001	ATP	1	0
2	P	1001	ATP	2	0
2	J	1001	ATP	1	0
2	A	1001	ATP	1	0
2	G	1001	ATP	1	0
2	H	1001	ATP	1	0
2	E	1001	ATP	1	0

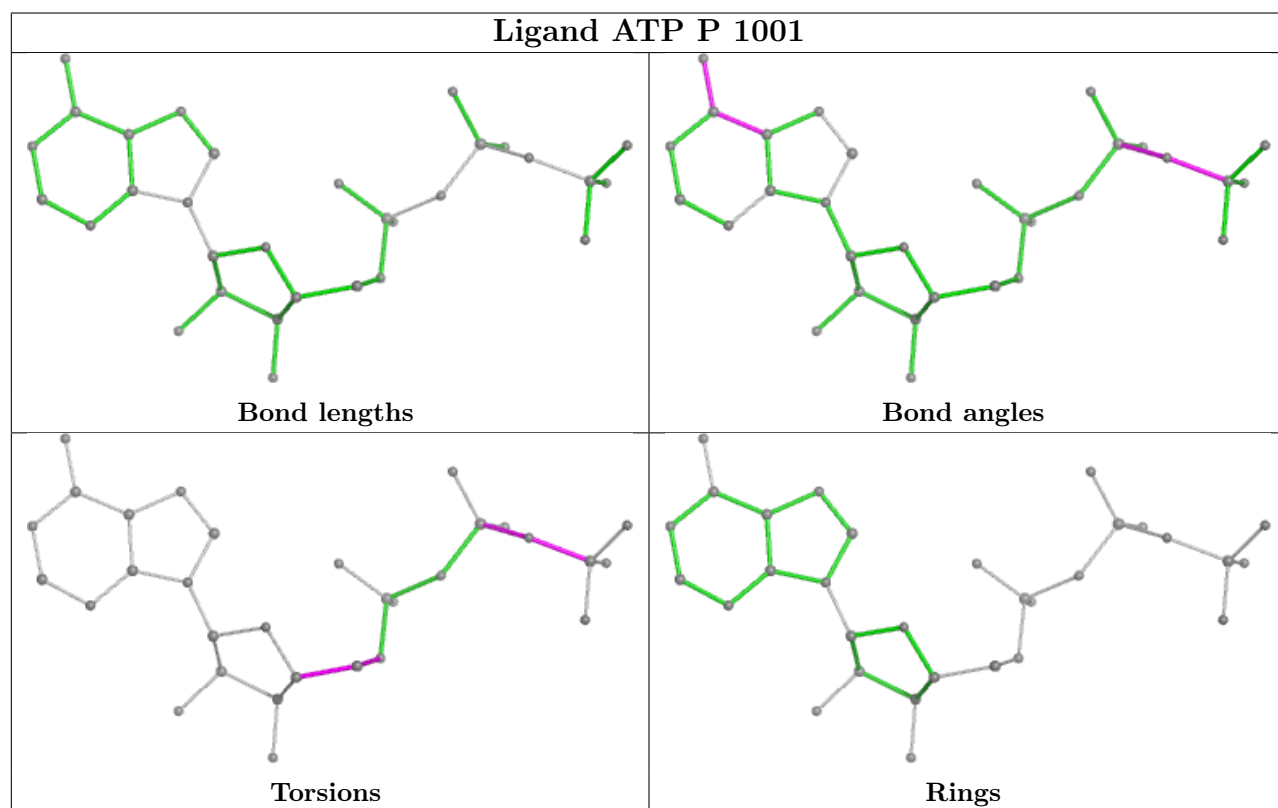
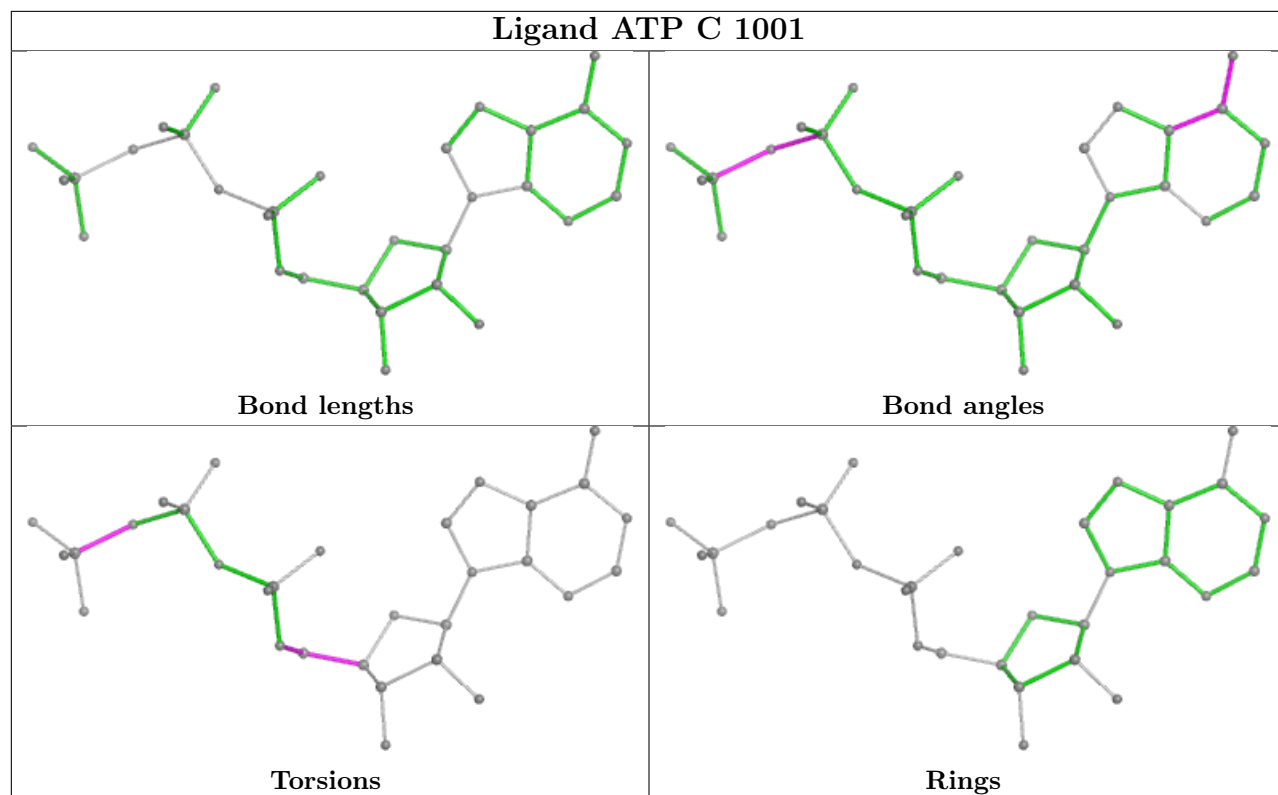
The following is a two-dimensional graphical depiction of Mogul quality analysis of bond lengths, bond angles, torsion angles, and ring geometry for all instances of the Ligand of Interest. In addition, ligands with molecular weight > 250 and outliers as shown on the validation Tables will also be included. For torsion angles, if less than 5% of the Mogul distribution of torsion angles is within 10 degrees of the torsion angle in question, then that torsion angle is considered an outlier. Any bond that is central to one or more torsion angles identified as an outlier by Mogul will be highlighted in the graph. For rings, the root-mean-square deviation (RMSD) between the ring in question and similar rings identified by Mogul is calculated over all ring torsion angles. If the average RMSD is greater than 60 degrees and the minimal RMSD between the ring in question and any Mogul-identified rings is also greater than 60 degrees, then that ring is considered an outlier. The outliers are highlighted in purple. The color gray indicates Mogul did not find sufficient equivalents in the CSD to analyse the geometry.

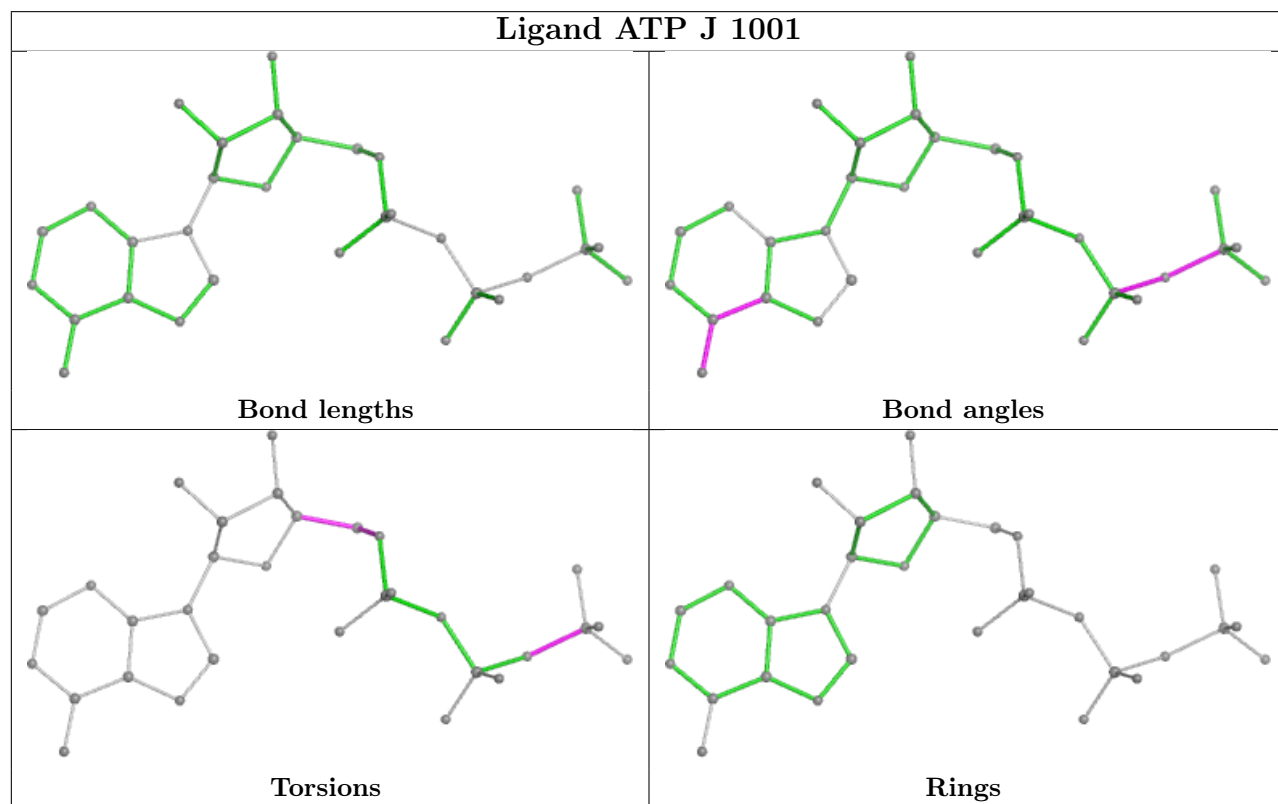
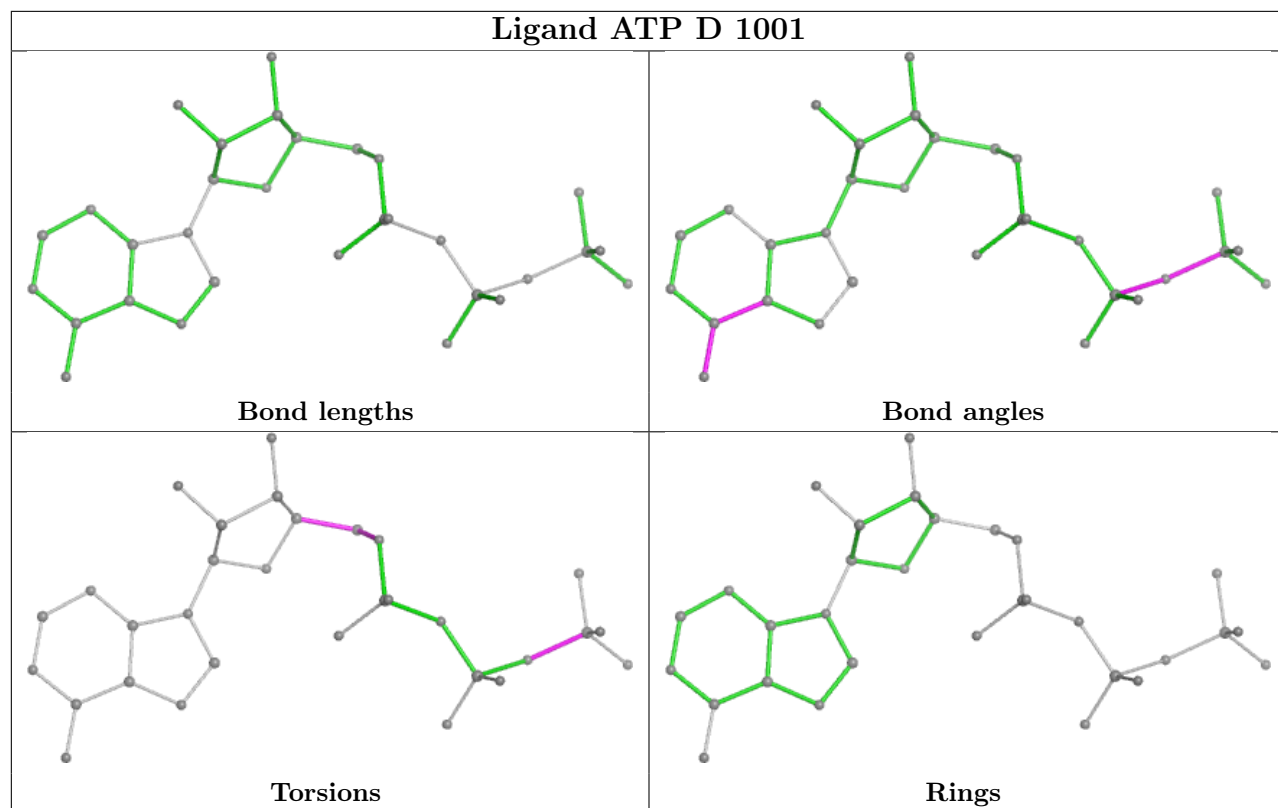


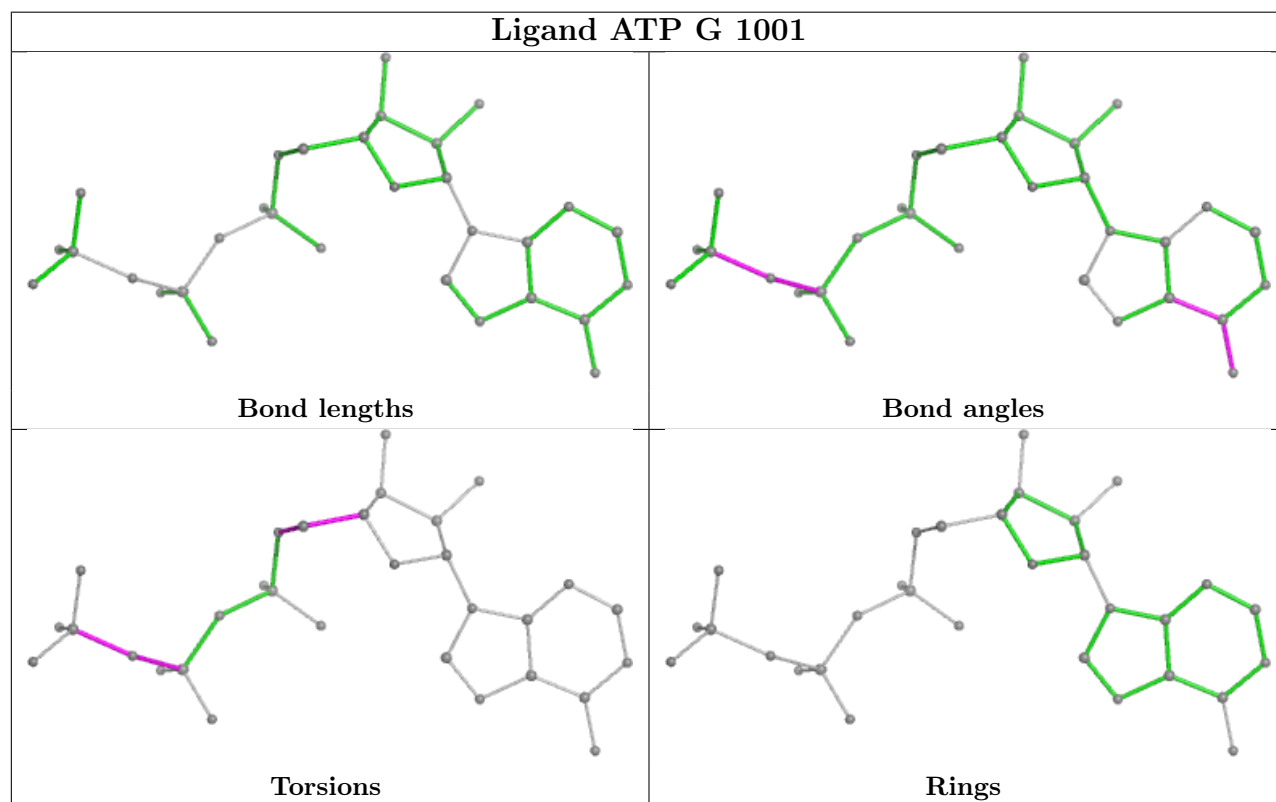
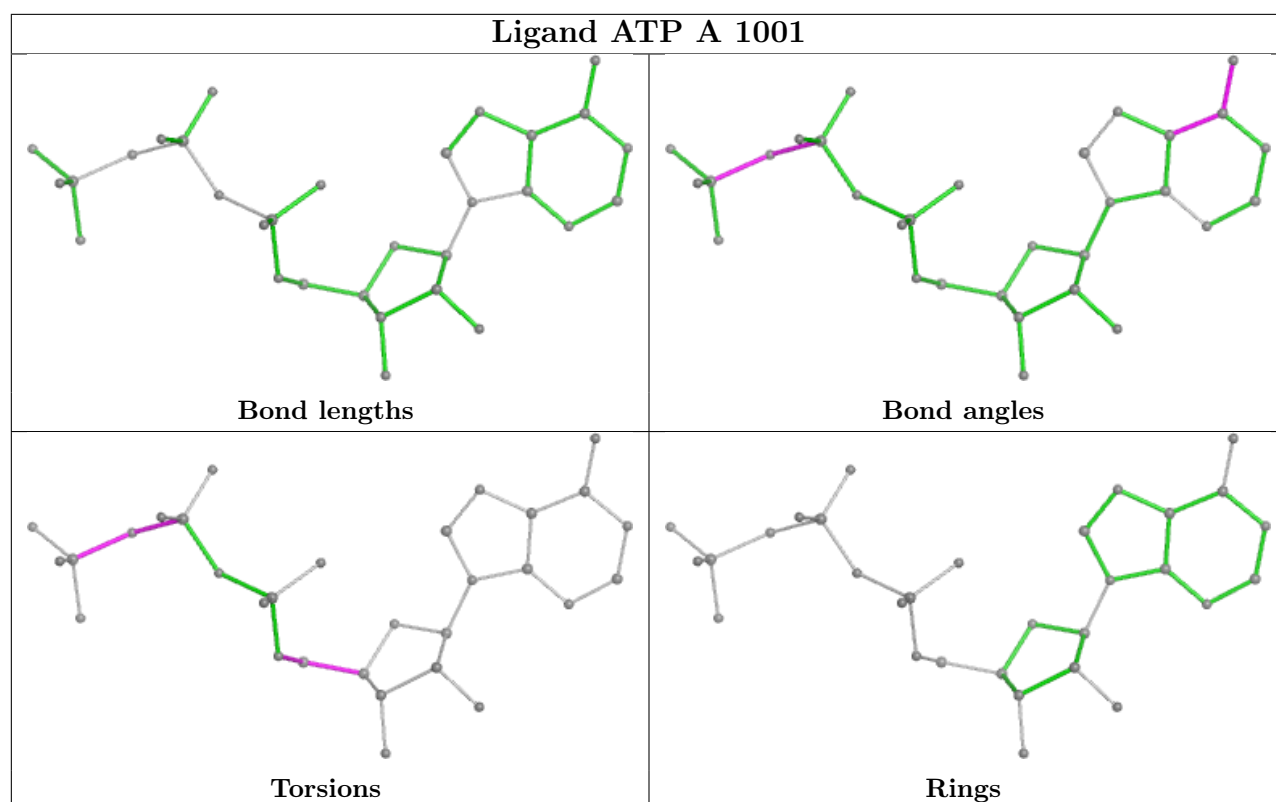


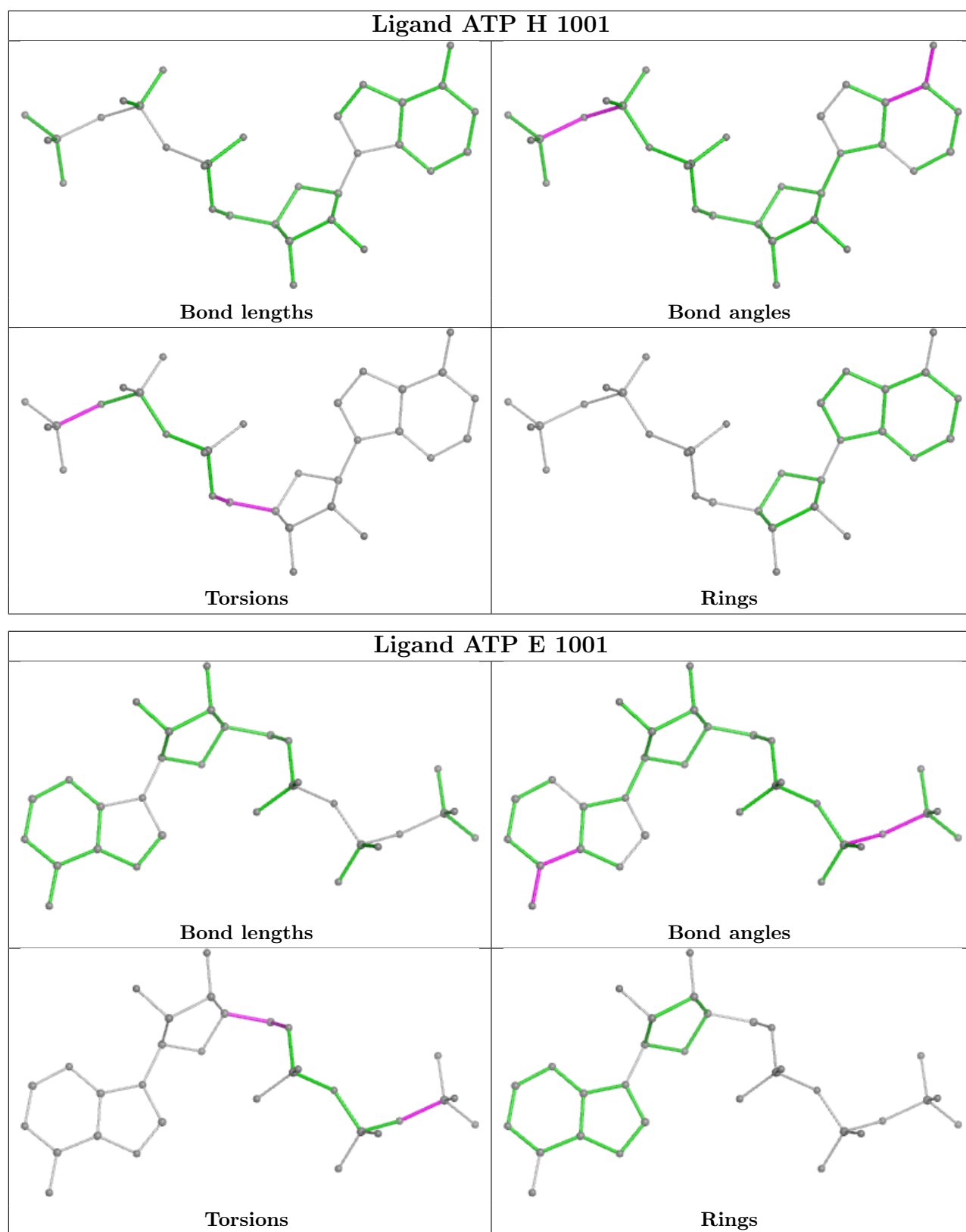












5.7 Other polymers ⓘ

There are no such residues in this entry.

5.8 Polymer linkage issues ⓘ

There are no chain breaks in this entry.

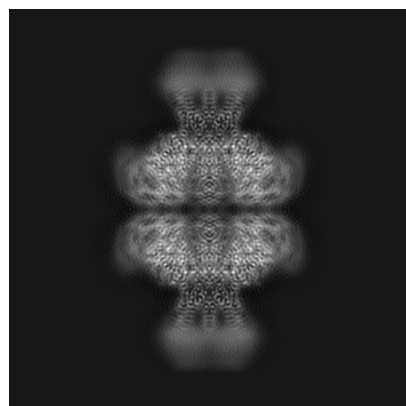
6 Map visualisation [i](#)

This section contains visualisations of the EMDB entry EMD-51910. These allow visual inspection of the internal detail of the map and identification of artifacts.

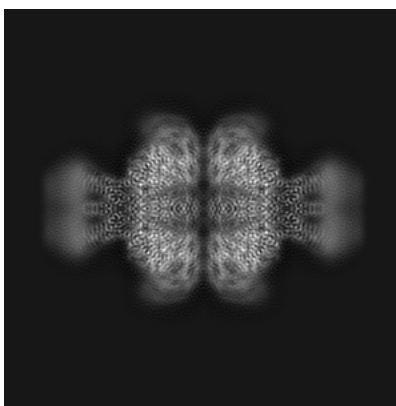
Images derived from a raw map, generated by summing the deposited half-maps, are presented below the corresponding image components of the primary map to allow further visual inspection and comparison with those of the primary map.

6.1 Orthogonal projections [i](#)

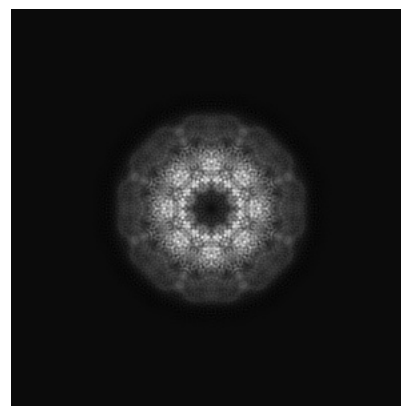
6.1.1 Primary map



X

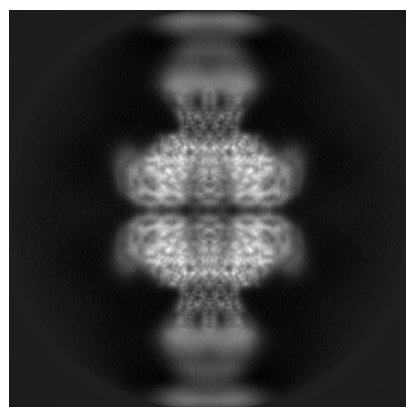


Y

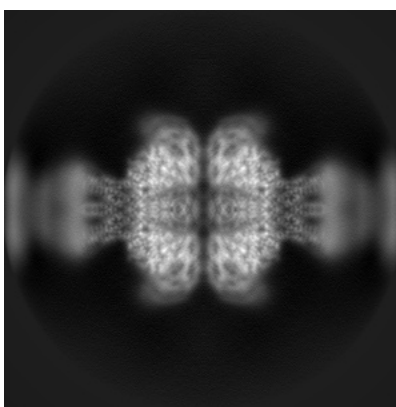


Z

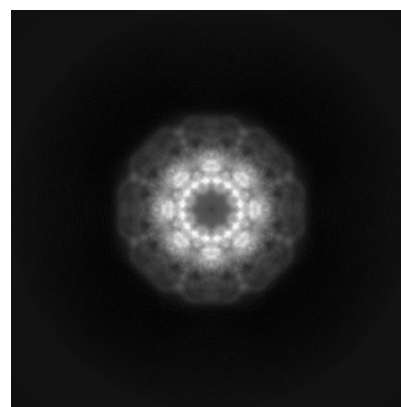
6.1.2 Raw map



X



Y

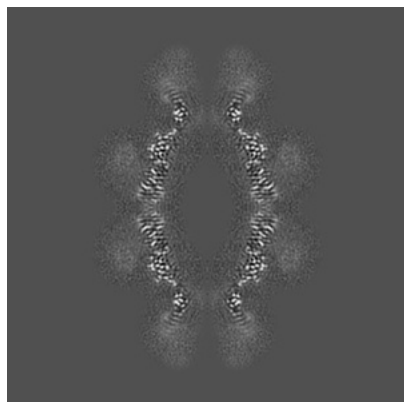


Z


The images above show the map projected in three orthogonal directions.

6.2 Central slices [i](#)


6.2.1 Primary map



X Index: 256

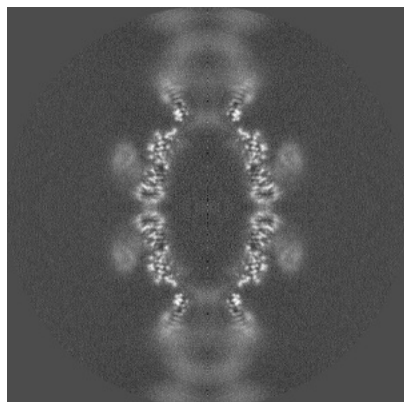


Y Index: 256

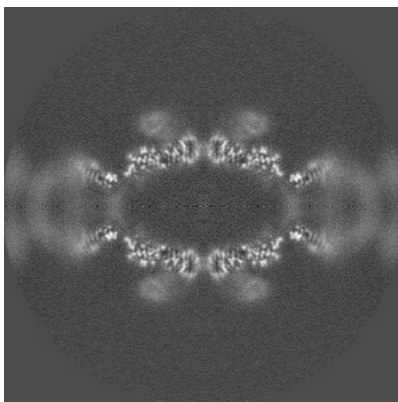


Z Index: 256

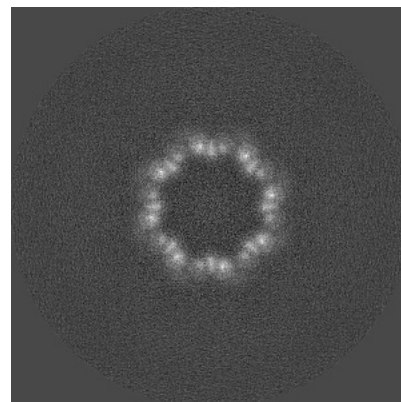
6.2.2 Raw map



X Index: 256



Y Index: 256

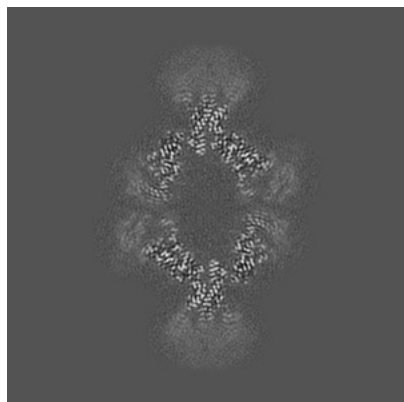


Z Index: 256

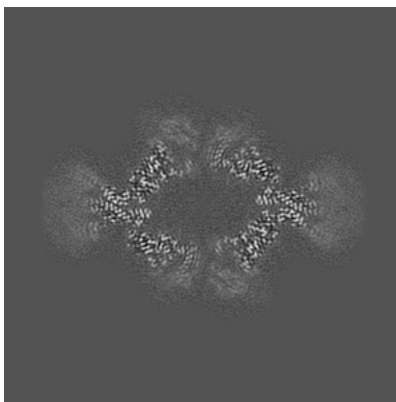
The images above show central slices of the map in three orthogonal directions.

6.3 Largest variance slices [i](#)

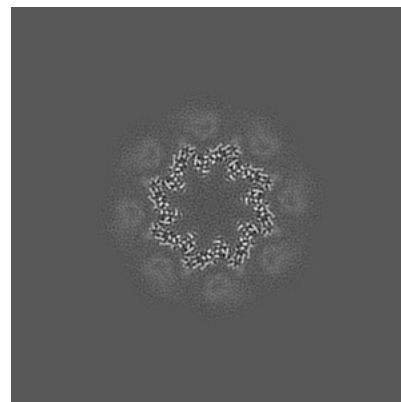
6.3.1 Primary map



X Index: 220

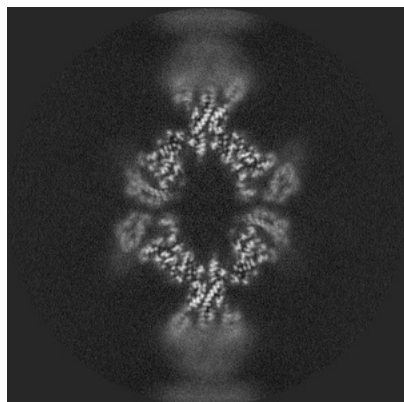


Y Index: 220

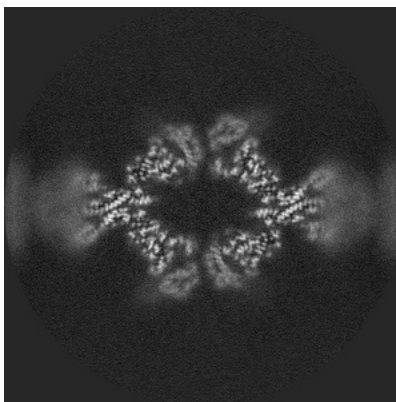


Z Index: 319

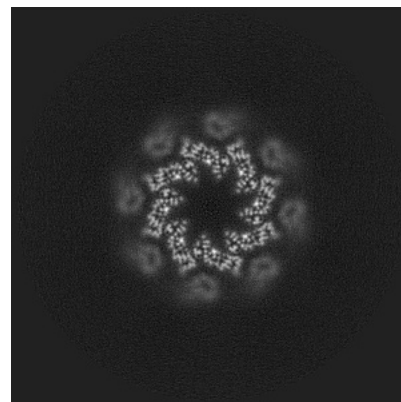
6.3.2 Raw map



X Index: 220



Y Index: 292




Z Index: 190


The images above show the largest variance slices of the map in three orthogonal directions.

6.4 Orthogonal standard-deviation projections (False-color) [i](#)


6.4.1 Primary map



X




Y




Z


6.4.2 Raw map



X



Y




Z

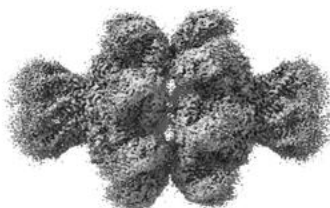
The images above show the map standard deviation projections with false color in three orthogonal directions. Minimum values are shown in green, max in blue, and dark to light orange shades represent small to large values respectively.

6.5 Orthogonal surface views [i](#)


6.5.1 Primary map



X




Y



Z

The images above show the 3D surface view of the map at the recommended contour level 0.009. These images, in conjunction with the slice images, may facilitate assessment of whether an appropriate contour level has been provided.


6.5.2 Raw map



X



Y



Z

These images show the 3D surface of the raw map. The raw map's contour level was selected so that its surface encloses the same volume as the primary map does at its recommended contour level.


6.6 Mask visualisation [i](#)

This section shows the 3D surface view of the primary map at 50% transparency overlaid with the specified mask at 0% transparency


A mask typically either:

- Encompasses the whole structure
- Separates out a domain, a functional unit, a monomer or an area of interest from a larger structure


6.6.1 emd_51910_msk_1.map [i](#)



X



Y

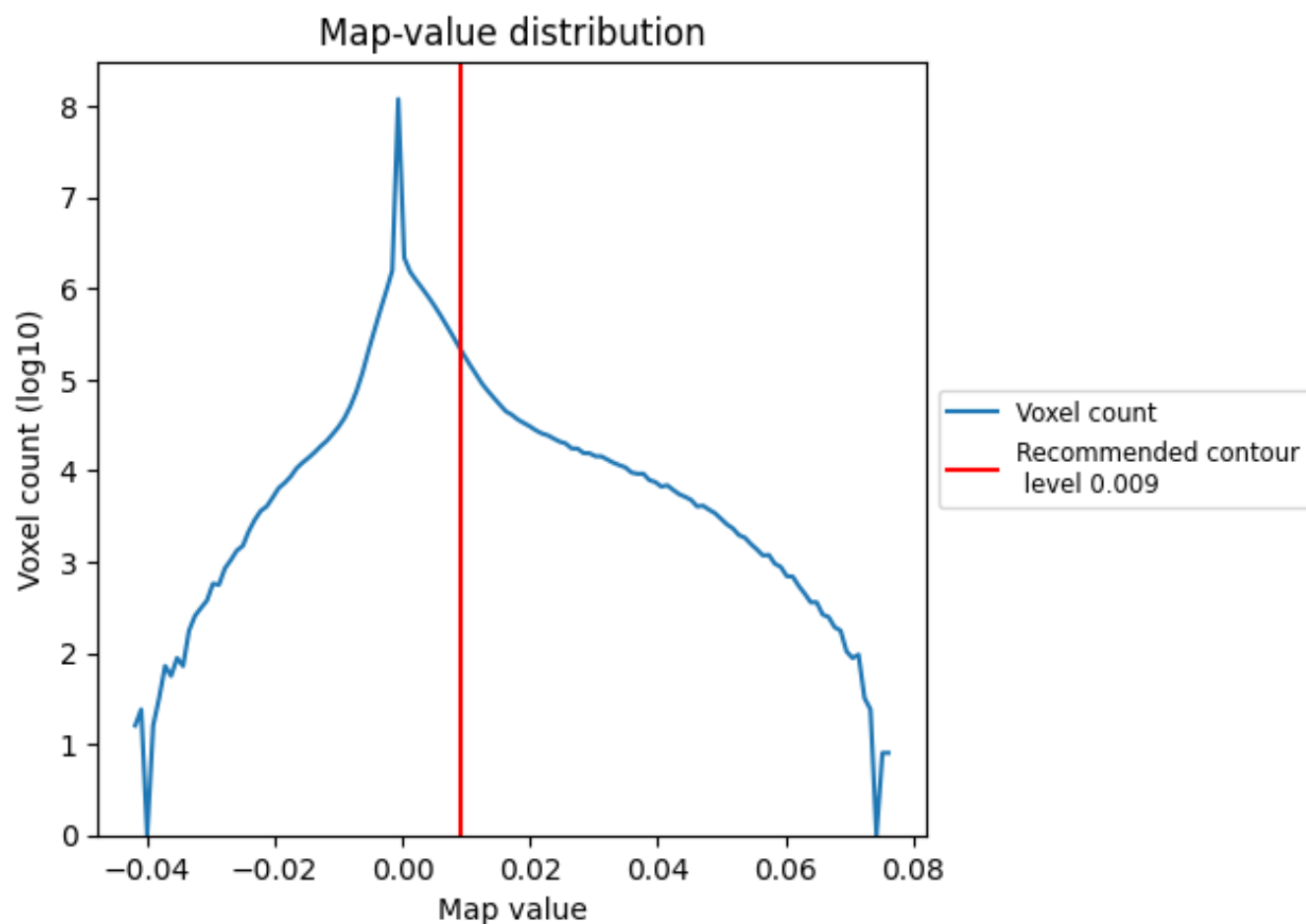


Z

7 Map analysis [i](#)

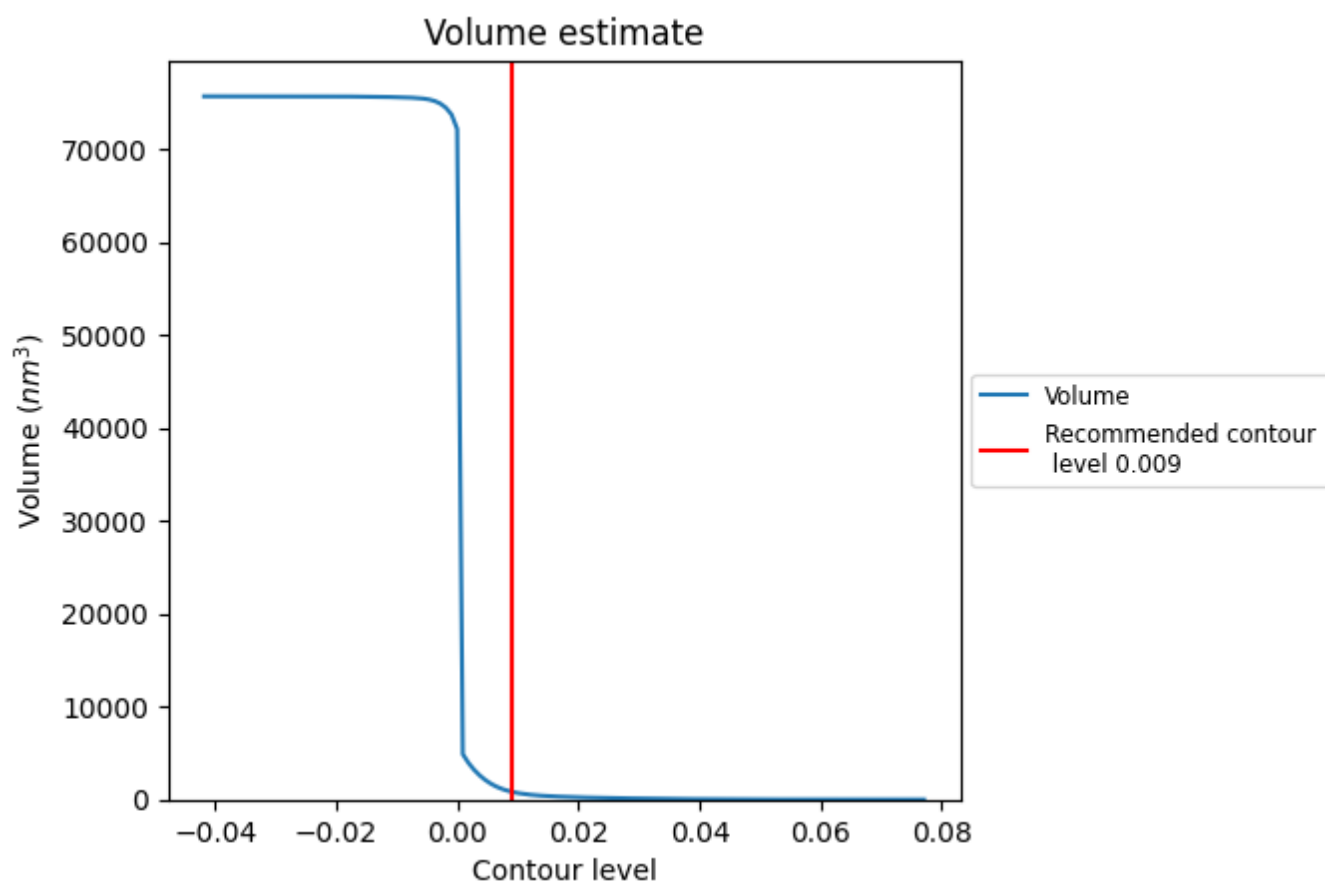
This section contains the results of statistical analysis of the map.

7.1 Map-value distribution [i](#)



The map-value distribution is plotted in 128 intervals along the x-axis. The y-axis is logarithmic. A spike in this graph at zero usually indicates that the volume has been masked.

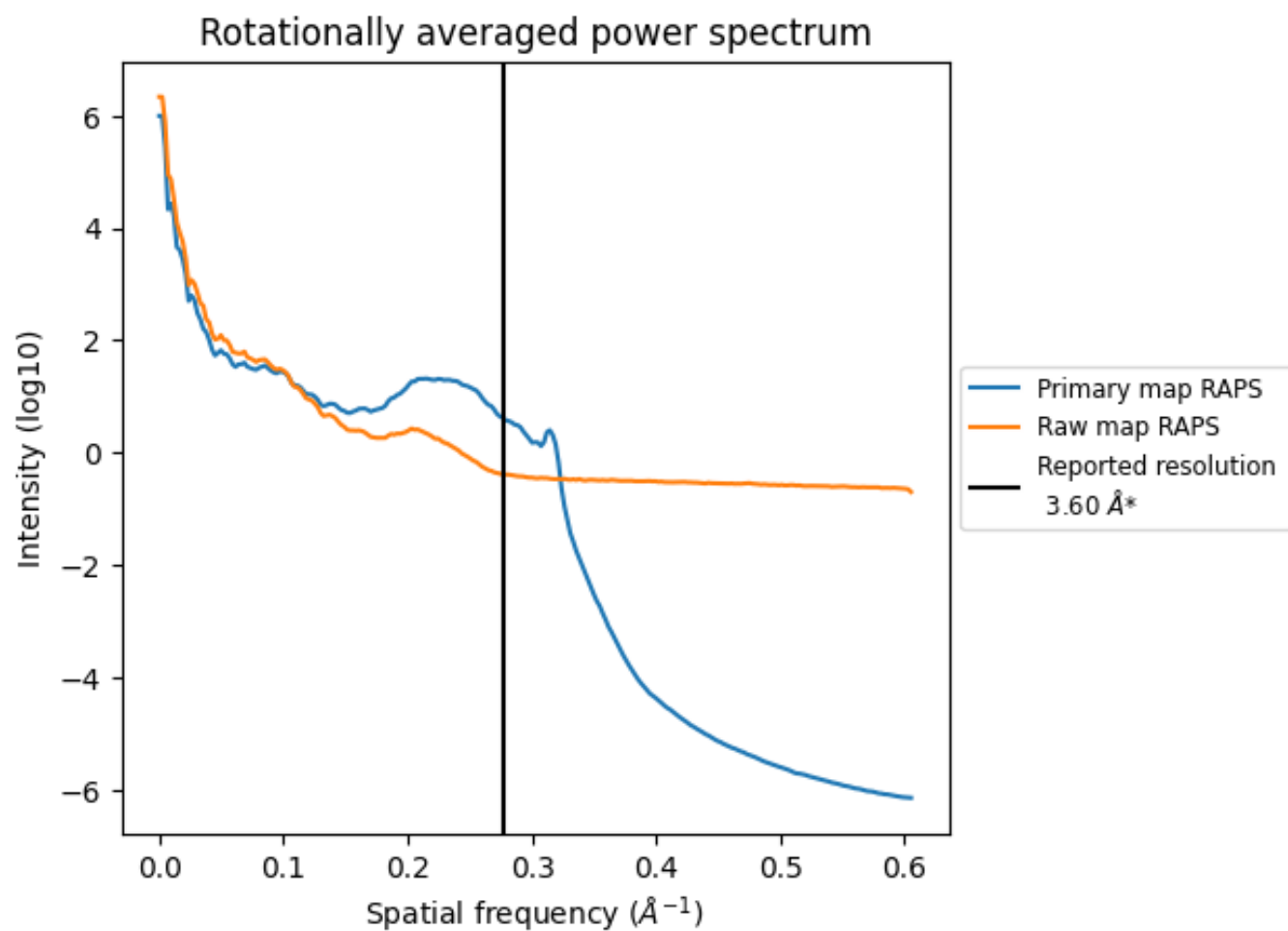
7.2 Volume estimate [i](#)



The volume at the recommended contour level is 833 nm^3 ; this corresponds to an approximate mass of 752 kDa.

The volume estimate graph shows how the enclosed volume varies with the contour level. The recommended contour level is shown as a vertical line and the intersection between the line and the curve gives the volume of the enclosed surface at the given level.

7.3 Rotationally averaged power spectrum ⓘ

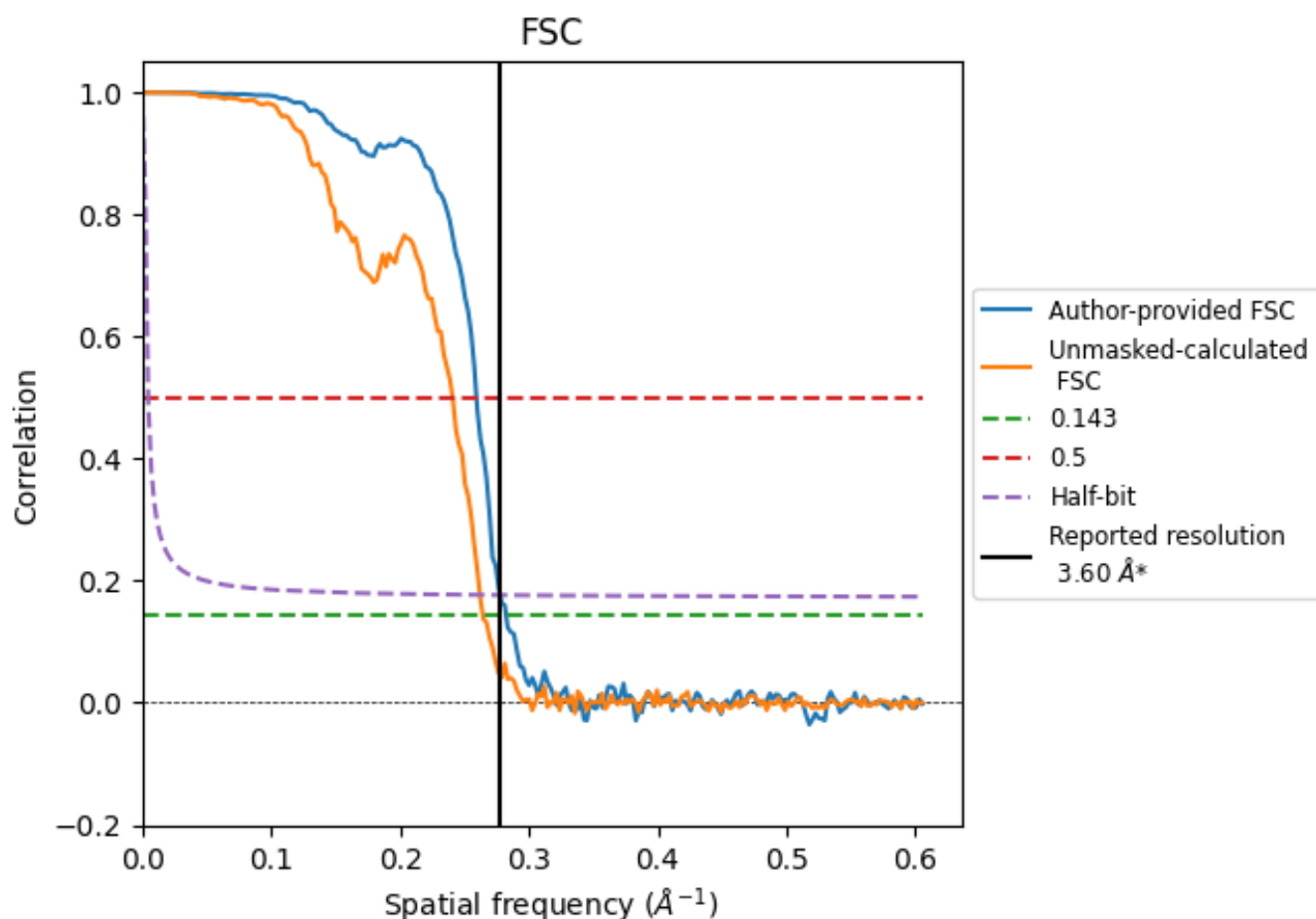


*Reported resolution corresponds to spatial frequency of 0.278 Å⁻¹

8 Fourier-Shell correlation [i](#)

Fourier-Shell Correlation (FSC) is the most commonly used method to estimate the resolution of single-particle and subtomogram-averaged maps. The shape of the curve depends on the imposed symmetry, mask and whether or not the two 3D reconstructions used were processed from a common reference. The reported resolution is shown as a black line. A curve is displayed for the half-bit criterion in addition to lines showing the 0.143 gold standard cut-off and 0.5 cut-off.

8.1 FSC [i](#)



*Reported resolution corresponds to spatial frequency of 0.278 \AA^{-1}

8.2 Resolution estimates [i](#)

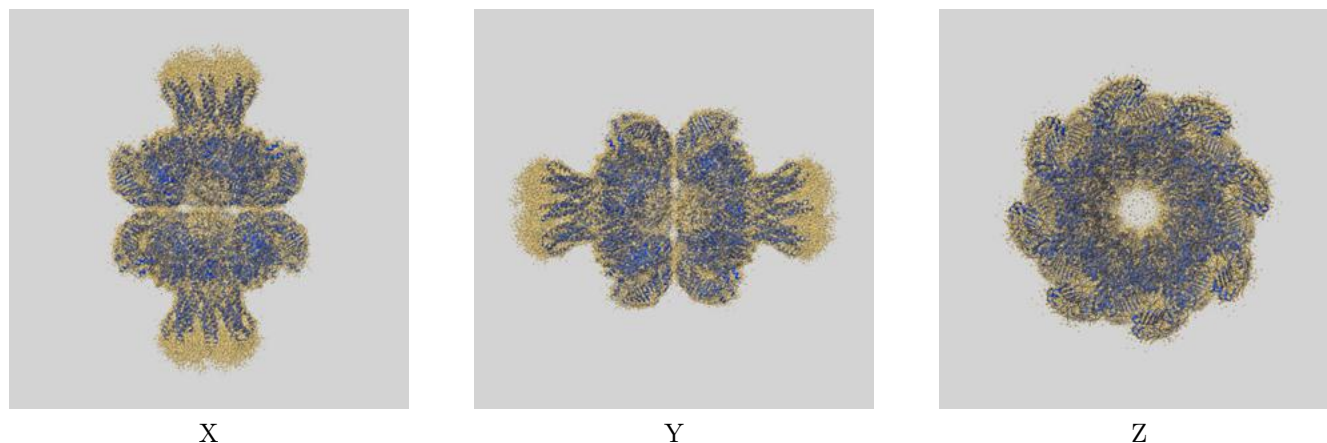
Resolution estimate (Å)	Estimation criterion (FSC cut-off)		
	0.143	0.5	Half-bit
Reported by author	3.60	-	-
Author-provided FSC curve	3.54	3.86	3.60
Unmasked-calculated*	3.78	4.15	3.82

*Resolution estimate based on FSC curve calculated by comparison of deposited half-maps.

9 Map-model fit [i](#)

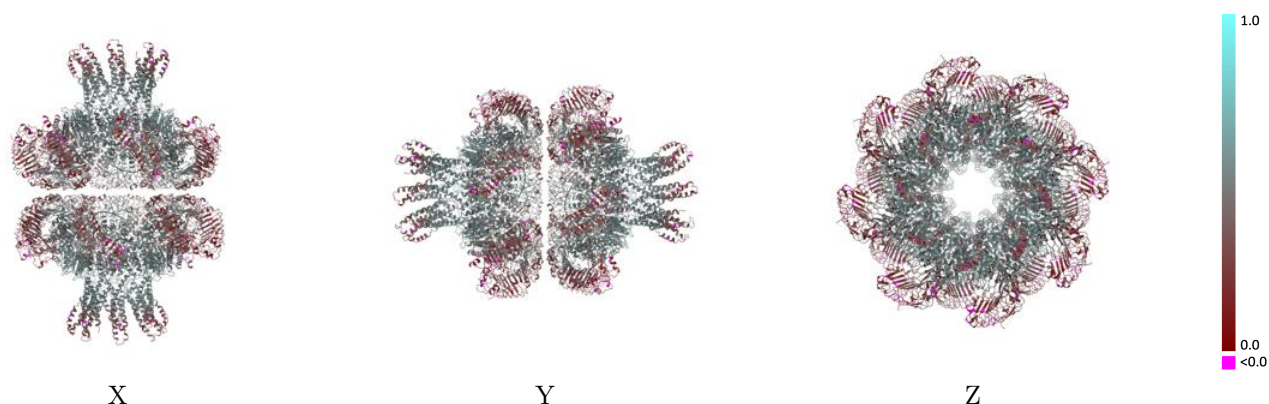
This section contains information regarding the fit between EMDB map EMD-51910 and PDB model 9H73. Per-residue inclusion information can be found in section [3](#) on page [19](#).

9.1 Map-model overlay [i](#)



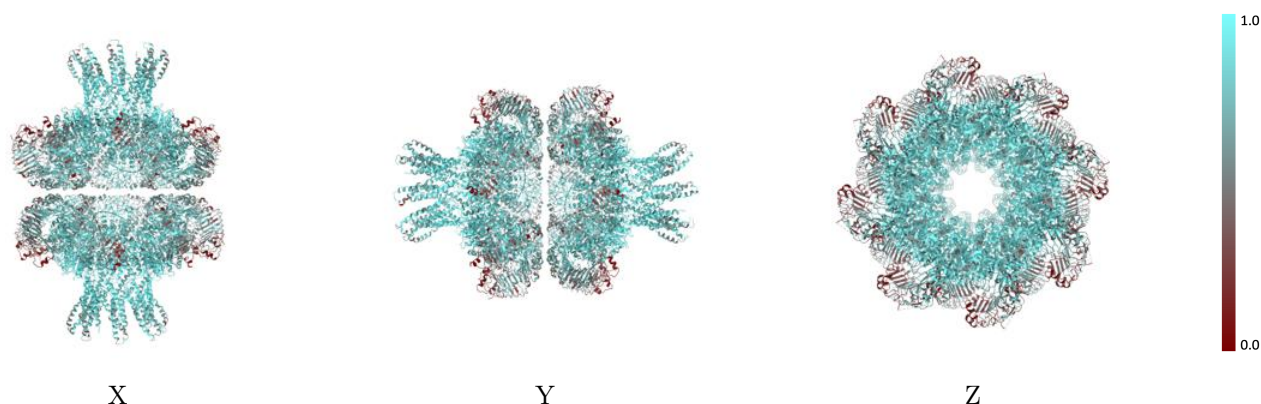
The images above show the 3D surface view of the map at the recommended contour level 0.009 at 50% transparency in yellow overlaid with a ribbon representation of the model coloured in blue. These images allow for the visual assessment of the quality of fit between the atomic model and the map.

9.2 Q-score mapped to coordinate model [i](#)



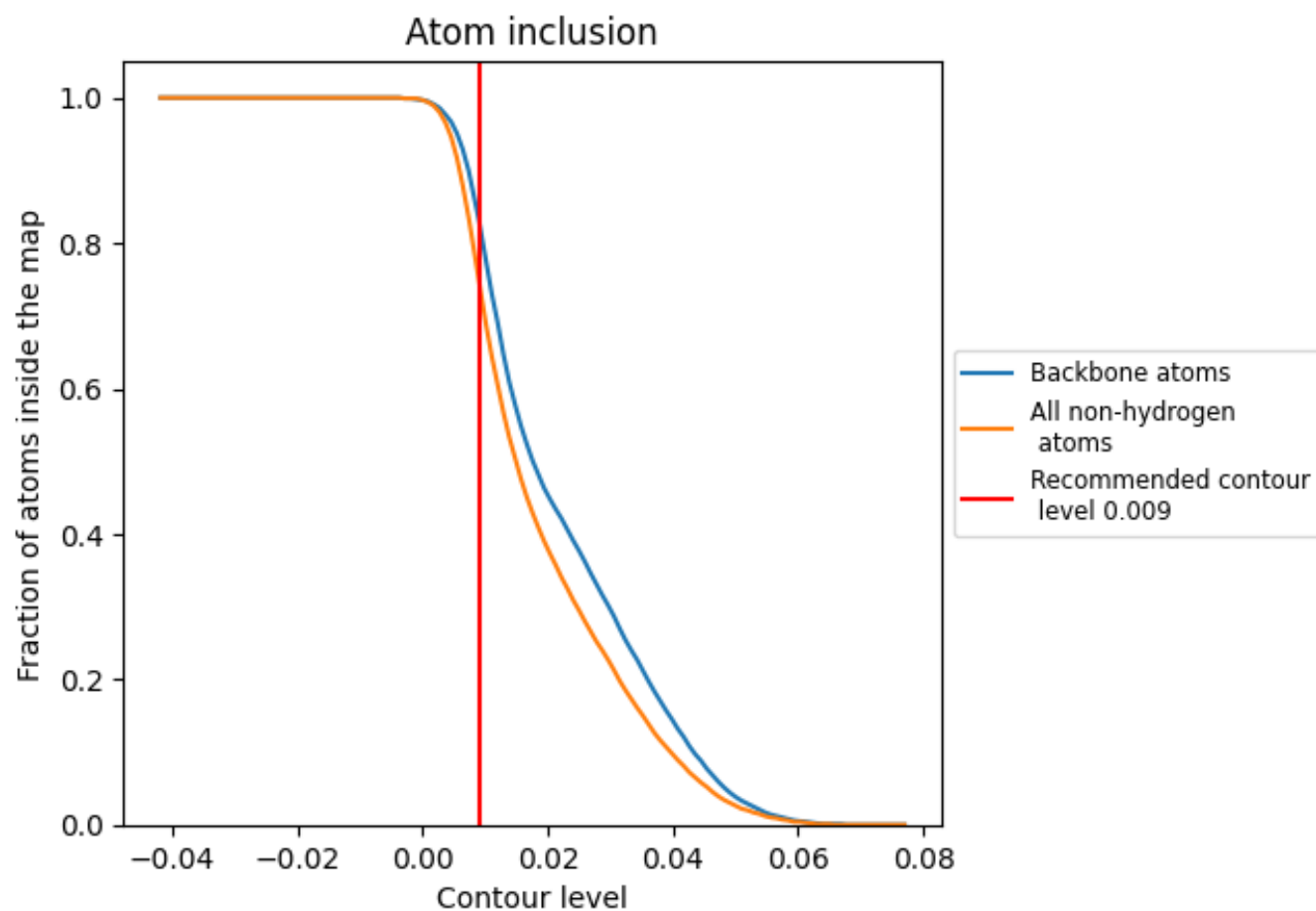
The images above show the model with each residue coloured according to its Q-score. This shows their resolvability in the map with higher Q-score values reflecting better resolvability. Please note: Q-score is calculating the resolvability of atoms, and thus high values are only expected at resolutions at which atoms can be resolved. Low Q-score values may therefore be expected for many entries.

9.3 Atom inclusion mapped to coordinate model [i](#)



The images above show the model with each residue coloured according to its atom inclusion. This shows to what extent they are inside the map at the recommended contour level (0.009).



































9.4 Atom inclusion [i](#)



At the recommended contour level, 83% of all backbone atoms, 75% of all non-hydrogen atoms, are inside the map.

9.5 Map-model fit summary

The table lists the average atom inclusion at the recommended contour level (0.009) and Q-score for the entire model and for each chain.

Chain	Atom inclusion	Q-score
All	 0.7510	 0.4260
A	 0.7520	 0.4240
B	 0.7490	 0.4220
C	 0.7510	 0.4250
D	 0.7470	 0.4230
E	 0.7470	 0.4260
F	 0.7520	 0.4250
G	 0.7550	 0.4250
H	 0.7520	 0.4260
I	 0.7560	 0.4300
J	 0.7520	 0.4260
K	 0.7510	 0.4290
L	 0.7490	 0.4260
M	 0.7520	 0.4280
N	 0.7530	 0.4270
O	 0.7530	 0.4260
P	 0.7490	 0.4260

